

C.G.S. 8-37bb Report

Fair Housing Choice and Racial and Economic Integration




Table of Contents

ABOUT US

Connecticut Housing Finance Authority	4
HOMEOWNERSHIP PROGRAMS	6
Single Family Homebuyer Mortgage Lending	6
Home of Your Own (HOYO) Program	8
Military Homeownership Program	8
Mobile Manufactured Home and Refinance Program	9
Teacher Homeownership Program	9
Borrower Income & Ethnic Distribution: 1 st Mortgage Loans	12
Single Family New Construction & Rehabilitation Loans	13
Down Payment Assistance Program (DAP)	14
Borrower Income & Ethnic Distribution: DAP	15
Homebuyer Education	16
MULTIFAMILY RENTAL HOUSING	18
Low-Income Housing Tax Credit (LIHTC) Program	18
Opportunity Mapping	19
Housing Connections of Connecticut	20
Affirmative Fair Housing	20
Monitoring and Compliance	21
Promotion of fair Housing Choice and Racial and Economic Integration	21
CHFA Housing Portfolio Overview	22
State-Sponsored Housing Portfolio Overview	23
Developments Placed in Service	24
Canton Specialty Housing, Canton	24
Columbus House I, New Britain	24
Mill at Killingly Apartments, Killingly	25
St. Martin's, New Haven	25

Montgomery Mill, Windsor Locks	26
Old Town Hall Homes, Darien	26
Washington Village II – 4%, Norwalk	27
Washington Village II – 9%, Norwalk	27
Willow Creek II, Hartford	28

APPENDIX	29
Glossary	29
Single Family First Mortgage Lending by Town & Census Tract	30
Down Payment Assistance Program Lending by Town & Census Tract	48
Multifamily:	
CHFA Private Portfolio of Persons Entering Residence	62
CHFA Private Portfolio of Persons in Residence	69
CHFA Private Portfolio of Persons on a Wait List	76
CHFA State-Sponsored Portfolio of Persons Entering Residence	83
CHFA State-Sponsored Portfolio of Persons in Residence	90
CHFA State-Sponsored Portfolio of Persons on a Wait List	97

ABOUT US

The Connecticut Housing Finance Authority (CHFA) is a self-funded, quasi-public agency whose mission is to alleviate the shortage of housing for low- and moderate-income families and persons in Connecticut. We achieve our mission by utilizing bonds and other state and federal resources to fund housing programs that strengthen homeownership opportunities. We also provide financing for affordable multifamily rental housing and promote economic development through employer-assisted housing efforts.

Since 1969, CHFA has issued over 145,000 single family mortgages and provided down payment assistance loans to first-time home buyers, enabling them to experience the dream of homeownership. Loan programs customized to meet the needs of veterans, active-duty service members, teachers, and police officers are also offered.

For over 50 years CHFA has aspired to help create and preserve sustainable communities and has financed the development of more than 55,000 affordable rental homes across Connecticut.

Connecticut General Statute Section 8-37bb requires CHFA to report to the Legislature its "Annual report re fair housing choice and racial and economic integration" for activity occurring between October 1 to September 30.

The report outlines lending and investment data on all CHFA programs including demographic information on households and borrowers served for the reporting period of October 1, 2020 through September 30, 2021.

During this reporting period, CHFA staff carried out Year 1 tasks of its 2021-2023 Strategic Plan. Developed in 2020 in consultation with CHFA's Board of Directors, external stakeholders and staff, the plan is a dynamic guide governed by five key policy priorities:

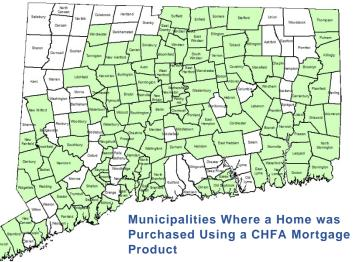
1. Work in partnership with others, identify new and existing funds and services that both enhance and leverage CHFA's ability to finance more affordable housing.

- 2. Use the Qualified Allocation Plan (QAP) and other tools to:
 - a. Expand high-quality housing choices for low- and moderate-income households in both urban and non-urban areas as part of overall neighborhood revitalization efforts and as a means of reducing racial and economic segregation.
 - b. Finance the creation of high quality and environmentally sustainable housing in areas that have ready access to public transportation and to good quality educational and employment opportunities.
- 3. Help low- and moderate-income households build wealth through home ownership.
- 4. Determine cost and merit of taking more risk in financing activities.
- 5. Go beyond business as usual to advance the mission, vision and values of CHFA.

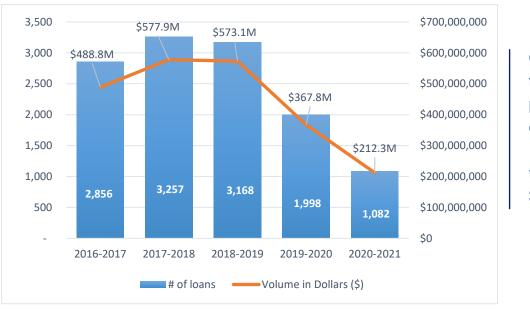
HOMEOWNERSHIP PROGRAMS Single Family Homebuyer Mortgage Lending

CHFA's homebuyer program provides below market interest rate mortgages to firsttime homebuyers or buyers that have not previously owned a home in the last three years.

CHFA makes this possible through the issuance of federal private activity bonds used to support single family purchases. Proceeds from the sales of taxexempt bonds allow CHFA to offer an interest rate that is lower than conventional mortgage products.



During the reporting period, CHFA originated \$212.3 million in home purchase loans¹, helping 1,082² Connecticut residents become first-time homebuyers in 120 of Connecticut's 169 municipalities.



Over the past five reporting periods, CHFA originated 12,361 loans totaling \$2.2 billion.

¹ Captures: Regular, Homeownership, Home-of-Your-Own, Military, Mobile Manufactured Home, and Teacher program loans

² Purchased loans using a CHFA mortgage product between October 1, 2020 and September 30, 2021

42.2% of CHFA's single family homebuyer mortgages during this period were made to minority borrowers, above the percent of minority residents in Connecticut (32.3%)³.

The percent of minority homebuyers utilizing a CHFA mortgage product has increased annually since the 2018-2019 report.



Minority Borrowers Over 5 Reporting Periods

Single Family Homebuyer Profile

- ✓ Average loan amount: \$196,226
- ✓ Average home sale: \$203,693
- ✓ Median annual household income: \$76,499
- ✓ Female head-of-household: 42.4%
- ✓ Condos purchased: 13.8%
- ✓ Average age: 36
- ✓ 30.9% are married / 69.1% are unmarried
- ✓ 46.7% are male / 42.4% are female
- ✓ Purchased in a federally targeted area: 26.1%

³ U.S. Census – 2020 ACS 1-Year Experimental Data. 2019 ACS 1-year survey reports the minority population at 34.4%.

Home-Of-Your-Own Program

The Home-Of-Your Own (HOYO)

Program is designed to assist borrowers with disabilities to purchase their first home. Individuals who have a documented disability and plan to live in the home they purchase may be eligible to apply for a below market interest rate loan through this program.

Two loans were originated under the HOYO Program during this reporting period.

HOYO Homebuyer Profile

- ✓ Average loan amount: \$116,530
- ✓ Average home sale: \$119,000
- Median annual household income: \$42,216
- ✓ Female head-of-household: 50%
- ✓ Average age: 54
- ✓ 100% are unmarried
- ✓ 50% are male / 50% are female

Military Homeownership Program

CHFA's Military Homeownership

Program offers a 0.125% discount on its primary interest rate. Members and veterans of the U.S. Military are encouraged to apply for a home mortgage under this program. Unmarried surviving spouses or civil union partners of eligible veterans who died as a result of service or a serviceconnected disability may also be eligible.

Seven loans were originated under the Military Homeownership Program during this reporting period in six communities across the state.

Military Homebuyer Profile

- ✓ Average loan amount: \$234,274
- ✓ Average home sale: \$236,857
- Median annual household income: \$86,835
- ✓ Female head-of-household: 14.3%
- ✓ Average age: 44
- ✓ 71.4% are married / 28.6% are unmarried
- ✓ 85.7% are male / 14.3% are female

Mobile Manufactured Home and Refinance Program

The **Mobile Manufactured Home Loan Program** offers below market interest rate mortgage loan financing for Connecticut residents interested in purchasing a single or double-wide mobile or manufactured home in any of Connecticut's state-licensed mobile home parks. During this reporting period two loans were originated under this program.

April saw the launch of the **Mobile Manufactured Home Refinance Program**, an exciting new program that offers homeowners currently living in a Connecticut state-licensed mobile home park an opportunity to refinance out of an existing high interest rate loan obligation. Several loan reservations have been secured under this program.

Teacher Homeownership Program

CHFA's additional 0.125% discount off already below-market interest rate loans for Teachers makes for an attractive package for existing teachers to become a homeowner in the community where they work.

Eligibility Requirements:

- ✓ Teach in a Priority & Transitional School District
- ✓ Be employed by the State of Connecticut in a Technical High School that is in one of the following **Priority & Transitional School Districts**⁴:

1
erbury
t Hartford
t Haven
dham

⁴ Determined annually by the State of Connecticut Commissioner of Education

✓ Teach in one of the following eligible Alliance Districts or state-identified Subject Matter Shortage Areas:

	Orching (Matter Obertage Arge A
Alliance Districts ⁵ Ansonia Bloomfield Bridgeport Bristol Danbury Derby East Hartford East Haven East Windsor Groton Hamden Hartford Killingly Manchester Meriden Middletown	 Subject Matter Shortage Area⁴ Bilingual Education, Pre-K thru 12 School Library & Media Specialist⁵, Pre-K thru 1 Mathematics, 4 thru12 Special Education⁶, Pre-K thru 12 School Psychologist, Pre-K thru 12 Science, 4 thru 12 Speech & Language Pathology, Pre-K thru 12 Technology Education⁵, Pre-K thru 12 TESOL, Pre-K thru 12 World Languages, 7 thru 12
Naugatuck New Britain New Haven New London Norwalk Norwich Putnam Stamford Thompson Torrington Vernon Vernon Waterbury West Haven Winchester Windham Windsor Windsor Locks	 Teacher Homebuyer Profile Average loan amount: \$195,973 Average home sale: \$210,700 Median annual household income: \$76,380 Female head-of-household: 63.6% Average age: 41 18.2% are married / 81.8% are unmarried 9.1% are male / 63.6% are female

⁴ Determined annually by the State of Connecticut Commissioner of Education

thru12

⁵ Alliance Districts Only – This program is a unique and targeted investment program in Connecticut's 33 lowest-performing districts (CGS Section 10-262u).

⁶ Special Education shortage area designation comprises Partially Sighted, Deaf/Hard of Hearing, Blind, and Comprehensive Special Education teaching endorsement codes.

In addition, CHFA will increase the rate reduction to 0.25% to help **Recruit and Retain (R&R)** minority Teachers in our communities. There are no asset limitations and the **Teacher Mortgage Program** may be combined with a Down Payment Assistance Program Ioan.

Additional incentives to Recruit & Retain (R&R) minority teachers:

- ✓ Graduated from a public high school in an Educational Reform District
- Graduated from a historically Black college or university or a Hispanicserving institution

During this reporting period, eight loans were originated using the State Identified Subject Matter Shortage Area, two using the Priority or Transitional School Districts/Education Program, and one using the Recruit and Retain Program.

Single Family First Mortgage Loan Borrower Income and Ethnic Distribution

The following tables identify the 1,082 home purchase loans originated by Area Median Income (AMI) band and ethnic breakdown of the borrower.

Income Group	# of loans	% of loans
Less than 25% AMI	1	0.1%
26% to 50% AMI	33	3.0%
51% to 80% AMI	294	27.2%
81% to 100% AMI	285	26.3%
101% to 120% AMI	254	23.5%
Greater than 120% AMI	215	19.9%
Total	1,082	

CHFA supported homeownership among Black and Hispanic borrowers at rates that were **three times greater** than all lenders, according to HMDA data.

Ethnicity	# of loans	% of loans	HMDA 2020 ⁷
American Indian or Alaska Native	1	0.1%	
Asian	21	1.9%	
Black or African American	171	15.8%	4.5%
Hispanic or Latino	253	23.4%	7.1%
White	536	49.5%	68.6%
Multi-Race	11	1.0%	
Choose not to disclose	89	8.2%	
Total	1,082		

⁷ Home Mortgage Disclosure Act (HMDA) 2020 dataset

Single Family New Construction Loans

There were five loans originated for the construction of new homes during this reporting period. The following table identifies the municipality, census tract, the borrowers' ethnicity, and the total loan amount.

Municipality	# of Ioans	Census Tract	Ethnicity	Loan Amount (\$)
Bristol	2	4057	White	\$301,363
Hartford	2	5028	Hispanic or Latino	\$457,459
New London	1	6904	Hispanic or Latino	\$162,011
Total	5			\$920,833

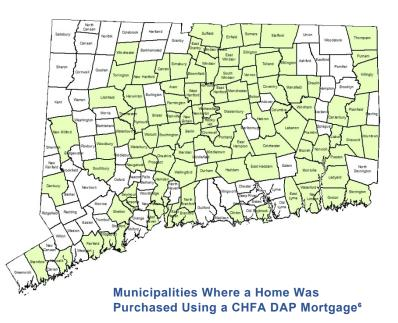
Single Family Rehabilitation Loans

There was one loan originated for a home rehabilitation. The following table identifies the municipality, census tract, the borrowers' ethnicity, and the total loan amount.

Municipality	# of loans	Census Tract	Ethnicity	Loan Amount (\$)
Norwich	1	6961	Black or African American	\$166,122

Down Payment Assistance Program

CHFA's single family **Down Payment Assistance Program** (DAP) is available to borrowers that lack the necessary funds to purchase a home. A major change was made to CHFA's DAP during this reporting period. To provide greater support for first-time homebuyers, CHFA's Board of Directors approved an increase in the maximum amount a homebuyer can borrow and enabled the DAP loan to be applied to closing costs as well as to the down payment of a home.



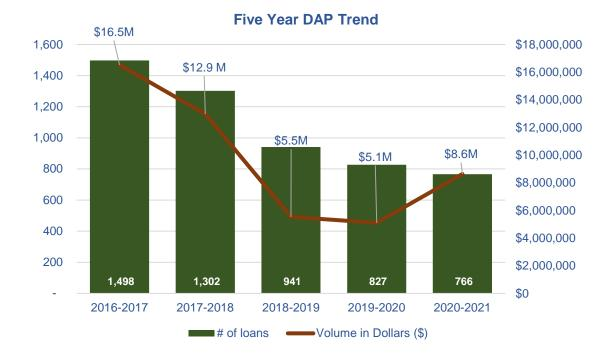
During this reporting period, 766 DAP loans were originated in 102 of Connecticut's 169 municipalities. 44% of these DAP loans were made to minorities.

DAP Borrower Profile

- ✓ Average loan amount: \$11,268
- ✓ Average home sale: \$206,009
- ✓ Median annual household income: \$78,641
- ✓ Female head-of-household: 42.8%
- ✓ Average age: 36
- ✓ 32.6% are married / 67.4% are unmarried
- ✓ 49.1% are male / 42.8% are female

^{*}DAP loans originated between October 1, 2020 and September 30, 2021

The effect of the programmatic change to the DAP loan can be seen in the below chart, where the total number of DAP loans decreased in the current reporting year but the total volume in dollars increased. Asset-limited first-time homebuyers were able to afford homes in an unusually competitive market with help of the increased maximum dollar amount in down payment and closing cost assistance available to eligible borrowers.



Borrower Income and Racial and Ethnic Distribution

The following tables identify the 766 DAP loans originated by Area Median Income (AMI) band, and racial and ethnic breakdown of the borrower.

Income Group	# of loans	% of loans
Less than 25% AMI	0	0.0%
26% to 50% AMI	8	1.0%
51% to 80% AMI	196	25.6%
81% to 100% AMI	218	28.5%
101% to 120% AMI	187	24.4%
Greater than 120% AMI	157	20.5%
Total	766	

Race/Ethnicity	# of loans	% of loans
American Indian or Alaska Native	1	0.1%
Asian	7	0.9%
Black or African American	124	16.2%
Hispanic or Latino	197	25.7%
White	359	46.9%
Multi-Race	8	1.0%
Choose not to disclose	70	9.1%
Total	766	

Homebuyer Education

CHFA knows that buying a home is a big step and provides a variety of educational courses to help individuals make sound and informed financial decisions along the way. CHFA borrowers are required to attend a pre-purchase counseling class that will guide them through the home buying process. This class, along with an on-line homebuyer education and financial fitness class, is offered by CHFA at no cost and with no contingency on purchasing a home.

Pre-purchase classes educate a perspective home buyer on what it takes to become a successful homeowner – from seeking mortgage pre-approval to shopping for a home to making an offer and ultimately the closing process.

Financial fitness classes cover a wide range of topics including how to repair credit, the importance of maintaining a budget, and what it takes to be "mortgage ready".

CHFA's Board of Directors annually authorizes supplemental funds dedicated for pre-purchase counseling. During the 2021 calendar year, \$730,000 was dedicated to this effort. Additionally, CHFA applies for funds from the U.S. Department of Housing and Urban Development (HUD) to support homebuyer counseling. During this reporting period, CHFA was awarded a \$119,792 Comprehensive Housing Counseling Grant to support counseling service efforts.

CHFA was among 18 HFAs across the country to be awarded funds from the NeighborWorks America – Housing Stability Counseling Program. CHFA's award of \$2,313,875.20 will serve to provide "housing counseling services to households facing housing instability such as eviction, default, foreclosure, or loss of income that caused or could cause eviction default, foreclosure, or homelessness." Funds will also be distributed to support the cost of education, outreach, training, technology, and other program related support and operational oversight of the Sub-Grantees (HCA's).

The following seven housing counseling agencies, proposing to serve 2,900 clients through the performance period, expressed interest and applied to be a Sub-Grantee under CHFA:

- ✓ Bridgeport Neighborhood & Trust
- ✓ Mutual Housing of Greater Hartford
- ✓ Mutual Housing Association of South Central
- ✓ New Haven Homeownership Center
- ✓ Neighborhood Housing Services of New Britain
- ✓ Neighborhood Housing Services of Waterbury
- ✓ Urban League of Greater Hartford

Homebuyer Education Services	Households Served
Pre-Purchase Homebuyer Education	1,804
Landlord Education	272
Financial Fitness Education	367
On-Line (eHome) Homebuyer Education	1,192
Pre-Closing Homebuyer Education	22
Foreclosure Prevention/Rental Workshops	12
Total Households Served	3,669

One-on-One Counseling Services	Client Sessions
Pre-Purchase Individual Financial Counseling	718
Foreclosure Prevention Counseling	73
Rental Counseling	5
Total Households Served	796

MULTIFAMILY RENTAL HOUSING

CHFA's multifamily inventory of rental housing is made up of two independent portfolios totaling 594 developments and 35,719 apartments located in 108 communities across the state.

The **CHFA housing portfolio** encompasses 311 developments and 24,757 apartments while the **State-Sponsored housing portfolio** (SSHP) is comprised of 283 developments and 10,962 apartments.

Developments in the CHFA housing portfolio are financed with a combination of CHFA financing, Federal 4% and 9% Low-Income Housing Tax Credits (LIHTCs), State and Federal Historic Tax Credits, State Tax Credit Contributions (HTCCs), and private and/or public funds. Developments in the SSHP were originally funded and built using money appropriated through State statutory programs.

Low-Income Housing Tax Credit Contribution (LIHTC) Program

CHFA administers the LIHTC program, stimulating private investment in affordable housing by awarding tax credits to developers. The developers then sell the tax credits to private investors to obtain equity funding that is used to acquire, rehabilitate, or construct new affordable housing. Developers also leverage private financing and public sources.

The allocation of LIHTCs is established by the Qualified Allocation Plan (QAP). Projects are rated, ranked and awarded points according to guidelines set forth in the QAP. Among the categories ranked are:

- Rental Affordability Developments having units set aside for residents identified as homeless or chronically homeless, those identified with supportive housing units that will serve households at or below 30% of the area median income (AMI), having mixed-income housing units, and housing preserved due to expiring use restrictions.
- Financial Efficiency & Sustainability Having cost-effective square foot costs and Sustainable Design Measures incorporated in supporting documents as required in the Guidelines.

- Local Impact Points are awarded if a development is non-age restricted, located in a Priority Funded or Transit-Oriented Area, is an adaptive re-use of a brownfield, or is located in a qualified census tract.
- ✓ Opportunity Characteristics Points are awarded to developments located in a municipality where less than 10% of existing housing is deed-restricted or located in an Area of Opportunity.

Developments located in an Area of Opportunity will have non-age restricted units of which 50% or more (of total development count) will have two or more bedrooms. Points are given for developments located in a municipality having below average poverty levels (based on the state's average), an average to above average school performance rating, above average "jobsto-population" ratio, and/or access to community /technical colleges.

During this reporting period the following 2021 Tax Credit Awardees were located in a highly rated CHFA-described Area of Opportunity:

- 1. Parkside Village I (Branford) 67 units
- 2. Cedar Pointe (Newington) 72 units
- 3. Lascana Homes of Orange (Orange) 46 units
- Qualifications & Experience Applicants have demonstrated successful past LIHTC developments.
- State-Sponsored Housing Portfolio (SSHP) developments Includes projects in the existing portfolio with a goal of expansion of net new units of non-age restricted housing containing two or more bedrooms.

CHFA holds public hearings to gather views and comments with respect to its LIHTC Program, its QAP, and its current priorities and policy goals. Subsequently, the QAP can be modified to ensure that scoring and competitive ranking of LIHTC developments meet Connecticut's affordable housing needs and priorities.

Opportunity Mapping

In 2021, CHFA incorporated a new Opportunity Map as an important points item in the 2022 and 2023 Qualified Action Plan. The new map is intended to expand housing options in higher resourced communities. Opportunity mapping is an analytical tool that deepens our understanding of "opportunity" dynamics within different communities. With a data-driven understanding of the geography of opportunity, CHFA can better determine which communities have access to more resources and how to remedy opportunity inequality. Mapping this geography informs an overall multifamily investment strategy that aims to promote greater housing choice by helping people in historically disenfranchised groups connect to areas that are economically thriving relative to other areas within the state. Often the designation of a community as "lower opportunity," or opportunity-isolated, reflects the history of discriminatory policies and disinvestment in those communities.

Housing Connections of Connecticut

The Housing Connections of Connecticut Program, a.k.a. the "Rural & Suburban Affordable Housing Technical Assistance Program," is jointly supported by the Local Initiatives Support Corporation (LISC) and assists local developers by providing an array of technical assistance that begins with moving a developer through the early planning stages to project development and finally occupancy. The essence of Housing Connections is to assist in developing opportunities in smaller communities that aspire to provide more affordable and quality housing options for low- and moderate-income residents.

For the past 15 years, CHFA has provided \$3.825 million to offer program and technical support to over 105 organizations, resulting in 642 new housing units and over \$130 million dollars of development investment in new affordable housing throughout Connecticut.

Affirmative Fair Housing

CHFA's efforts to affirmatively further fair housing practices include partnering with other organizations to increase awareness of fair housing regulations through sponsored training opportunities in addition to other outreach efforts.

Applicants seeking CHFA investment or multifamily financing are required to complete a Fair Housing Marketing Plan that provides a detailed marketing and outreach strategy to attract renters of all majority and minority groups. Directives include identifying the market area, the group least likely to apply for housing, the marketing approach to be used, and the expected outcome of this marketing.

Affirmative Fair Marketing guidelines are also included in the Fair Housing Policy Statement of the Consolidated Application for Housing Development, administered between CHFA and the Department of Housing (DOH). The document requires that applicants complete a Fair Housing Impacts form that collects such information as:

- Provide a brief explanation as to how the proposed project will address fair housing.
- ✓ Will the project provide a household type and income ranges that are currently under-represented?
- ✓ Detail any special features of the fair housing marketing plan.

Once approved for financing, owners and property managers of CHFA-financed properties are required to adhere to these fair housing marketing practices as required under the general operations of the properties.

Monitoring and Compliance

Staff of CHFA's asset management division monitors its multifamily portfolios and are available to provide guidance to property owners on ways to effectively meet their responsibility of ensuring that compliance with regulatory agreements and Fair Marketing laws and policies are upheld. Property owners are advised to review their property's waiting list to certify that the selection process remains fair and open.

Promotion of Fair Housing Choice and Racial and Economic Choice

In accordance with C.G.S. 8-37bb, CHFA is required to document the effort of the agency in promoting fair housing choice and racial and economic integration. This data includes collecting the racial composition of persons moving in to a CHFA multifamily development, those occupants currently residing in a development, and those on the waiting list of a housing development supervised by the agency.

A complete list can be found in the appendix.

CHFA Housing Portfolio Overview

Developments: 311

Total Apartments: 24,757

Income as a Percent of AMI	<25%	26%- 50%	51%- 80%	81%- 100%	>100%
Entering Residency	49.1%	33.4%	12.6%	3.1%	1.8%
In Residency	61.0%	28.5%	8.0%	1.6%	0.8%

	Entering Residency	In Residency	Wait List
Asian	1.6%	1.4%	1.4%
African American	18.1%	22.6%	22.2%
Hispanic/Latino	19.7%	23.9%	24.4%
Other	3.5%	2.8%	1.6%
Unknown	19.3%	12.5%	19.1%
White/Non-Minority	37.8%	36.8%	31.3%

State-Sponsored Housing Portfolio Overview

Developments: 283 Total Apartments: 10,962

Income as a Percent of AMI	<25%	26%- 50%	51%- 80%	81%- 100%	>100%
Entering Residency	69.0%	27.6%	3.3%	0.0%	0.2%
In Residency	71.7%	24.9%	3.1%	0.2%	0.1%

	Entering Residency	In Residency	Wait List
Asian	1.4%	1.4%	1.4%
African American	14.7%	13.9%	16.8%
Hispanic/Latino	11.9%	13.5%	17.8%
Other	1.1%	0.9%	0.7%
Unknown	6.3%	1.4%	18.2%
White/Non-Minority	64.6%	69.0%	45.0%

Rent Structure	# of Units
100% at or below 60% AMI	40
Funding Sources	
4% Federal LIHTC Net	\$3,086,753
Proceeds	
Deferred Developer Fee	\$355,082
Energy Rebates	\$95,000
CHFA TEB Funds	\$2,519,000
DOH Housing Trust Fund	\$6,086,896

Canton Specialty Housing, Canton 40 units of Family Housing



Rent Structure	# of Units
20% at or below 25% AMI -	16
33% at or below 50% AMI	26
27% at or below 60% AMI	22
20% at Market Rate	16

Funding Sources

9% Federal LIHTC Net	\$16,096,000
Proceeds	
Deferred Developer Fee	\$203,810
Energy Rebates	\$267,900
DOH Affordable Housing	\$6,000,000
Program (FLEX)	
Private Bank Loan	\$1,050,000
DECD Urban Act	\$5,000,000

Columbus House I, New Britain 80 units of Family Housing



Rent Structure	# of Units
37% at or below 25% AMI	12
41% at or below 50% AMI	13
22% at Market Rate	7

Funding Sources

Rent Structure

Energy Rebate	\$85,000
Blend of Federal Funds	\$4,918,601
9% Federal LIHTC New	\$5,437,500
Proceeds	
State HTCC New Proceeds	\$500,000
Deferred Developer Fee	\$220,793
DECD Brownfield Remediation	\$2,617,204
Funds	
FHLBB AHP	\$500,000
CHFA ITA Funds	\$600,000
Private Bank Loan	\$1,000,000

Mill at Killingly Apartments, Killingly 32 units of Family/Supportive Housing



St. Martin's, New Haven 63 units of Family Housing



21% at or below 50% AMI	13
79% at or below 60% AMI	50
Funding Sources	
4% Federal LIHTC Net	\$5,093,004
Proceeds	
Deferred Developer Fee	\$790,559
Income from Operations	\$359,300
Tax-Exempt Bonds - HANH	\$9,516,000
Developer Loan	\$687,463

of Units

Rent Structure	# of Units
11% at or below 25% AMI	17
20% at or below 50% AMI	32
10% at or below 60% AM	16
11% at or below 80% AMI	17
48% at Market Rate	78

Funding Sources

DOH Affordable Housing	\$6,000,000
Program	
OPM	\$4,000,000
9% Federal LIHTC New	\$17,057,339
Proceeds	
Federal Historic Credit Net	\$10,607,758
Proceeds	
State Historic Credit Net	\$12,367,408
Proceeds	
Deferred Developer Fee	\$1,548,347
DECD Brownfield Loan	\$4,000,000
Private Bank Loan	\$7,842,552

Montgomery Mill, Windsor Locks 160 units of Family Housing



Old Town Hall Homes, Darien 55 units of Elderly Housing



Rent Structure	# of Units
20% at or below 25% AMI	11
31% at or below 50% AMI	17
49% at or below 60% AMI	27

Funding Sources

CT DECD	\$1,550,000
Reserves	\$400,000
4% Federal LIHTC New	\$7,229,398
Proceeds	
Developer/Investor Cash Equity	\$1,114,716
Deferred Developer Fee	\$462,271
Energy Rebates	\$15,500
DOH Affordable Housing Program	\$6,000,000
(FLEX)	
Private Bank Loan	\$3,200,000
DHA Development Fee	\$425,000
Town of Darien	\$360,000

Rent Structure	# of Units
26% at or below 25% AMI	11
24% at or below 50% AMI	10
26% at or below 60% AMI	11
24% at Market Rate	10

Funding Sources

State Loan	\$3,186,926
4% Federal LIHTC Net	\$7,543,998
Proceeds	
Developer/Investor Cash	\$1,000
Equity	
Deferred Developer Fee	\$441,406
Accrued Interest	\$125,704
CHFA TEB Funds	\$3,725,000
NRA Soft Loan	\$1,000,000
CNI via NHA	\$6,697,056
NHA Insurance Proceeds	\$983,275
DECD Brownfield via NHA	\$1,569,303

Washington Village II (4%), Norwalk 42 Units of Family Housing



Rent Structure	# of Units
26% at or below 25% AMI	11
23% at or below 50% AMI	10
28% at or below 60% AMI	12
23% at Market Rate	10

Funding Sources

9% Federal LIHTC Net	\$17,936,411
Proceeds	
Developer/Invertor Cash	\$1,000
Equity	
Deferred Developer Fee	\$762,621
CHFA First Mortgage	\$3,700,000
DOH Affordable Housing Program	\$2,813,074
(FLEX)	
DECD Brownfield	\$1,130,697
Accrued Interest	\$56,525

Washington Village II (9%), Norwalk 42 Units of Family Housing



Rent Structure	# of Units
26% at or below 25% AMI	11
42% at or below 50% AMI	18
21% at or below 60% AMI	9
11% at Market Rate	5

Funding Sources

Energy Rebate	\$160,429
9% Federal LIHTC Net	\$10,320,378
Proceeds	
Developer / Investor Cash	\$1,078,000
Equity	
Deferred Developer Fee	\$43,402
CHFA ITA Funds	\$726,000
DOH Affordable Housing	\$6,000,000
Program (FLEX)	
Private Bank Loan	\$780,000

Willow Creek II, Hartford 43 Units of Family Housing



APPENDIX

Glossary

AHP	Affordable Housing Program
AMI	Area Median Income
CDBG	Community Development Block Program
CHAMP	Connecticut Housing Assistance for Multifamily Properties
CHFA	Connecticut Housing Finance Authority
CNI	Choice Neighborhood Initiative
CRDA	Capital Region Development Authority
DAP	Down Payment Assistance Program
DECD	Department of Economic and Community Development
DOH	Department of Housing
FAF	Financial Adjustment Factor
FHLBB	Federal Home Loan Bank Boston
FLEX	'Flexible Program' a.k.a. the 'Affordable Housing Program'
HANH	Housing Authority City of New Haven
HDF	Housing Development Fund
HOME	Home Investment Partnership Program
HOYO	Home of Your Own
HTCC	Housing Tax Credit Contribution
HUD	U.S. Department of Housing and Urban Development
ITA	Investment Trust Account
LIHTC	Low-Income Housing Tax Credit
MTW	Move to Work
NHA	Norwalk Housing Authority
NRA	Norwalk Redevelopment Agency
NOI	Net Operating Income
QAP	Qualified Allocation Plan
R&R	Recruit & Retain
SSHP	State-Sponsored Housing Portfolio
TEB	Tax-Exempt Bond

Town	Census Tract		# of Loans	Loan	Amount (\$)
Andover	5281.00		1	\$	181,649
		Sub Total	1	\$	181,649
Ansonia	1251.00		2	\$	407,438
	1252.00		3	\$	680,142
	1253.00		1	\$	157,102
	1254.00		1	\$	196,377
		Sub Total	7	\$	1,441,059
Avon	4622.01		1	\$	176,739
		Sub Total	1	\$	176,739
Beacon Falls	3411.00		1	\$	212,000
		Sub Total	1	\$	212,000
Berlin	4001.00		1	\$	268,447
	4002.00		1	\$	187,150
	4003.00		4	\$	947,340
		Sub Total	6	\$	1,402,937
Bethel	2002.00		1	\$	142,025
		Sub Total	1	\$	142,02
Bloomfield	4711.00		5	\$	941,036
	4712.00		2	\$	256,12
	4714.00		4	\$	818,429
		Sub Total	11	\$	2,015,590
Bolton	5291.00		4	\$	840,021
		Sub Total	4	\$	840,02
Bozrah	7131.00		1	\$	205,214
		Sub Total	1	\$	205,214
Branford	1842.00		1	\$	162,01 ⁻
	1847.00		1	\$	119,920
		Sub Total	2	\$	281,93 ⁻
Bridgeport	701.00		2	\$	606,24
	702.00		1	\$	287,120
	721.00		4	\$	814,884

Single Family First Mortgage Lending by Town & Census Tract

Town	Census Tract		# of Loans	Loan	Amount (\$)
	722.00		1	\$	249,600
	723.00		2	\$	578,871
	726.00		3	\$	1,007,250
	727.00		1	\$	118,400
	728.00		1	\$	161,500
	731.00		1	\$	310,400
	733.00		1	\$	240,562
	734.00		3	\$	573,000
	736.00		1	\$	111,200
	737.00		2	\$	498,208
	739.00		1	\$	343,660
	744.00		1	\$	184,300
	2572.00		1	\$	382,936
		Sub Total	26	\$	6,468,136
Bristol	4051.00		2	\$	412,882
	4052.00		3	\$	692,131
	4053.00		7	\$	1,475,115
	4054.01		7	\$	1,395,988
	4054.02		1	\$	144,870
	4055.00		4	\$	602,644
	4056.00		9	\$	1,841,739
	4057.00		3	\$	517,378
	4058.00		4	\$	809,288
	4059.00		3	\$	497,717
	4060.01		1	\$	214,051
	4060.02		3	\$	606,689
		Sub Total	47	\$	9,210,492
Brookfield	2051.00		1	\$	308,750
	2052.00		1	\$	358,900
	2053.00		1	\$	132,000
		Sub Total	3	\$	799,650
Brooklyn	9051.00		1	\$	272,570
		Sub Total	1	\$	272,570

Town	Census Tract		# of Loans	Loan	Amount (\$)
Burlington	4101.01		1	\$	145,500
		Sub Total	1	\$	145,500
Canterbury	9061.00		1	\$	255,290
		Sub Total	1	\$	255,290
Canton	4641.02		2	\$	280,634
		Sub Total	2	\$	280,634
Chaplin	8150.00		1	\$	155,138
		Sub Total	1	\$	155,138
Cheshire	3431.02		1	\$	228,779
	3432.00		2	\$	359,196
	3434.00		1	\$	301,375
		Sub Total	4	\$	889,350
Clinton	6102.00		3	\$	682,937
		Sub Total	3	\$	682,937
Colchester	7141.03		1	\$	280,377
		Sub Total	1	\$	280,377
Coventry	8501.00		5	\$	938,586
	8502.00		9	\$	1,477,646
		Sub Total	14	\$	2,416,232
Cromwell	5701.00		5	\$	831,173
	5702.00		1	\$	228,937
	5703.00		1	\$	203,700
		Sub Total	7	\$	1,263,810
Danbury	2015.00		1	\$	252,200
	2101.00		1	\$	169,375
	2103.00		2	\$	390,850
	2104.00		1	\$	182,450
	2106.00		1	\$	131,100
	2108.00		1	\$	164,900
	2109.00		2	\$	489,753
	2110.00		1	\$	402,573
	2112.00		3	\$	858,942
	2114.00		1	\$	205,000
		Sub Total	14	\$	3,247,143

Town	Census Tract		# of Loans	Loan	Amount (\$)
Derby	1201.00		1	\$	289,264
	1202.00		1	\$	186,558
		Sub Total	2	\$	475,822
Durham	5851.00		1	\$	186,558
		Sub Total	1	\$	186,558
East Granby	4701.00		1	\$	296,820
		Sub Total	1	\$	296,820
East Haddam	5951.01		1	\$	225,834
	5951.02		1	\$	271,982
		Sub Total	2	\$	497,816
East Hampton	5501.00		3	\$	771,257
	5502.01		1	\$	256,410
	5502.02		2	\$	501,744
		Sub Total	6	\$	1,529,411
East Hartford	5011.00		1	\$	162,993
	5103.00		2	\$	308,659
	5104.00		5	\$	829,692
	5105.00		1	\$	106,603
	5106.00		2	\$	416,130
	5107.00		11	\$	1,788,912
	5108.00		3	\$	618,030
	5109.00		3	\$	619,471
	5110.00		6	\$	1,178,667
	5111.00		4	\$	785,508
	5112.00		4	\$	741,323
	5113.00		2	\$	392,754
		Sub Total	44	\$	7,948,742
East Haven	1801.00		2	\$	305,650
	1803.00		1	\$	185,000
	1804.00		3	\$	651,791
	1805.00		3	\$	563,581
	1806.01		2	\$	487,997
	1806.02		1	\$	162,011
		Sub Total	12	\$	2,356,030

Town	Census Tract		# of Loans	Loan	Amount (\$)
East Lyme	7161.01		3	\$	736,951
		Sub Total	3	\$	736,951
Easton	1052.00		1	\$	288,000
		Sub Total	1	\$	288,000
East Windsor	4841.00		1	\$	237,500
	4842.00		3	\$	649,336
		Sub Total	4	\$	886,836
Ellington	5351.00		4	\$	734,117
	5352.00		2	\$	437,330
		Sub Total	6	\$	1,171,447
Enfield	4083.00		1	\$	254,308
	4804.00		1	\$	216,015
	4806.00		1	\$	226,816
	4808.00		3	\$	660,212
	4809.00		2	\$	429,118
	4810.00		1	\$	220,924
	4811.00		3	\$	628,406
	4812.00		2	\$	455,753
	4813.00		2	\$	438,440
		Sub Total	16	\$	3,529,992
Essex	6301.00		1	\$	230,743
		Sub Total	1	\$	230,743
Fairfield	611.00		1	\$	392,755
	613.00		1	\$	427,121
		Sub Total	2	\$	819,876
Farmington	4602.02		2	\$	402,156
	4603.02		2	\$	444,596
		Sub Total	4	\$	846,752
Franklin	7121.00		1	\$	169,750
		Sub Total	1	\$	169,750
Glastonbury	5203.01		1	\$	190,486
	5203.02		1	\$	242,403
		Sub Total	2	\$	432,889

Town	Census Tract		# of Loans	Loan	Amount (\$)
Greenwich	109.00		1	\$	268,000
		Sub Total	1	\$	268,000
Griswold	7092.00		4	\$	775,443
		Sub Total	4	\$	775,443
Groton	7024.00		1	\$	110,000
	7024.01		1	\$	190,000
	7025.00		1	\$	206,196
	7026.00		1	\$	226,980
	7027.00		1	\$	180,000
	7028.00		3	\$	680,348
	8702.00		2	\$	223,869
		Sub Total	10	\$	1,817,393
Haddam	5901.00		2	\$	470,912
		Sub Total	2	\$	470,912
Hamden	1651.00		2	\$	394,000
	1653.00		1	\$	220,190
	1654.00		2	\$	454,310
	1655.00		3	\$	597,969
	1656.00		3	\$	717,759
	1657.00		3	\$	638,225
	1658.02		1	\$	196,000
	1660.02		3	\$	705,616
		Sub Total	18	\$	3,924,069
Hartford	5001.00		2	\$	493,889
	5003.00		1	\$	85,500
	5005.00		1	\$	179,935
	5009.00		2	\$	238,588
	5012.00		3	\$	194,711
	5015.00		8	\$	1,283,998
	5017.00		1	\$	183,150
	5018.00		3	\$	285,416
	5023.00		5	\$	987,251
	5024.00		4	\$	896,460

Town	Census Tract		# of Loans	Loai	n Amount (\$)
Hartford	5026.00		2	\$	569,494
	5027.00		1	\$	209,000
	5028.00		4	\$	797,532
	5031.00		1	\$	81,900
	5035.00		1	\$	294,566
	5039.00		2	\$	357,409
	5040.00		2	\$	317,634
	5045.00		2	\$	392,754
	5048.00		4	\$	634,681
	5049.00		3	\$	340,969
	5244.00		5	\$	546,577
	5246.00		2	\$	486,720
	5247.00		1	\$	181,649
		Sub Total	60	\$	10,039,783
Harwinton	2983.00		1	\$	155,000
	2984.00		1	\$	191,468
		Sub Total	2	\$	346,468
Hebron	5261.02		2	\$	487,015
		Sub Total	2	\$	487,015
Killingly	9041.00		3	\$	562,179
	9045.00		1	\$	191,468
		Sub Total	4	\$	753,647
Lebanon	8701.00		3	\$	674,260
		Sub Total	3	\$	674,260
Ledyard	7011.00		3	\$	720,039
	7012.00		7	\$	1,688,891
		Sub Total	10	\$	2,408,930
Lisbon	7101.00		4	\$	738,085
		Sub Total	4	\$	738,085
Litchfield	3004.00		3	\$	565,905
	3005.00		1	\$	261,250
		Sub Total	4	\$	827,155

Town	Census Tract		# of Loans	Loan	Amount (\$)
Manchester	5141.01		1	\$	229,761
	5141.02		2	\$	337,100
	5142.00		6	\$	1,155,582
	5143.00		5	\$	1,017,920
	5144.00		4	\$	742,643
	5145.00		3	\$	609,269
	5146.00		2	\$	382,320
	5147.00		1	\$	218,960
	5148.00		1	\$	128,430
	5149.00		1	\$	240,562
	5152.00		1	\$	165,000
		Sub Total	27	\$	5,227,547
Mansfield	8811.00		1	\$	242,500
	8813.00		1	\$	89,250
		Sub Total	2	\$	331,750
Meriden	1703.00		2	\$	400,609
	1704.00		2	\$	390,971
	1705.00		3	\$	612,747
	1706.00		4	\$	604,692
	1707.00		3	\$	550,838
	1708.00		3	\$	578,449
	1709.00		1	\$	210,123
	1711.00		3	\$	546,467
	1712.00		5	\$	923,610
	1713.00		8	\$	1,511,197
	1714.00		3	\$	555,153
	1715.00		1	\$	171,830
	1716.00		3	\$	580,454
	1717.00		6	\$	1,256,315
		Sub Total	47	\$	8,893,455
Middletown	5412.00		1	\$	189,829
	5413.00		5	\$	645,526
	5414.01		1	\$	232,800
	5414.02		1	\$	212,750

Town	Census Tract		# of Loans	Loar	Amount (\$)
Middletown	5420.00		2	\$	377,886
	5421.00		1	\$	187,540
	5422.00		1	\$	164,900
	6802.00		1	\$	223,870
		Sub Total	13	\$	2,235,101
Milford	1506.00		1	\$	160,000
	1510.00		1	\$	186,813
	1511.00		1	\$	100,000
		Sub Total	3	\$	446,813
Montville	6952.01		4	\$	797,895
	6952.02		7	\$	1,512,255
	8705.01		1	\$	146,000
	8705.02		2	\$	366,127
		Sub Total	14	\$	2,822,277
Naugatuck	3451.00		4	\$	966,176
	3452.01		2	\$	363,788
	3452.02		4	\$	750,121
	3453.00		2	\$	385,884
	3454.00		4	\$	883,455
	3472.00		1	\$	151,701
		Sub Total	17	\$	3,501,125
New Britain	4153.00		1	\$	250,330
	4154.00		9	\$	1,550,350
	4155.00		2	\$	270,018
	4156.00		6	\$	1,168,202
	4157.00		1	\$	179,450
	4158.00		1	\$	266,000
	4159.00		2	\$	398,645
	4161.00		2	\$	314,479
	4162.00		4	\$	451,689
	4163.00		2	\$	366,068
	4164.00		5	\$	1,037,608
	4165.00		7	\$	1,169,484
	4166.00		1	\$	243,508

Town	Census Tract		# of Loans	Loa	n Amount (\$)
New Britain	4167.00		8	\$	1,321,585
	4168.00		5	\$	969,005
	4172.00		1	\$	171,731
	4174.00		2	\$	237,130
	4175.00		6	\$	1,137,198
		Sub Total	65	\$	11,502,480
New Canaan	351.00		1	\$	418,000
		Sub Total	1	\$	418,000
New Fairfield	2202.00		1	\$	316,000
	2203.00		1	\$	339,500
		Sub Total	2	\$	655,500
New Hartford	3061.00		3	\$	692,767
		Sub Total	3	\$	692,767
New Haven	1411.00		3	\$	581,932
	1412.00		2	\$	373,117
	1414.00		1	\$	192,307
	1415.00		3	\$	619,616
	1423.00		1	\$	270,019
	1424.00		1	\$	167,411
	1426.01		2	\$	259,283
	1427.00		2	\$	281,133
	1428.00		3	\$	673,083
		Sub Total	18	\$	3,417,901
Newington	4941.00		2	\$	319,830
	4942.01		1	\$	242,290
	4943.00		2	\$	377,927
	4944.00		3	\$	790,611
	4945.00		6	\$	971,030
	4946.00		2	\$	451,569
		Sub Total	16	\$	3,153,257
New London	6903.00		9	\$	1,681,760
	6904.00		1	\$	162,011
	6905.00		2	\$	273,946

Town	Census Tract		# of Loans	Loar	Amount (\$)
New London	6907.00		1	\$	134,200
	6908.00		5	\$	869,723
	6909.00		3	\$	534,211
	8703.00		3	\$	431,320
		Sub Total	24	\$	4,087,171
New Milford	2531.00		1	\$	193,922
	2532.00		2	\$	460,747
	2533.00		1	\$	181,649
	2534.00		1	\$	226,010
		Sub Total	5	\$	1,062,328
Newtown	2301.00		1	\$	335,200
		Sub Total	1	\$	335,200
North Branford	1861.00		1	\$	276,400
		Sub Total	1	\$	276,400
North Haven	1671.00		1	\$	242,526
	1672.02		1	\$	196,850
		Sub Total	2	\$	439,376
North Stonington	7071.00		1	\$	162,800
		Sub Total	1	\$	162,800
Norwalk	426.00		1	\$	419,265
	427.00		1	\$	184,000
	428.00		1	\$	208,000
	431.00		1	\$	238,500
	434.00		1	\$	192,000
		Sub Total	5	\$	1,241,765
Norwich	6961.00		2	\$	394,072
	6962.00		4	\$	771,090
	6963.00		2	\$	325,350
	6964.00		6	\$	1,001,109
	6965.00		4	\$	624,038
	6966.00		4	\$	725,583
	6967.00		4	\$	616,739

Town	Census Tract		# of Loans	Loan	Amount (\$)
Norwich	6968.00		1	\$	142,373
	6970.00		5	\$	779,125
		Sub Total	32	\$	5,379,479
Old Saybrook	6701.00		1	\$	244,489
		Sub Total	1	\$	244,489
Plainfield	9072.00		1	\$	190,486
	9073.00		1	\$	196,377
		Sub Total	2	\$	386,863
Plainville	4204.00		2	\$	469,480
	4205.00		7	\$	1,352,166
	4206.00		6	\$	1,172,580
	4207.00		1	\$	162,501
		Sub Total	16	\$	3,156,727
Plymouth	4253.00		6	\$	937,217
	4254.00		8	\$	1,551,374
	4255.00		2	\$	385,586
		Sub Total	16	\$	2,874,177
Portland	5601.00		2	\$	431,850
	5602.00		1	\$	193,030
		Sub Total	3	\$	624,880
Preston	7001.00		3	\$	680,447
		Sub Total	3	\$	680,447
Prospect	3471.00		1	\$	230,743
		Sub Total	1	\$	230,743
Putnam	9031.00		2	\$	265,102
		Sub Total	2	\$	265,102
Redding	2402.00		1	\$	320,000
		Sub Total	1	\$	320,000
Ridgefield	2456.00		2	\$	599,100
		Sub Total	2	\$	599,100
Rocky Hill	4901.00		3	\$	558,643
	5242.00		2	\$	440,463
		Sub Total	5	\$	999,106

Town	Census Tract		# of Loans	Loar	Amount (\$)
Seymour	1301.01		3	\$	680,075
	1301.02		1	\$	233,689
		Sub Total	4	\$	913,764
Shelton	1102.01		1	\$	333,743
	1103.01		3	\$	882,617
		Sub Total	4	\$	1,216,360
Simsbury	4661.02		1	\$	150,350
	4663.00		1	\$	211,105
	4664.00		2	\$	397,395
		Sub Total	4	\$	758,850
Somers	5382.02		2	\$	332,415
		Sub Total	2	\$	332,415
Southbury	3481.23		1	\$	155,200
		Sub Total	1	\$	155,200
Southington	4301.00		2	\$	426,564
	4302.02		1	\$	223,100
	4302.03		1	\$	232,703
	4303.01		1	\$	104,500
	4303.02		1	\$	265,109
	4304.00		2	\$	446,200
	4305.00		4	\$	942,512
	4306.01		4	\$	587,863
		Sub Total	16	\$	3,228,551
South Windsor	4871.00		1	\$	262,163
	4872.01		2	\$	502,521
	4873.00		1	\$	209,142
	4875.00		4	\$	617,513
		Sub Total	8	\$	1,591,339
Stafford	8901.00		2	\$	320,952
		Sub Total	2	\$	320,952
Stamford	207.00		1	\$	369,600
	209.00		1	\$	199,000
	211.00		1	\$	252,000
	213.00		1	\$	247,200

Town	Census Tract		# of Loans	Loan	Amount (\$)
Stamford	215.00		1	\$	379,270
	218.01		2	\$	387,200
	221.00		2	\$	821,600
		Sub Total	9	\$	2,655,870
Stonington	7021.00		1	\$	235,653
	7051.01		1	\$	271,503
	7051.02		1	\$	274,510
	7052.00		1	\$	260,200
		Sub Total	4	\$	1,041,866
Stratford	801.00		3	\$	697,626
	802.00		3	\$	774,825
	804.00		4	\$	852,207
	808.00		1	\$	319,113
	809.00		2	\$	488,881
	810.00		1	\$	304,385
	813.00		2	\$	395,653
		Sub Total	16	\$	3,832,690
Suffield	4771.02		4	\$	747,484
		Sub Total	4	\$	747,484
Thomaston	3491.00		4	\$	644,705
	3492.00		3	\$	530,812
		Sub Total	7	\$	1,175,517
Thompson	9001.00		1	\$	291,970
		Sub Total	1	\$	291,970
Tolland	5331.01		6	\$	1,192,983
	5331.02		3	\$	655,533
		Sub Total	9	\$	1,848,516
Torrington	3101.00		8	\$	1,332,908
	3104.00		4	\$	661,932
	3105.00		6	\$	1,088,437
	3106.01		3	\$	484,541
	3106.02		3	\$	456,099
	3107.00		2	\$	332,024

Town	Census Tract		# of Loans	Loar	Amount (\$)
Torrington	3108.01		1	\$	93,120
	3108.03		7	\$	1,111,670
	3108.04		2	\$	325,025
		Sub Total	36	\$	5,885,756
Trumbull	903.00		1	\$	276,000
	905.00		1	\$	341,910
		Sub Total	2	\$	617,910
Vernon	5301.00		3	\$	662,391
	5302.00		3	\$	629,781
	5303.01		5	\$	1,180,393
	5303.02		1	\$	203,700
	5304.00		1	\$	235,653
	5305.00		1	\$	186,558
	5306.00		3	\$	552,040
	5352.00		1	\$	133,860
		Sub Total	18	\$	3,784,376
Voluntown	7081.00		1	\$	183,330
		Sub Total	1	\$	183,330
Wallingford	1752.00		1	\$	270,019
	1754.00		2	\$	446,758
	1755.00		1	\$	132,890
	1756.00		1	\$	289,264
	1757.00		1	\$	274,829
	1759.00		1	\$	241,045
	1760.00		1	\$	184,203
		Sub Total	8	\$	1,839,008
Waterbury	3502.00		2	\$	314,104
	3505.00		1	\$	108,007
	3509.00		3	\$	397,664
	3510.00		5	\$	813,467
	3511.00		3	\$	471,205
	3513.00		5	\$	819,671
	3514.00		2	\$	311,258
	3515.00		4	\$	507,655

Town	Census Tract		# of Loans	Loa	n Amount (\$)
Waterbury	3516.00		1	\$	225,834
	3516.01		3	\$	561,851
	3516.02		9	\$	1,407,979
	3518.00		3	\$	602,583
	3520.00		11	\$	2,020,133
	3521.00		3	\$	497,717
	3522.00		2	\$	329,370
	3523.00		2	\$	360,352
	3524.00		1	\$	158,083
	3525.00		2	\$	309,953
	3526.00		2	\$	353,645
	3527.00		1	\$	128,250
	3527.01		1	\$	138,823
	3527.02		3	\$	475,850
	3528.00		2	\$	302,831
		Sub Total	71	\$	11,616,285
Waterford	6933.00		4	\$	702,939
	6934.00		4	\$	771,249
	6936.00		1	\$	276,450
	6937.00		2	\$	411,050
		Sub Total	11	\$	2,161,688
Watertown	3601.00		1	\$	196,000
	3603.00		2	\$	341,762
	3604.00		6	\$	1,223,547
		Sub Total	9	\$	1,761,309
Westbrook	6801.00		2	\$	363,750
		Sub Total	2	\$	363,750
West Hartford	4962.00		2	\$	448,716
	4964.00		1	\$	265,500
	4968.00		4	\$	675,132
	4972.00		1	\$	225,000
		Sub Total	8	\$	1,614,348

Town	Census Tract		# of Loans	Loan	Amount (\$)
West Haven	1541.00		1	\$	166,920
	1542.00		1	\$	221,807
	1545.00		5	\$	1,109,129
	1546.00		2	\$	336,448
	1550.00		1	\$	227,012
	1551.00		1	\$	94,963
	3615.00		1	\$	176,641
		Sub Total	12	\$	2,332,920
Wethersfield	4921.00		2	\$	485,500
	4922.00		1	\$	211,989
	4923.00		3	\$	652,503
	4926.00		1	\$	212,000
		Sub Total	7	\$	1,561,992
Willington	8401.00		3	\$	668,173
		Sub Total	3	\$	668,173
Winchester	3201.00		4	\$	668,547
	3202.00		3	\$	604,280
		Sub Total	7	\$	1,272,827
Windham	8003.00		3	\$	489,365
	8004.00		3	\$	495,318
	8006.00		1	\$	142,500
	8007.00		3	\$	557,901
		Sub Total	10	\$	1,685,084
Windsor	4731.00		8	\$	1,761,961
	4734.00		1	\$	279,739
	4735.00		1	\$	85,500
	4735.01		1	\$	265,109
	4735.02		2	\$	386,150
	4736.01		1	\$	270,019
	4736.02		2	\$	453,631
	4737.00		4	\$	823,006
	4738.00		1	\$	156,120
		Sub Total	21	\$	4,481,235

Town	Census Tract		# of Loans	Loa	n Amount (\$)
Windsor Locks	4761.00		3	\$	584,018
	4762.00		1	\$	203,348
	4763.00		6	\$	1,156,246
	4923.00		1	\$	208,807
		Sub Total	11	\$	2,152,419
Wolcott	3611.00		5	\$	1,195,120
	3612.00		4	\$	760,412
	3613.00		1	\$	233,689
		Sub Total	10	\$	2,189,221
Woodbury	3621.02		1	\$	166,920
		Sub Total	1	\$	166,920
		Grand Total	1,082	\$	212,316,040

Town	Census Tract		# of Loans	Lo	oan Amount (\$)
Ansonia	1251.00		1	\$	7,750
	1252.00		2	\$	16,708
	1254.00		1	\$	20,000
		Sub Total	4	\$	44,458
Avon	4621.01		1	\$	13,344
	4622.01		1	\$	15,000
		Sub Total	2	\$	28,344
Berlin	4001.00		1	\$	11,000
	4003.00		3	\$	37,477
		Sub Total	4	\$	48,477
Bloomfield	4711.00		4	\$	46,484
	4712.00		1	\$	5,845
	4714.00		2	\$	31,680
		Sub Total	7	\$	84,009
Bolton	5291.00		2	\$	17,970
		Sub Total	2	\$	17,970
Bozrah	7131.00		1	\$	7,315
		Sub Total	1	\$	7,315
Branford	1842.00		2	\$	14,775
		Sub Total	2	\$	14,775
Bridgeport	701.00		2	\$	31,410
	721.00		2	\$	22,431
	723.00		1	\$	20,000
	726.00		1	\$	20,000
	729.00		1	\$	17,575
	733.00		1	\$	17,046
	734.00		1	\$	7,175
	737.00		1	\$	7,940
	739.00		1	\$	11,250
	2572.00		1	\$	10,695
		Sub Total	12	\$	165,522

Down Payment Assistance Program Lending by Town & Census Tract

Town	Census Tract		# of Loans	Lo	oan Amount (\$)
Bristol	4051.00		2	\$	24,472
	4052.00		2	\$	33,845
	4053.00		5	\$	66,250
	4054.01		6	\$	68,574
	4054.02		2	\$	16,199
	4055.00		4	\$	37,170
	4056.00		9	\$	98,568
	4057.00		1	\$	14,000
	4058.00		2	\$	38,234
	4059.00		4	\$	49,231
	4060.01		1	\$	10,037
	4060.02		3	\$	20,090
		Sub Total	41	\$	476,670
Canterbury	9061.00		1	\$	18,790
		Sub Total	1	\$	18,790
Canton	4641.02		1	\$	8,610
		Sub Total	1	\$	8,610
Chaplin	8150.00		1	\$	5,530
		Sub Total	1	\$	5,530
Cheshire	3431.02		1	\$	18,226
	3432.00		2	\$	18,845
		Sub Total	3	\$	37,071
Clinton	6102.00		3	\$	39,700
		Sub Total	3	\$	39,700
Colchester	7141.01		1	\$	14,368
	7141.03		1	\$	20,000
		Sub Total	2	\$	34,368
Columbia	8601.00		1	\$	13,862
		Sub Total	1	\$	13,862
Coventry	8501.00		2	\$	10,720
	8502.00		8	\$	80,278
		Sub Total	10	\$	90,998
Cromwell	5701.00		1	\$	4,454
	5703.00		1	\$	9,324
		Sub Total	2	\$	13,778

Town	Census Tract		# of Loans	Lo	oan Amount (\$)
Danbury	2015.00		1	\$	13,000
	2101.00		1	\$	13,000
	2109.00		2	\$	15,147
	2112.00		2	\$	27,200
		Sub Total	6	\$	68,347
Derby	1201.00		1	\$	17,618
	1202.00		1	\$	6,650
		Sub Total	2	\$	24,268
Durham	5851.00		1	\$	6,650
		Sub Total	1	\$	6,650
East Granby	4701.00		1	\$	19,000
		Sub Total	1	\$	19,000
East Haddam	5951.01		1	\$	8,050
	5951.02		2	\$	25,595
		Sub Total	3	\$	33,645
East Hampton	5501.00		1	\$	7,700
	5502.00		1	\$	20,000
	5502.01		1	\$	9,900
	5502.02		1	\$	9,081
		Sub Total	4	\$	46,681
East Hartford	5011.00		1	\$	5,810
	5101.00		1	\$	16,395
	5102.00		1	\$	18,491
	5103.00		1	\$	6,880
	5104.00		4	\$	35,040
	5105.00		1	\$	8,792
	5106.00		2	\$	21,237
	5107.00		9	\$	98,551
	5108.00		3	\$	34,838
	5109.00		3	\$	27,635
	5110.00		7	\$	101,364
	5111.00		3	\$	26,095
	5112.00		3	\$	30,137
	5113.00		2	\$	24,170

Town	Census Tract		# of Loans	L	.oan Amount (\$)
	5114.00		1	\$	19,857
		Sub Total	42	\$	475,292
East Haven	1801.00		1	\$	13,180
	1802.00		1	\$	17,765
	1804.00		1	\$	13,061
	1805.00		3	\$	28,820
	1806.01		1	\$	19,669
	1806.02		1	\$	12,736
		Sub Total	8	\$	105,231
East Lyme	7161.01		2	\$	15,807
		Sub Total	2	\$	15,807
East Windsor	4841.00		1	\$	12,007
	4842.00		1	\$	15,500
		Sub Total	2	\$	27,507
Ellington	5351.00		3	\$	40,936
		Sub Total	3	\$	40,936
Enfield	4804.00		2	\$	25,700
	4808.00		3	\$	37,536
	4809.00		3	\$	30,655
	4810.00		2	\$	35,500
	4811.00		4	\$	37,625
	4813.00		2	\$	20,138
		Sub Total	16	\$	187,154
Fairfield	611.00		1	\$	14,000
	614.00		1	\$	16,300
		Sub Total	2	\$	30,300
Farmington	4602.02		1	\$	4,794
	4603.02		2	\$	24,365
		Sub Total	3	\$	29,159
Franklin	7121.00		1	\$	5,250
		Sub Total	1	\$	5,250
Glastonbury	5203.01		2	\$	17,790
	5203.02		1	\$	16,640
	5204.00		1	\$	17,700
		Sub Total	4	\$	52,130
					51 Page

Town	Census Tract		# of Loans	Lo	an Amount (\$)
Griswold	7092.00		3	\$	29,360
	Sub	Total	3	\$	29,360
Groton	7021.00		1	\$	19,500
	7026.00		1	\$	16,309
	7027.00		1	\$	11,500
	7028.00		1	\$	8,540
	8702.00		1	\$	3,430
	Sub	Total	5	\$	59,279
Haddam	5901.00		1	\$	13,900
	Sub	Total	1	\$	13,900
Hamden	1651.00		1	\$	6,000
	1653.00		1	\$	17,480
	1655.00		3	\$	30,850
	1656.00		3	\$	43,350
	1657.00		2	\$	15,575
	1658.01		1	\$	15,300
	1660.02		2	\$	17,535
	Sub	Total	13	\$	146,090
Hartford	5001.00		2	\$	17,605
	5005.00		1	\$	10,450
	5015.00		5	\$	62,718
	5023.00		4	\$	25,617
	5024.00		2	\$	27,294
	5026.00		1	\$	20,000
	5028.00		2	\$	15,646
	5031.00		1	\$	3,000
	5035.00		1	\$	10,500
	5039.00		3	\$	43,830
	5040.00		1	\$	10,200
	5042.00		1	\$	19,000
	5045.00		1	\$	6,378
	5049.00		1	\$	9,912
	5244.00		2	\$	15,860

Town	Census Tract		# of Loans	L	.oan Amount (\$)
	5246.00		1	\$	19,500
	5247.00		1	\$	6,475
		Sub Total	30	\$	323,985
Harwinton	2984.00		1	\$	15,400
		Sub Total	1	\$	15,400
Hebron	5261.02		1	\$	11,000
		Sub Total	1	\$	11,000
Killingly	9041.00		2	\$	12,145
	9045.00		1	\$	15,340
		Sub Total	3	\$	27,485
Lebanon	8701.00		3	\$	43,204
		Sub Total	3	\$	43,204
Ledyard	7011.00		3	\$	52,280
	7012.00		6	\$	88,527
		Sub Total	9	\$	140,807
Lisbon	7101.00		2	\$	25,850
		Sub Total	2	\$	25,850
Litchfield	3001.00		1	\$	15,100
	3004.00		1	\$	7,650
		Sub Total	2	\$	22,750
Manchester	5141.02		1	\$	13,000
	5142.00		6	\$	81,541
	5143.00		4	\$	46,929
	5144.00		4	\$	52,215
	5145.00		4	\$	51,830
	5146.00		1	\$	12,340
	5148.00		2	\$	21,539
	5149.00		1	\$	12,000
	5150.00		1	\$	9,200
		Sub Total	24	\$	300,594
Mansfield	8811.00		1	\$	18,814
		Sub Total	1	\$	18,814
Meriden	1703.00		1	\$	13,700
	1704.00		2	\$	25,770
	1705.00		2	\$	16,475
					53 Page

Town	Census Tract	# of Loans		Loan Amount (\$)
	1706.00	2	2 \$	13,025
	1707.00	3	8 \$	23,700
	1708.00	3	3 \$	34,212
	1709.00		2 \$	19,740
	1711.00		2 \$	23,019
	1712.00	2	l \$	43,177
	1713.00	Ę	5 \$	61,140
	1714.00	,	\$	7,210
	1715.00		2 \$	16,525
	1716.00	,	\$	5,946
	1717.00	2	l \$	43,127
	Sub	Total 34	\$	346,766
Middletown	5413.00	Ę	5 \$	35,096
	5414.01	,	\$	12,112
	5417.00	,	\$	15,000
	5420.00	,	\$	5,310
	5421.00	,	\$	6,685
	6802.00	2	2 \$	25,180
	Sub	Total 11	\$	99,383
Montville	6952.01	2	l \$	69,269
	6952.02	(6 \$	76,408
	Sub	Total 10	\$	145,677
Naugatuck	3451.00	:	3 \$	36,952
	3452.01	2	2 \$	12,968
	3452.02	,	\$	7,315
	3453.00	,	\$	8,050
	3454.00	2	l \$	50,506
	3472.00	,	\$	5,407
	Sub	Total 12	2 \$	121,198
New Britain	4153.00	,	\$	20,000
	4154.00	-	′ \$	69,874
	4155.00	2	2 \$	16,640
	4156.00		8 \$	15,690
	4157.00	,	\$	14,300
	4159.00	,	\$	9,765
				54 Page

Town	Census Tract		# of Loans	L	oan Amount (\$)
	4161.00		2	\$	9,560
	4162.00		4	\$	30,780
	4163.00		3	\$	32,684
	4164.00		4	\$	44,755
	4165.00		5	\$	61,088
	4166.00		1	\$	17,041
	4167.00		8	\$	98,962
	4168.00		2	\$	24,202
	4172.00		1	\$	6,121
	4174.00		1	\$	9,289
	4175.00		6	\$	63,174
		Sub Total	52	\$	543,925
New Hartford	3061.00		2	\$	30,100
		Sub Total	2	\$	30,100
New Haven	1411.00		2	\$	23,525
	1412.00		1	\$	17,894
	1415.00		2	\$	33,515
	1423.00		2	\$	24,750
	1424.00		1	\$	14,000
	1426.01		1	\$	16,425
	1427.00		2	\$	13,909
	1428.00		3	\$	21,770
		Sub Total	14	\$	165,788
Newington	4941.00		1	\$	13,470
	4943.00		3	\$	40,610
	4944.00		3	\$	43,544
	4945.00		7	\$	60,442
	4946.00		2	\$	16,097
		Sub Total	16	\$	174,163
New London	6903.00		7	\$	72,690
	6905.00		2	\$	13,146
	6908.00		2	\$	20,750
	6909.00		2	\$	14,920
		Sub Total	13	\$	121,506
New Milford	2532.00		1	\$	8,542
					55 Page

Town	Census Tract		# of Loans	Lo	oan Amount (\$)
	2533.00		1	\$	6,475
	2534.00		1	\$	4,746
		Sub Total	3	\$	19,763
North Branford	1861.00		1	\$	9,853
		Sub Total	1	\$	9,853
Norwalk	426.00		1	\$	19,303
		Sub Total	1	\$	19,303
Norwich	6961.00		1	\$	7,431
	6962.00		3	\$	27,655
	6964.00		6	\$	58,850
	6965.00		2	\$	8,621
	6966.00		1	\$	19,600
	6967.00		3	\$	33,432
	6968.00		2	\$	18,033
	6970.00		6	\$	53,841
		Sub Total	24	\$	227,463
Old Saybrook	6701.00		1	\$	8,715
		Sub Total	1	\$	8,715
Plainfield	9072.00		1	\$	6,790
	9073.00		1	\$	7,000
		Sub Total	2	\$	13,790
Plainville	4204.00		1	\$	15,368
	4205.00		7	\$	77,855
	4206.00		5	\$	53,516
	4207.00		1	\$	5,792
		Sub Total	14	\$	152,531
Plymouth	4253.00		4	\$	48,552
	4254.00		8	\$	91,430
	4255.00		1	\$	16,000
		Sub Total	13	\$	155,982
Portland	5602.00		1	\$	10,603
		Sub Total	1	\$	10,603
Preston	7001.00		3	\$	35,900
		Sub Total	3	\$	35,900

Town	Census Tract		# of Loans	L	oan Amount (\$)
Prospect	3471.00		1	\$	17,738
		Sub Total	1	\$	17,738
Putnam	9031.00		1	\$	5,600
		Sub Total	1	\$	5,600
Rocky Hill	4901.00		1	\$	12,700
	5242.00		1	\$	9,100
		Sub Total	2	\$	21,800
Seymour	1301.01		2	\$	28,550
	1301.02		1	\$	8,330
		Sub Total	3	\$	36,880
Shelton	1103.01		1	\$	7,000
		Sub Total	1	\$	7,000
Simsbury	4663.00		1	\$	7,525
	4664.00		1	\$	6,965
		Sub Total	2	\$	14,490
Somers	5382.02		1	\$	5,425
		Sub Total	1	\$	5,425
Southbury	3481.22		1	\$	17,664
	3481.23		1	\$	4,800
		Sub Total	2	\$	22,464
Southington	4301.00		3	\$	49,329
	4302.02		1	\$	6,900
	4302.03		2	\$	28,845
	4303.02		1	\$	16,800
	4304.00		3	\$	42,454
	4305.00		2	\$	20,370
	4306.01		2	\$	19,375
		Sub Total	14	\$	184,073
South Windsor	4871.00		3	\$	32,225
	4872.01		2	\$	25,289
	4873.00		1	\$	17,488
	4875.00		3	\$	23,605
		Sub Total	9	\$	98,607
Stafford	8901.00		2	\$	29,797
		Sub Total	2	\$	29,797

Town	Census Tract		# of Loans	L	oan Amount (\$)
Stamford	215.00		1	\$	11,730
		Sub Total	1	\$	11,730
Stonington	7021.00		1	\$	8,400
	7051.01		1	\$	8,397
	7052.00		1	\$	17,000
		Sub Total	3	\$	33,797
Stratford	801.00		2	\$	16,570
	802.00		2	\$	26,874
	804.00		3	\$	35,375
	808.00		2	\$	40,000
	809.00		1	\$	8,925
	810.00		1	\$	10,850
	813.00		1	\$	14,383
		Sub Total	12	\$	152,977
Suffield	4771.02		3	\$	25,754
		Sub Total	3	\$	25,754
Thomaston	3491.00		3	\$	22,803
	3492.00		2	\$	20,749
		Sub Total	5	\$	43,552
Thompson	9001.00		1	\$	13,106
		Sub Total	1	\$	13,106
Tolland	5331.01		6	\$	85,861
Tolland	5331.02		3	\$	34,570
		Sub Total	9	\$	120,431
Torrington	3101.00		7	\$	90,338
	3104.00		4	\$	29,996
	3105.00		3	\$	23,575
	3106.01		2	\$	16,489
	3106.02		3	\$	31,413
	3108.03		6	\$	55,262
	3108.04		1	\$	6,475
		Sub Total	26	\$	253,548
Vernon	5301.00		2	\$	22,085
	5302.00		1	\$	17,855
	5303.01		4	\$	50,117

Town	Census Tract		# of Loans	Lo	oan Amount (\$)
	5303.02		2	\$	17,800
	5304.00		1	\$	17,400
	5305.00		2	\$	32,650
	5306.00		1	\$	14,685
	Su	b Total	13	\$	172,592
Voluntown	7081.00		1	\$	3,310
	Su	b Total	1	\$	3,310
Wallingford	1752.00		1	\$	11,200
	1754.00		2	\$	21,924
	1757.00		1	\$	6,512
	1759.00		1	\$	13,207
	1760.00		1	\$	10,578
	Su	b Total	6	\$	63,421
Waterbury	3502.00		1	\$	10,000
	3505.00		1	\$	3,850
	3509.00		2	\$	10,850
	3510.00		6	\$	62,767
	3511.00		3	\$	31,293
	3513.00		5	\$	56,019
	3514.00		1	\$	14,190
	3515.00		1	\$	4,197
	3516.01		2	\$	21,555
	3516.02		4	\$	45,670
	3517.00		1	\$	4,700
	3518.00		4	\$	47,080
	3520.00		5	\$	55,569
	3521.00		3	\$	30,341
	3522.00		1	\$	14,450
	3523.00		1	\$	6,900
	3524.00		1	\$	5,635
	3525.00		2	\$	21,183
	3526.00		1	\$	5,950
	3527.02		4	\$	46,771
	3528.00		2	\$	14,536
	Su	b Total	51	\$	513,506

Town	Census Tract		# of Loans	L	oan Amount (\$)
Waterford	6933.00		3	\$	35,793
	6934.00		3	\$	37,448
	6936.00		1	\$	8,550
	6937.00		1	\$	10,838
		Sub Total	8	\$	92,629
Watertown	3603.00		2	\$	18,707
	3604.00		5	\$	55,011
		Sub Total	7	\$	73,718
West Hartford	4968.00		1	\$	10,625
		Sub Total	1	\$	10,625
West Haven	1542.00		1	\$	14,783
	1545.00		5	\$	46,655
	1546.00		1	\$	6,893
	1550.00		2	\$	30,643
	3615.00		1	\$	9,029
		Sub Total	10	\$	108,003
Wethersfield	4922.00		1	\$	16,724
	4923.00		2	\$	28,143
		Sub Total	3	\$	44,867
Willington	8401.00		3	\$	44,828
		Sub Total	3	\$	44,828
Winchester	3201.00		4	\$	45,153
	3202.00		2	\$	15,785
		Sub Total	6	\$	60,938
Windham	8003.00		1	\$	12,070
	8004.00		1	\$	15,300
	8005.00		1	\$	12,200
	8006.00		1	\$	12,189
	8007.00		1	\$	6,240
		Sub Total	5	\$	57,999
Windsor	4731.00		8	\$	116,425
	4734.00		1	\$	9,971
	4735.01		1	\$	15,244
	4735.02		1	\$	16,284
	4736.02		1	\$	19,500
					60 Page

Town	Census Tract		# of Loans	L	oan Amount (\$)
	4737.00		4	\$	56,297
Windsor	4738.00		1	\$	13,000
		Sub Total	17	\$	246,721
Windsor Locks	4761.00		2	\$	26,550
	4763.00		4	\$	40,615
		Sub Total	6	\$	67,165
Wolcott	3611.00		3	\$	23,577
	3612.00		3	\$	35,842
		Sub Total	6	\$	59,419
Woodbury	3621.02		1	\$	14,050
		Sub Total	1	\$	14,050
		Grand Total	766	\$	8,631,091

				Inco	me as a Perce	nt of Area M	edian Income	(AMI)			Race/E	Ethnicity			
Development	Municipality	Housing Type	# of Units	<25%	25%-50%	51%-80%	81%-100%	>100%	Non- Minority	African American	Hispanic /Latino	Other	Asian	Unknown	Total # of Reported Units
11 Erwin Place (fka Don B. Oquendo Co-Op)	New Britain	Family	6	Not required	to report										
117 Wells (fka First Church Village)	Wethersfield	Elderly	75	4	1	0	0	0	3	1	0	0	1	0	5
213 Buckingham Street	Hartford	Family	24												
24 Colony Street	Meriden	Family	63												
272 Cleveland Ave (fka Cleve. Ave Coop REO)	Hartford	Family	10	Not required	to report									1	
323 Fairfield Ave. at Bijou Square	Bridgeport	Family	84	Not required	to report										
333 State Street	Bridgeport	Family	65	Not required	to report										
451 Putnam Ave.(fka Shai LeVA)	Hamden	Supportive	17	4	0	0	0	0	0	4	0	0	0	0	4
54 Grand Street	Middletown	Family	3	0	0	0	0	0	0	0	0	0	0	0	0
Alfred E. Plant Elderly Housing	West Hartford	Elderly	137	9	2	0	0	0	6	4	0	1	0	0	11
American Legion Housing	Griswold	Supportive	18	2	0	0	0	0	1	0	1	0	0	0	2
Amston Village	Colchester	Elderly	32	0	2	0	0	0	2	0	0	0	0	0	2
Anvil Place (fka New Royal Bride)	New Britain	Elderly	28												
Arch Street Housing (aka Friendship Service Ctr)	New Britain	Supportive	21												
Areyto Apts. (fka Casa Bridgeport)	Bridgeport	Supportive	20	2	0	0	0	0	0	2	0	0	0	0	2
Armstrong Court Phase 1	Greenwich	Family	18	Under Redev	/lopment ¹										
Armstrong Court Phase 2 Rehab	Greenwich	Family	42	Under constr	•										
ArtLoftWest	New Haven	Family	18												
Artspace Norwich	Norwich	Family	58	1	1	0	0	0	0	0	0	0	0	2	2
Artspace Windham	Windham	Family	48	5	6	1	0	0	4	0	8	0	0	0	12
Atlantic Park Apts.	Stamford	Supportive	27	4	0	0	0	0	1	0	0	0	0	3	4
Augustus Manor	Stamford	Elderly	105	Not required			Ŭ				-				
Avery Heights	Groton	Elderly	105	10	2	0	0	0	6	1	4	1	0	0	12
Barnum House	Bridgeport	Elderly	84	10	0	0	0	0	0	0	1	0	0	0	1
Bayview Towers	Stamford	Family	200	7	0	0	0	0	0	5	1	0	0	1	7
Beechwood Gardens	New Haven	Family	82	6	5	0	0	0	0	6	4	0	0	1	11
Berry Patch I	South Windsor	Elderly	102	4	6	0	0	0	10	0	0	0	0	0	10
Berry Patch II	South Windsor	Elderly	94	7	2	0	0	0	8	1	0	0	0	0	9
Bethel A M E	Norwalk	Family	10	/	2	0	0	0	0	1	0	0	0	0	3
Beth-El Mutual Housing (aka Liberty Pointe)	Milford		5	0	0	0	0	0	0	0	0	0	0	0	0
		Supportive	471			0	0	0	0	0	0	0	0	0	0
Bigelow Commons	Enfield Hartford	Family Family	112	Not required											
Billings Forge Apartments		,	112	4	2	0	0	0	2	4	1	4	0	1	
Birch Meadow	Manchester	Elderly				0	0	0	2	1	1	1	0		6
Bloomfield Specialty Housing	Bloomfield	Family	38	Under constr		0	0		0	0				0	40
Boulder Ridge	Canton	Elderly	98	5	5	0	0	0	9	0	1	0	0	0	10
Bradley Estates I	Meriden	Family	74	4	1	0	0	0	0	1	3	1	0	0	5
Bradley Estates II	Meriden	Family	42	2	1	0	0	0	1	0	2	0	0	0	3
Brick Row	Windham	Supportive	30	0	0	0	0	0	0	0	0	0	0	0	0
Bridgeport Elderly (fka 2400 North Avenue)	Bridgeport	Elderly	85	5	1	0	0	0	1	1	4	0	0	0	6
Brookfield Village	Brookfield	Family	48	1	12	1	0	0	1	1	1	0	0	11	14
Brookside Commons Apartments	East Hartford	Family	258	9	12	2	5	1	0	0	0	0	0	29	29
Brookside Phase I (fka West Rock Phase I)	New Haven	Family	101	1	6	0	0	0	0	4	2	1	0	0	7
Brookside Village Apts.	Stonington	Elderly	160	Not required					ļ		ļ ļ				ļ
Brytania Square (fka Pinnacle Heights Ext.)	New Britain	Family	66	0	0	0	0	0	0	0	0	0	0	0	0
Burritt House	New Britain	Elderly	65												
Byam Village	Waterbury	Family	46	3	1	0	0	0	1	1	2	0	0	0	4

				Inco	me as a Perce	ent of Area M	edian Income	(AMI)			Race/I	Ethnicity			1
Development	Municipality	Housing Type	# of Units	<25%	25%-50%	51%-80%	81%-100%	>100%	Non- Minority	African American	Hispanic /Latino	Other	Asian	Unknown	Total # of Reported Units
Canterbury Gardens	New Haven	Supportive	34	0	0	0	0	0	0	0	0	0	0	0	0
Canton Specialty Housing	Canton	Family	40	9	26	2	0	0	32	4	0	0	1	0	37
Capitol Towers Apartments	Hartford	Elderly	144	16	1	0	0	0	10	0	1	2	0	4	17
Carmen Romano (fka Parnell Place)	North Haven	Elderly	103	4	7	0	0	0	10	1	0	0	0	0	11
Casa De Francisco	Hartford	Supportive	50	0	0	0	0	0	0	0	0	0	0	0	0
Casa Familia	New Haven	Family	30												
Casa Nueva	Hartford	Family	79	9	1	0	0	0	0	0	8	2	0	0	10
Cathedral Green	Hartford	Supportive	28												
Cedar Hill	New Haven	Supportive	25	4	0	0	0	0	1	0	1	0	0	2	4
Cedarwoods Apartments	Windham	Family	60	6	4	0	0	0	1	0	9	0	0	0	10
Center Street Apartments	Manchester	Supportive	20	1	0	0	0	0	1	0	0	0	0	0	1
Center Street Apartments II	Manchester	Supportive	20	1	1	0	0	0	0	0	2	0	0	0	2
Center Village	Glastonbury	Elderly	72	1	9	0	0	0	8	1	0	1	0	0	10
Chamberlain Heights	Meriden	Family	124												
Charles Street Apts. (fka Charles St. Place)	Meriden	Family	80	2	5	3	0	0	3	1	5	1	0	0	10
Cherry Street Lofts	Bridgeport	Family	157	1	33	4	0	0	5	21	0	1	1	10	38
Cheshire Hillside Vil. I	Cheshire	Elderly	50	3	1	0	0	0	2	0	0	0	0	2	4
Cheshire Village II	Cheshire	Elderly	50	2	0	0	0	0	2	0	0	0	0	0	2
Chestnut Grove	New Milford	Elderly	40	7	0	0	0	0	7	0	0	0	0	0	7
Cityscape Apts.	Hartford	Family	74	2	8	1	0	0	0	1	1	7	0	2	11
Clifford House	Bridgeport	Elderly	101	16	1	0	0	0	0	1	1	0	0	15	17
Clinton Commons	Bridgeport	Family	33	-										-	
Clocktower Mill	Manchester	Family	185	1	12	38	5	5	41	9	6	2	1	2	61
Colony (The)	Stamford	Supportive	29	3	0	0	0	0	1	0	0	0	0	2	3
Cornfield Apartments	Ellington	Family	216	0	8	9	9	4	0	0	0	0	0	30	30
Cosgrove Commons	Hartford	Supportive	24	4	1	0	0	0	3	2	0	0	0	0	5
Country Place	Colchester	Family	112	1	11	0	0	0	9	2	1	0	0	0	12
Country Place II	Colchester	Family	82	0	4	3	2	0	6	2	1	0	0	0	9
Country Village Apartments	Waterbury	Family	232	0			-	0	0	-	· ·		-	0	
Countrywood at Enfield	Enfield	Family	202	Not required	to report										
Countrywood at Vernon	Vernon	Family	148	5	15	7	1	0	0	0	0	0	0	28	28
Countrywood at vernon	New Britain	Family	24	5	15			0	0	0	5	0	U	20	20
Crescent Apts. (fka Crescent Bldg.)	Bridgeport	Supportive	38	0	0	0	0	0	0	0	0	0	0	0	0
Crescent Crossings Phase 1-A	Bridgeport	Family	93	4	0	0	0	0	0	2	1	1	0	0	4
Crestwood Co-operative	Norwalk	Family	19	0	2	0	0	0	0	2	0	0	0	0	2
Crossroads of Enfield	Enfield	Family	90	Not required			0	v	0			0	0		
Danbury Commons	Danbury	Elderly	188	Not required	•										
Danbury Commons Danbury Tower	Danbury	Elderly	81	8		1	0	0	3	1	4	1	0	0	9
Deer Meadow	Bloomfield	Family	48	2	7	3	1	1	2	11	4	0	0	0	9 14
			48	2			1		0	0		0	0		
Deerfield Apartments	Windsor East Lymo	Family	176	2	7	10 5	0	2	12	0	0	0	0	22 0	22 14
Deerfield Village	East Lyme	. ,			-	5	U	U	12	U		U		U	14
Diamond Court (fka Diamond Court-REO)	Waterbury	Family	80	Not required										-	-
Dillon Place	Hartford	Family	65	0	5	0	0	0	0	1	0	2	0	2	5
Dutton Heights	Bristol	Family	84	1	4	0	0	0	2	0	3	0	0	0	5
Dye House Apartments	Manchester	Family	57	3	1	1	0	0	1	2	2	0	0	0	5
Eastgate II	Waterbury	Elderly	44	Not required	to report									<u> </u>	L

				Inco	me as a Perce	ent of Area Me	edian Income	(AMI)			Race/E	Ethnicity			
Development	Municipality	Housing Type	# of Units	<25%	25%-50%	51%-80%	81%-100%	>100%	Non- Minority	African American	Hispanic /Latino	Other	Asian	Unknown	Total # of Reported Units
Easton Place	East Hartford	Family	50	0	3	0	0	0	0	0	0	1	0	2	3
Elias Howe Elderly Housing	Bridgeport	Elderly	37	2	0	0	0	0	1	0	1	0	0	0	2
Elizabeth Square	Norwich	Family	29												
Ella Grasso	Putnam	Elderly	72	7	1	1	0	0	8	0	1	0	0	0	9
Eno Farms (REO)	Simsbury	Family	50	1	5	1	0	0	4	3	0	0	0	0	7
Enterprise and Abbott Apts.	Waterbury	Elderly	187	Under constr	ruction				1						
Executive Square House	Wethersfield	Elderly	240	17	3	0	0	0	7	4	9	0	0	0	20
Fair Street Apartments	Norwalk	Family	57												
Fairfield Apts. (fka Fairfield Avenue)	Bridgeport	Supportive	34	2	0	0	0	0	1	1	0	0	0	0	2
Fairfield Ridge Apartments	Danbury	Family	58	0	1	1	0	0	1	0	0	1	0	0	2
Fairgate (fka Fairfield Court Revitalization)	Stamford	Family	90	7	0	0	0	0	1	3	0	1	0	2	7
Fellowship Commons Westville	New Haven	Supportive	18	1	0	0	0	0	0	0	1	0	0	0	1
Ferry Street	New Haven	Supportive	24	0	0	0	0	0	0	0	0	0	0	0	0
First Step / Sound Community Service	Groton & New London	Supportive	13	-	-	-	-		-	-	-		-	-	-
Fitch Court	Windsor	Elderly	40	3	1	0	0	0	1	3	0	0	0	0	4
Florence Virtue	New Haven	Family	129	0	0	0	0	0	0	0	0	0	0	0	0
Foote Commons	Cheshire	Family	20	0	1	0	0	0	1	0	0	0	0	0	1
Francis Xavier Plaza	Waterbury	Supportive	20	3	0	0	0	0	1	1	1	0	0	0	3
Franklin, The (fka Park City Apts.)	Bridgeport	Supportive	48	6	0	0	0	0	0	5	1	0	0	0	6
Freshwater Pond	Enfield	Family	75	2	0	0	0	0	0	0	0	0	0	2	2
Friendship House	Stamford	Family	121	2	2	1	0	0	0	4	1	0	0	0	5
Frog Hollow Homes	Hartford	Family	26	2	2	1	0	0	0	4		0	0	0	5
Frost Homestead		Family	63	5	10	2	0	0	4	6	7	0	0	0	17
Fill Circle (fka Carter Court)	Waterbury Glastonbury	Family	20	5	10	2	0	0	4	0	1	0	0	0	17
	,		30	0	0	0	0	0	0	0	0	0	0	0	0
Gateway at 570 (fka 570 State Street)	Bridgeport	Supportive		0	0	0	0	0	0			0		0	
Geller Commons (fka Sanford Commons)	Hamden	Supportive	33	2	0	-		-	0	2	0	-	0	0	2
Glen (The)	Winsted	Elderly	49	2	2	0	0	0	3	0	0	0	0	1	4
Green Court	Middletown	Family	14	5	0	0	0	0	2	3	0	0	0	0	5
Greenbriar Hills Apartments	Watertown	Family	182	1	10	17	5	2	0	0	0	0	0	35	35
Griswold Hills	Newington	Family	128	3	13	7	3	1	14	6	4	3	0	0	27
Groton Estates	Groton	Family	340	2	19	29	13	10	0	0	0	0	0	73	73
Groton Pilots	Groton	Supportive	6	0	0	0	0	0	0	0	0	0	0	0	0
Hamden Specialty Housing	Hamden	Family	77	5	7	2	0	0	2	11	1	0	0	0	14
Hamilton Park Apartments	Norwich	Elderly	120												
HANH RAD Group 1 (aka Katherine Harvey Terrace, Newhall Gdns, Prescott Bush Mall & Constance B. Motley)	New Haven	Elderly	144												
HANH RAD Group 2 (aka Fulton Park, Waverly Townhouses & Stanley Justice)	New Haven	Family	70												
Hanover Towers	Meriden	Elderly	100	12	1	0	0	0	1	0	12	0	0	0	13
Harbor Towers	Meriden	Elderly	202	26	3	0	0	0	11	2	16	0	0	0	29
Harrison Apartments	Bridgeport	Supportive	102	13	0	0	0	0	2	4	6	1	0	0	13
Hart Street Gardens	New Britain	Family	20	0	1	0	0	0	0	1	0	0	0	0	1
Hartford Preservation Portfolio	Hartford	Family	206	Under constr	ruction	-	-	-	-				-	-	
Hedgewood Apts.	Norwich	Family	100	3	7	2	1	0	3	2	8	0	0	0	13
Herbert T. Clark	Glastonbury	Elderly	25	4	2	0	0	0	4	2	0	0	0	0	6
Heritage Commons	Middletown	Elderly	89	7	10	6	0	0	0	0	0	0	0	23	23

				Inco	me as a Perce	ent of Area Me	edian Income	(AMI)			Race/I	Ethnicity			
Development	Municipality	Housing Type	# of Units	<25%	25%-50%	51%-80%	81%-100%	>100%	Non- Minority	African American	Hispanic /Latino	Other	Asian	Unknown	Total # of Reported Units
Heritage Glen Apartments	Farmington	Family	68	8	3	0	0	0	7	0	1	2	1	0	11
Highwood Gardens	Hamden	Family	16	0	0	0	0	0	0	0	0	0	0	0	0
Highwood Square	Hamden	Family	27												
Hill to Downtown	New Haven	Family	30												
Hillcrest (fka Hillstead/Kelly Farm)	South Windsor	Elderly	88	6	5	0	0	0	10	1	0	0	0	0	11
Historic Asylum Hill	Hartford	Family	24												
Hollander Building	Hartford	Family	70	6	3	2	0	0	1	0	2	0	0	8	11
Homes at Pride Point (fka Bates Woods Apts.)	New London	Family	126	3	7	2	2	0	1	5	7	1	0	0	14
Homes at Progress Point (fka Briarcliff Apts.)	New London	Family	106	2	4	0	0	0	1	2	3	0	0	0	6
Howard Apartments	New Haven	Family	13	Not required	to report										
Hudson View Commons	Hartford	Supportive	28	2	0	0	0	0	1	1	0	0	0	0	2
Hunter's Ridge	Farmington	Elderly	51	3	3	0	0	0	5	0	1	0	0	0	6
Huntington Place	Trumbull	Elderly	40	2	3	0	0	0	0	5	0	0	0	0	5
Huntington Towers	New London	Elderly	120	0	0	0	0	0	0	0	0	0	0	0	0
Huntington Woods	Bristol	Family	280	36	23	3	0	0	35	6	4	1	3	13	62
Indian Field Apartments	New Milford	Family	40	0	3	1	0	0	3	1	0	0	0	0	4
Industria Commons (fka Corbin Heights)	New Britain	Family	235	0	0	0	0	0	0	0	0	0	0	0	0
Jarvis Court	Fairfield	Supportive	8	-			-								
Jefferson Commons	New London	Supportive	12	4	0	0	0	0	3	0	1	0	0	0	4
John B. Sliney House	Branford	Elderly	38	4	2	0	0	0	4	0	1	0	0	1	6
Josephine Towers	Waterbury	Elderly	125	15	2	0	0	0	4	1	9	3	0	0	17
Kensington Square I Apts.	New Haven	Family	120	10	3	0	0	0	2	6	7	0	0	0	15
Kimberly Place	Danbury	Elderly	120	12	0	0	0	0	4	1	7	0	0	0	13
King George	New Haven	Family	58	0	0	0	0	0	0	0	0	0	0	0	0
Kingswood Apts.	Windham	Family	110	3	4	1	0	0	0	0	8	0	0	0	8
Laurel Commons	Winsted	Elderly	44	1	2	0	0	0	1	0	0	0	0	2	3
Laurel Estates			276		4	0	0	0	0	0	17	1	0	1	19
	Waterbury	Family		15			0								
Laurelwood Place Apartments Leeway Scattered Sites (fka Leeway/CIL Properties)	Bridgeport New Haven & West Haven	Elderly Supportive	102 5	13 0	0	0	0	0	2	2	9	0	0	0	13 0
			10	4	0	0	0	0	-	4	-	0	0	-	
Leeway Welton Apartments	New Haven	Supportive	10	1	0	0	0	0	0	1	0	0	0	0	1
Legion Avenue Court	New Haven	Family	27	Not required		-									
Liberty Commons	Middletown	Supportive	40	8	0	0	0	0	6	2	0	0	0	0	8
Liberty Gardens	Hartford	Supportive	10	1	0	0	0	0	1	0	0	0	0	0	1
Liberty Place	Clinton	Family	21	0	1	0	0	0	1	0	0	0	0	0	1
Lofts at Ponemah Mills (The)	Norwich	Family	116	1	16	14	6	3	18	7	4	0	0	11	40
Lofts at Ponemah Mills Phase 2 (The)	Norwich	Family	121	1	15	10	4	6	19	2	4	0	0	11	36
Lofts at Ponemah Mills Phase 3 (The)	Norwich	Family	77	Under constr	1										Ļ
Loom City Lofts	Vernon	Family	68	0	8	2	0	0	8	0	1	0	0	1	10
Luther Ridge	Middletown	Elderly	45	6	6	0	0	0	12	0	0	0	0	0	12
M.D. Fox School	Hartford	Elderly	90	9	0	0	0	0	0	0	9	0	0	0	9
Maple Hill Apartments	Meriden	Family	32	3	0	0	0	0	1	0	2	0	0	0	3
Mapleview Towers	Stamford	Elderly	101	10	0	0	0	0	3	2	5	0	0	0	10
Maplewood Court	Bridgeport	Family	32	1	1	0	0	0	0	2	0	0	0	0	2
Market Square	Newington	Elderly	76												
Marshall Commons (fka Ludlow Place)	Stamford	Family	50												

				Inco	me as a Perce	ent of Area Me	edian Income	(AMI)			Race/I	Ethnicity			
Development	Municipality	Housing Type	# of Units	<25%	25%-50%	51%-80%	81%-100%	>100%	Non- Minority	African American	Hispanic /Latino	Other	Asian	Unknown	Total # of Reported Units
Mary Seymour Place Apts.	Hartford	Supportive	30	2	0	0	0	0	1	1	0	0	0	0	2
Metro Green Residences (fka Metro Green Apts. II)	Stamford	Family	50	1	5	3	0	0	1	3	3	0	2	0	9
Middlesex Pilots	Middletown	Supportive	21	3	0	0	0	0	0	3	0	0	0	0	3
Milestone Apts. (fka Milestone at Stratford Avenue)	Bridgeport	Supportive	30	1	0	0	0	0	0	1	0	0	0	0	1
Mill at Killingly (The)	Killingly	Family	32												
Naubuc Green	Glastonbury	Elderly	110	12	1	0	0	0	11	0	0	0	1	1	13
New Algiers	Stamford	Family	12	0	0	0	0	0	0	0	0	0	0	0	0
Ninth Square Apts. (fka Residences at Ninth Square (The))	New Haven	Family	335	85	0	0	0	0	23	34	11	0	17	0	85
North End Gateway	Hartford	Family	57	1	4	0	0	0	0	3	2	0	0	0	5
Norwalk Elderly Apts.	Norwalk	Elderly	52												
Oak Knoll	Norwalk	Family	42	Not required	to report										
Oaks at Manchester Apartments	Manchester	Family	200	4	15	19	5	4	0	0	0	0	0	47	47
Ojakian Commons (fka Simsbury Spclty. Hsng.)	Simsbury	Family	48	1	0	0	0	0	1	0	0	0	0	0	1
Old Farms Crossing	Avon	Family	45	1	2	1	0	0	4	0	0	0	0	0	4
Old Middletown High School Apts.	Middletown	Elderly	65												
Old Talcott Mill (The)	Vernon	Family	83	5	7	1	0	0	8	3	1	1	0	0	13
Orchard Ridge	Berlin	Elderly	120	6	8	0	0	0	14	0	0	0	0	0	14
Palmer Square (fka Palmers Hill Apartments)	Stamford	Family	76	8	3	0	0	0	2	2	3	3	0	1	11
Parish Court	Fairfield	Elderly	100	8	0	0	0	0	0	0	0	0	0	8	8
Park Ridge Towers II	New Haven	Elderly	28	3	0	0	0	0	0	2	1	0	0	0	3
Park Ridge Twrs II-ITA	New Haven	Elderly	60	2	1	0	0	0	0	2	0	0	0	1	3
Park West Apartments	Vernon	Family	189	10	2	0	0	0	3	3	4	0	0	2	12
Peachtree Village	Avon	Elderly	103	4	6	0	0	0	9	0	0	0	0	1	12
Pine Tree Apartments	Fairfield	Family	50	4	0	0	0	0	0	0	0	0	0	1	10
		Elderly	157	23	1	0	0	0	8	7	0	9	0	0	24
Plaza on the Green	Waterbury		157		0	0	0	0	6	0	2	0	0	2	
Poquonnock Village	Groton	Elderly		10	0	0	0	0	6	0	2	0	0	2	10
Putnam Park	Hartford	Family	18	N () (
Quarry Knoll II	Greenwich	Elderly	40	Not required	•										
Quebec Square	Brooklyn	Family	57	Not required	to report										
Quinnipiac Terrace Phase 3 Rental (QT3)	New Haven	Family	33												
Quintard Manor	Stamford	Elderly	60	5	0	0	0	0	1	1	0	0	0	3	5
Redstone Gardens	Bristol	Family	132	9	7	4	0	0	4	4	7	4	0	1	20
Reliance House at Avery	Norwich	Supportive	4												
Renaissance Hill	New Haven	Family	43	Not required											
Renaissance Plaza	Bridgeport	Family	81	13	3	1	0	0	0	9	8	0	0	0	17
Retreat, The	Hartford	Elderly	100	18	3	0	0	0	14	6	0	0	0	1	21
Rippowam Manor	Stamford	Elderly	82	17	1	0	0	0	11	2	5	0	0	0	18
River Commons Apartments	Norwalk	Family	34	0	1	0	0	0	0	1	0	0	0	0	1
River Hollow	East Windsor	Family	120	1	8	4	1	2	8	2	3	2	1	0	16
River Ridge	Hamden	Family	62	2	3	0	0	0	0	1	0	2	0	2	5
River Run	New Haven	Elderly	140	8	1	0	0	0	3	1	4	1	0	0	9
Robert Giaimo House	Branford	Elderly	44												
Robeson Elderly Housing	New Haven	Elderly	22	Not required	to report										
Rocky Neck Village	East Lyme	Family	56	Under constr	uction										
Rolling Ridge Apartments	West Haven	Family	180	0	0	0	0	0	0	0	0	0	0	0	0

				Inco	me as a Perce	ent of Area M	edian Income	(AMI)			Race/E	Ethnicity			
Development	Municipality	Housing Type	# of Units	<25%	25%-50%	51%-80%	81%-100%	>100%	Non- Minority	African American	Hispanic /Latino	Other	Asian	Unknown	Total # of Reported Units
Sage Pond	Berlin	Elderly	84	3	6	0	0	0	8	0	1	0	0	0	9
Samuels Court	Danbury	Supportive	28	1	0	0	0	0	1	0	0	0	0	0	1
Saranor Apartments	Milford	Elderly	120	8	6	0	0	0	14	0	0	0	0	0	14
Sasco Creek Village	Westport	Family	54	4	0	0	0	0	2	2	0	0	0	0	4
Saye Brooke Village West	Old Saybrook	Elderly	14												
School Apts.	New Britain	Elderly	226	25	0	0	0	0	6	3	15	0	0	1	25
Schoolhouse Apartments	Waterbury	Elderly	213	20	0	0	0	0	7	2	4	7	0	0	20
Shepherd Park	Hartford	Elderly	373	26	2	0	0	0	4	5	18	0	1	0	28
Silver Pond Apts.	Wallingford	Elderly	160	7	9	0	0	0	16	0	0	0	0	0	16
Sleeping Giant Apts.	Vernon	Family	106	5	11	1	0	0	3	7	3	3	0	1	17
Smithfield Gardens	Seymour	Elderly	56	9	6	0	0	0	14	1	0	0	0	0	15
Soromundi Commons	Hartford	Supportive	48	11	0	0	0	0	0	8	1	0	0	2	11
Soundview Landing (fka Washington VIIg) Ph 2 - 4%	Norwalk	Family	42												
Soundview Landing (fka Washington VIIg) Ph 2 - 9%	Norwalk	Family	43												
Soundview Landing (fka Washington VIIg) Ph 3 - 4%	Norwalk	Family	58	Under const	ruction						1				
South Green	Middletown	Elderly	125	14	4	0	0	0	8	6	2	0	2	0	18
Southford Park	Waterbury	Family	212	6	5	5	0	0	1	7	7	1	0	0	16
Southwood Square I	Stamford	Family	149	5	1	0	0	0	1	0	2	0	0	3	6
Southwood Square-Ph 2	Stamford	Family	110	3	6	0	0	0	0	2	7	0	0	0	9
Southwood Square-Ph 3	Stamford	Family	56	2	2	0	0	0	0	3	0	1	0	0	4
Spencer Village I and II	Manchester	Elderly	80	1	0	0	0	0	0	0	1	0	0	0	1
St. Mary's Elderly	East Hartford	Elderly	56	Not required	to report										
St. Mary's Residence	New Britain	Family	51												
St. Maurice	Stamford	Elderly	30	Not required	to report										
St. Paul`s Flax Hill Co-op	Norwalk	Family	86	1	0	1	0	0	0	1	1	0	0	0	2
St. Stephen`s Townhouse	Branford	Family	7	0	0	0	0	0	0	0	0	0	0	0	0
Station Place	North Canaan	Family	37	Not required		-	-	-	-	-		-	-	-	
Steele Berger Apts. (fka Berger Building)	New Haven	Elderly	144	literioquirou											
Sterling Market Lofts	Bridgeport	Family	61	2	2	0	0	0	1	3	0	0	0	0	4
Stonebridge Apts.	Berlin	Elderly	110	1	14	0	0	0	15	0	0	0	0	0	15
Stonebridge II	Berlin	Elderly	84	3	7	0	0	0	10	0	0	0	0	0	10
Sue Ann Shay Place Apts. (fka My Sister`s Place)	Hartford	Supportive	34	11	0	0	0	0	0	0	2	0	0	9	10
Summer Brook Apts.	Southington	Family	180	5	17	0	0	0	11	0	6	2	1	2	22
Summitwoods	Norwich	Family	120	Not required			0				- U	-		-	
Summitwoods II	Norwich	Family	22	2	3	4	0	0	1	5	3	0	0	0	9
Sunrise Terrace	Danbury	Supportive	8	0	6	0	1	0	5	2	0	0	0	0	7
Sunset Ridge	New Haven	Family	312	7	38	2	0	0	2	13	28	1	1	2	47
Sycamore Place	Bridgeport	Elderly	118	1	50	2	0	0	2	13	20	1	1	2	+1
Taftville	Norwich	Family	17												
Theresa A. Rook			64	4	4	0	0	0	7	1	0	0	0	0	0
Thomas Merton Homes	Cromwell Bridgeport	Elderly	64 22	4	4	0	0	0	1	7	3	0	0	0	8
		Supportive Family	58	11	U	U	0	U		1	3	U	U	U	
Threadmill Apartments	Stonington	· ·		0	2	0	0	0	44	0	0	0	0	0	44
Torringford West Apartments	Torrington	Elderly	79	8	3	0	0	0	11	0	0	0	0	0	11
Torrington Pilots (part of McCall Foundation, The)	Torrington	Supportive	4	-		0		0	-			0			7
Tower II	Bridgeport	Elderly	137	6	1	0	0	0	0	1	6	0	0	0	7
Treadwell Commons	Hamden	Supportive	10												

				Inco	ne as a Perce	ent of Area Me	edian Income	(AMI)			Race/E	Ethnicity			
Development	Municipality	Housing Type	# of Units	<25%	25%-50%	51%-80%	81%-100%	>100%	Non- Minority	African American	Hispanic /Latino	Other	Asian	Unknown	Total # of Reported Units
Trinity Park Apts.	Stamford	Family	48	1	2	0	0	0	0	3	0	0	0	0	3
Trinity Rowe Apts. (fka Wm. T. Rowe Apts.)	New Haven	Family	104												
Union Street Co-op.	Manchester	Family	25												
Val Macri Supportive Housing	New Haven	Supportive	17	4	0	0	0	0	0	4	0	0	0	0	4
Valley Park Apartments	Torrington	Supportive	13												
Valley Supportive Housing	Ansonia & Derby	Supportive	20	5	1	0	0	0	2	3	0	0	0	1	6
Velvet Mill	Manchester	Family	210	0	15	48	8	2	53	9	10	1	0	0	73
Victoria Gardens	Waterford	Elderly	90	11	4	0	0	0	12	2	0	0	1	0	15
Village Apts.	Meriden	Family	22	4	0	0	0	0	0	0	2	0	0	2	4
Village at Hales Court (The)	Westport	Family	78	6	2	1	0	0	6	0	0	1	0	2	9
Village at Killingly, The (fka Robinwood)	Dayville	Family	116	7	3	0	0	0	8	1	1	0	0	0	10
Village at Yorkshire	Farmington	Elderly	91	11	6	0	0	0	14	3	0	0	0	0	17
Village Court	Norwich	Elderly	75	8	1	0	0	0	6	0	1	1	1	0	9
Watertown Crossing Village	Waterbury	Family	108	0	1	1	0	0	1	0	1	0	0	0	2
Watson Farm	South Windsor	Elderly	72	3	6	0	0	0	7	2	0	0	0	0	9
Wauregan Hotel (The)	Norwich	Family	70	8	10	0	0	0	12	2	4	0	0	0	18
Webster St. Mutual Housing	Hartford	Family	30												
Wequonnoc Village	Norwich	Elderly	98	12	1	0	0	0	13	0	0	0	0	0	13
Wescott, The (fka Newbury Commons)	Stamford	Family	261	Not required	to report										
West Village Apartments	New Haven	Family	127	Not required	to report										
Westport Rotary Centennial House	Westport	Supportive	6	0	0	0	0	0	0	0	0	0	0	0	0
Westwood (fka 58 Progress Dr. or Vidal Court)	Stamford	Family	95	10	0	0	0	0	7	0	2	0	0	1	10
Westwoods Apartments	Farmington	Family	34	4	2	1	0	0	0	2	3	2	0	0	7
Whalley Terrace Supportive Housing	New Haven	Supportive	22	2	0	0	0	0	2	0	0	0	0	0	2
Whispering Pines Phase II	Avon	Elderly	53	1	3	0	0	0	4	0	0	0	0	0	4
William H. Warner	Woodbridge	Elderly	30	0	2	0	0	0	2	0	0	0	0	0	2
Willow Arms	East Hartford	Elderly	96	2	1	0	0	0	1	0	1	0	1	0	3
Willow Creek Apartments Phase I	Hartford	Family	62	2	0	0	0	0	0	1	1	0	0	0	2
Willow Creek Apartments Phase II	Hartford	Family	43	2	2	0	0	0	1	3	0	0	0	0	4
Willowcrest Apts	Middletown	Family	151	1	3	5	1	0	4	1	4	0	0	1	10
Wilton Commons	Wilton	Elderly	51	3	3	0	0	0	5	0	0	0	0	1	6
Windward Apartments (The)	Bridgeport	Family	54	Under constr	uction										
Womens Center / CIL Properties	New London & Norwich	Supportive	4												
Woodland Hills Apts.	Torrington	Family	176	9	2	0	0	0	0	0	11	0	0	0	11
Woodside Village	Bloomfield	Elderly	177	14	4	0	0	0	2	12	4	0	0	0	18
Woodview Apartments	Watertown	Elderly	80	2	2	0	0	0	4	0	0	0	0	0	4
Woodward Cliffs	Norwalk	Family	6	0	1	0	0	0	1	0	0	0	0	0	1
Yale Street Commons	Bridgeport	Family	44	1	3	0	0	0	0	2	2	0	0	0	4
Zbikowski Park	Bristol	Family	<u>90</u>	1	1	0	0	0	1	0	<u>0</u>	0	<u>0</u>	1	2
	ı— —	I	24,757	1,158	787	297	74	43	892	427	465	82	38	455	2,359

Did not report

¹See SSHP Armstrong Court #85060D

				Inco	ne as a Perce	ent of Area Me	edian Income	(AMI)			Race/E	Ethnicity			l
Development	Municipality	Housing Type	# of Units	<25%	25%-50%	51%-80%	81%-100%	>100%	Non- Minority	African American	Hispanic /Latino	Other	Asian	Unknown	Total # of Reported Units
11 Erwin Place (fka Don B. Oquendo Co-Op)	New Britain	Family	6	Not required	to report										1
117 Wells (fka First Church Village)	Wethersfield	Elderly	75	60	15	0	0	0	64	4	4	1	2	0	75
213 Buckingham Street	Hartford	Family	24											İ	
24 Colony Street	Meriden	Family	63												
272 Cleveland Ave (fka Cleve. Ave Coop REO)	Hartford	Family	10	Not required	to report									1	
323 Fairfield Ave. at Bijou Square	Bridgeport	Family	84	Not required	to report									1	
333 State Street	Bridgeport	Family	65	Not required	to report										
451 Putnam Ave.(fka Shai LeVA)	Hamden	Supportive	17	15	0	0	0	0	3	9	2	1	0	0	15
54 Grand Street	Middletown	Family	3	3	0	0	0	0	2	1	0	0	0	0	3
Alfred E. Plant Elderly Housing	West Hartford	Elderly	137	123	9	0	0	0	110	17	0	2	3	0	132
American Legion Housing	Griswold	Supportive	18	13	2	0	0	0	13	1	1	0	0	0	15
Amston Village	Colchester	Elderly	32	13	18	1	0	0	30	1	1	0	0	0	32
Anvil Place (fka New Royal Bride)	New Britain	Elderly	28	10	10						· ·				
Arch Street Housing (aka Friendship Service Ctr)	New Britain	Supportive	20												
Areyto Apts. (fka Casa Bridgeport)	Bridgeport	Supportive	20	19	0	0	0	0	1	9	9	0	0	0	19
	Greenwich	Family	18	Under Redev		0	0	0	1	9	9	0	0	0	19
Armstrong Court Phase 1					•										
Armstrong Court Phase 2 Rehab	Greenwich	Family	42	Under Const	ruction										
ArtLoftWest	New Haven	Family	18							-					
Artspace Norwich	Norwich	Family	58	37	14	2	0	0	27	7	1	3	0	15	53
Artspace Windham	Windham	Family	48	22	17	4	0	0	15	3	25	0	0	0	43
Atlantic Park Apts.	Stamford	Supportive	27	26	0	0	0	0	5	9	3	0	0	9	26
Augustus Manor	Stamford	Elderly	105	Not required	· ·										
Avery Heights	Groton	Elderly	105	93	10	0	0	0	69	13	16	2	2	1	103
Barnum House	Bridgeport	Elderly	84	76	4	0	0	0	10	25	43	2	0	0	80
Bayview Towers	Stamford	Family	200	138	56	1	1	0	39	115	36	2	2	2	196
Beechwood Gardens	New Haven	Family	82	41	33	8	0	0	4	69	8	0	0	1	82
Berry Patch I	South Windsor	Elderly	102	51	49	0	0	0	88	9	3	0	0	0	100
Berry Patch II	South Windsor	Elderly	94	56	34	0	0	0	77	12	1	0	0	0	90
Bethel A M E	Norwalk	Family	10												
Beth-El Mutual Housing (aka Liberty Pointe)	Milford	Supportive	5	4	0	0	0	0	2	1	1	0	0	0	4
Bigelow Commons	Enfield	Family	471	Not required	to report										
Billings Forge Apartments	Hartford	Family	112												
Birch Meadow	Manchester	Elderly	100	43	52	4	0	0	76	16	5	1	0	1	99
Bloomfield Specialty Housing	Bloomfield	Family	38	Under Const	ruction										
Boulder Ridge	Canton	Elderly	98	44	52	0	0	0	92	2	2	0	0	0	96
Bradley Estates I	Meriden	Family	74	56	17	1	0	0	26	6	31	1	0	10	74
Bradley Estates II	Meriden	Family	42	26	16	0	0	0	19	2	19	1	0	1	42
Brick Row	Windham	Supportive	30	29	1	0	0	0	20	4	6	0	0	0	30
Bridgeport Elderly (fka 2400 North Avenue)	Bridgeport	Elderly	85	80	5	0	0	0	29	16	34	6	0	0	85
Brookfield Village	Brookfield	Family	48	14	31	2	0	0	13	4	7	0	0	23	47
Brookside Commons Apartments	East Hartford	Family	258	91	97	42	6	5	0	0	0	0	0	241	241
Brookside Commons Apartments Brookside Phase I (fka West Rock Phase I)	New Haven	Family	101	49	33	12	3	1	3	76	15	3	0	1	98
Brookside Village Apts.		Elderly	160	49 Not required	1	12	5	1		10	15	3	0	1	30
	Stonington			26	1	7	0	1	5	10	42	2	1	A	64
Brytania Square (fka Pinnacle Heights Ext.)	New Britain	Family	66	20	30	7	U	1	5	10	42	2	1	4	04
Burritt House	New Britain	Elderly	65		-			-		-	45	<u> </u>	-		
Byam Village	Waterbury	Family	46	36	9	0	0	0	20	8	16	0	0	1	45
Canterbury Gardens	New Haven	Supportive	34	19	8	5	1	0	4	15	9	0	5	0	33
Canton Specialty Housing	Canton	Family	40	10	26	2	0	0	32	4	0	0	1	1	38
Capitol Towers Apartments	Hartford	Elderly	144	134	7	0	0	0	99	18	9	10	1	4	141
Carmen Romano (fka Parnell Place)	North Haven	Elderly	103	35	64	1	0	0	88	8	4	0	0	0	100

				Inco	me as a Perce	ent of Area M	edian Income	(AMI)			Race/	Ethnicity			1
Development	Municipality	Housing Type	# of Units	<25%	25%-50%	51%-80%	81%-100%	>100%	Non- Minority	African American	Hispanic /Latino	Other	Asian	Unknown	Total # of Reported Units
Casa De Francisco	Hartford	Supportive	50	41	4	0	0	0	6	19	20	0	0	0	45
Casa Familia	New Haven	Family	30												
Casa Nueva	Hartford	Family	79	62	14	0	1	0	1	5	66	4	0	1	77
Cathedral Green	Hartford	Supportive	28												
Cedar Hill	New Haven	Supportive	25	23	0	0	0	0	4	9	4	0	0	6	23
Cedarwoods Apartments	Windham	Family	60	42	17	0	0	0	23	3	31	0	2	0	59
Center Street Apartments	Manchester	Supportive	20	17	2	0	0	0	14	3	1	0	1	0	19
Center Street Apartments II	Manchester	Supportive	20	14	5	0	0	0	8	3	7	0	0	1	19
Center Village	Glastonbury	Elderly	72	47	25	0	0	0	62	5	3	1	1	0	72
Chamberlain Heights	Meriden	Family	124												
Charles Street Apts. (fka Charles St. Place)	Meriden	Family	80	27	34	14	2	2	21	27	28	3	0	0	79
Cherry Street Lofts	Bridgeport	Family	157	13	116	22	1	0	15	99	2	5	2	29	152
Cheshire Hillside Vil. I	Cheshire	Elderly	50	38	11	0	0	1	32	0	0	0	0	18	50
Cheshire Village II	Cheshire	Elderly	50	44	5	0	0	0	39	0	0	0	0	10	49
Chestnut Grove	New Milford	Elderly	40	15	11	3	0	1	30	0	0	0	0	0	30
Cityscape Apts.	Hartford	Family	74	30	30	5	1	1	4	8	35	10	0	10	67
Clifford House	Bridgeport	Elderly	101	87	7	0	0	0	12	26	23	5	0	28	94
Clinton Commons	Bridgeport	Family	33	01	,	0			12	20	20		0	20	
Clocktower Mill	Manchester	Family	185	4	61	82	19		106	35	21	6	4	3	175
Colony (The)	Stamford	Supportive	29	28	0	0	0	0	5	7	4	1	0	11	28
Confield Apartments	Ellington	Family	29	14	78	87	18	12	0	0	4	0	0	209	209
Cosgrove Commons	Hartford		210	20	2	0	0	0	9	11	2	0	0	0	209
	Colchester	Supportive	112	20	70	11	2	1	88	8	7	0		0	107
Country Place		Family		-	40		4	4		-	7	-	4	-	-
Country Place II	Colchester	Family	82	15	40	14	4	4	63	6	1	0	1	0	77
Country Village Apartments	Waterbury	Family	232	N											
Countrywood at Enfield	Enfield	Family	208	Not required	1										
Countrywood at Vernon	Vernon	Family	148	19	81	36	5	0	0	0	0	0	0	141	141
Courtland Arms	New Britain	Family	24			-	-		10					-	
Crescent Apts. (fka Crescent Bldg.)	Bridgeport	Supportive	38	36	0	0	0	0	13	11	9	3	0	0	36
Crescent Crossings Phase 1-A	Bridgeport	Family	93	89	0	0	0	0	5	43	39	2	0	0	89
Crestwood Co-operative	Norwalk	Family	19	6	11	2	0	0	0	17	1	0	1	0	19
Crossroads of Enfield	Enfield	Family	90	Not required											
Danbury Commons	Danbury	Elderly	188	Not required	to report										
Danbury Tower	Danbury	Elderly	81	78	1	1	0	0	44	7	25	1	2	1	80
Deer Meadow	Bloomfield	Family	48	7	19	15	5	1	3	41	2	1	0	0	47
Deerfield Apartments	Windsor	Family	176	43	65	42	9	5	0	0	0	0	0	164	164
Deerfield Village	East Lyme	Family	100	8	57	30	3	1	79	3	11	3	3	0	99
Diamond Court (fka Diamond Court-REO)	Waterbury	Family	80	Not required	to report										
Dillon Place	Hartford	Family	65	17	39	8	0	0	2	20	35	3	0	4	64
Dutton Heights	Bristol	Family	84	54	25	0	0	0	30	7	41	0	0	1	79
Dye House Apartments	Manchester	Family	57	31	22	4	0	0	7	26	21	1	2	0	57
Eastgate II	Waterbury	Elderly	44	Not required	to report										
Easton Place	East Hartford	Family	50	17	23	6	0	0	1	23	18	1	0	3	46
Elias Howe Elderly Housing	Bridgeport	Elderly	37	29	3	0	1	0	2	12	18	0	0	1	33
Elizabeth Square	Norwich	Family	29												
Ella Grasso	Putnam	Elderly	72	51	17	1	0	0	66	0	3	0	0	0	69
Eno Farms (REO)	Simsbury	Family	50	5	33	12	0	0	20	28	0	2	0	0	50
Enterprise and Abbott Apts.	Waterbury	Elderly	187	Under Const	truction										
Executive Square House	Wethersfield	Elderly	240	207	23	1	0	0	161	37	23	6	0	4	231
Fair Street Apartments	Norwalk	Family	57												

				Inco	me as a Perce	ent of Area M	edian Income	(AMI)			Race/E	Ethnicity			4
Development	Municipality	Housing Type	# of Units	<25%	25%-50%	51%-80%	81%-100%	>100%	Non- Minority	African American	Hispanic /Latino	Other	Asian	Unknown	Total # o Reported Units
Fairfield Apts. (fka Fairfield Avenue)	Bridgeport	Supportive	34	32	0	0	0	0	7	15	8	0	2	0	32
Fairfield Ridge Apartments	Danbury	Family	58	22	26	8	1	1	30	26	0	1	1	0	58
Fairgate (fka Fairfield Court Revitalization)	Stamford	Family	90	64	17	6	2	0	6	56	20	5	0	2	89
Fellowship Commons Westville	New Haven	Supportive	18	16	2	0	0	0	8	2	8	0	0	0	18
Ferry Street	New Haven	Supportive	24	10	9	1	0	1	1	9	11	0	0	0	21
First Step / Sound Community Service	Groton & New London	Supportive	13												
Fitch Court	Windsor	Elderly	40	19	15	0	0	0	12	20	2	0	0	0	34
Florence Virtue	New Haven	Family	129	49	48	21	2	0	0	115	4	1	0	0	120
Foote Commons	Cheshire	Family	20	4	10	5	0	0	14	3	1	1	0	0	19
Francis Xavier Plaza	Waterbury	Supportive	20	15	2	1	0	0	4	10	4	0	0	0	18
Franklin, The (fka Park City Apts.)	Bridgeport	Supportive	48	43	3	0	0	0	4	27	15	0	0	0	46
Freshwater Pond	Enfield	Family	75	59	14	1	0	0	0	3	0	17	3	51	74
Friendship House	Stamford	Family	121	84	36	1	0	0	2	102	16	0	0	1	121
Frog Hollow Homes	Hartford	Family	26												
Frost Homestead	Waterbury	Family	63	29	25	8	0	0	12	19	31	0	0	0	62
Full Circle (fka Carter Court)	Glastonbury	Family	20					-							
Gateway at 570 (fka 570 State Street)	Bridgeport	Supportive	30	24	6	0	0	0	2	15	12	0	1	0	30
Geller Commons (fka Sanford Commons)	Hamden	Supportive	33	26	4	1	0	0	5	22	4	0	0	0	31
Glen (The)	Winsted	Elderly	49	29	15	1	0	0	27	0	0	0	0	18	45
Green Court	Middletown	Family	14	11	1	0	0	0	5	4	3	0	0	0	12
Greenbriar Hills Apartments	Watertown	Family	182	29	68	58	15	10	0	0	0	0	0	180	180
Griswold Hills	Newington	Family	128	30	41	33	13	7	55	32	23	14	0	0	124
Groton Estates	Groton	Family	340	21	120	109	44	24	0	0	0	0	0	318	318
Groton Pilots	Groton	Supportive	6	4	2	0	0	0	2	2	2	0	0	0	6
Hamden Specialty Housing	Hamden	Family	77	42	22	10	1	1	16	48	10	1	0	1	76
Hamilton Park Apartments	Norwich	Elderly	120	42	22	10	1	1	10	40	10	1	0	1	70
HANH RAD Group 1 (aka Katherine Harvey Terrace, Newhall Gdns, Prescott Bush Mall & Constance B. Motley)	New Haven	Elderly	144												
HANH RAD Group 2 (aka Fulton Park, Waverly Townhouses & Stanley Justice)	New Haven	Family	70												
Hanover Towers	Meriden	Elderly	100	94	4	0	0	0	23	6	65	0	0	4	98
Harbor Towers	Meriden	Elderly	202	189	8	0	0	0	69	12	105	1	0	10	197
Harrison Apartments	Bridgeport	Supportive	102	96	0	0	0	0	12	41	38	3	0	2	96
Hart Street Gardens	New Britain	Family	20	7	11	1	0	0	0	5	13	1	0	0	19
Hartford Preservation Portfolio	Hartford	Family	206	Under Cons	truction										
Hedgewood Apts.	Norwich	Family	100	27	43	20	4	2	27	21	42	3	0	3	96
Herbert T. Clark	Glastonbury	Elderly	25	17	5	0	0	0	19	0	1	0	0	2	22
Heritage Commons	Middletown	Elderly	89	16	34	21	3	0	0	0	0	0	0	74	74
Heritage Glen Apartments	Farmington	Family	68	46	15	4	1	0	39	7	6	10	4	0	66
Highwood Gardens	Hamden	Family	16	13	2	0	0	0	0	11	0	0	0	4	15
Highwood Square	Hamden	Family	27												
Hill to Downtown	New Haven	Family	30												
Hillcrest (fka Hillstead/Kelly Farm)	South Windsor	Elderly	88	41	44	0	0	0	75	8	2	0	0	0	85
Historic Asylum Hill	Hartford	Family	24												
Hollander Building	Hartford	Family	70	35	17	6	1	0	11	25	11	0	0	12	59
Homes at Pride Point (fka Bates Woods Apts.)	New London	Family	126	45	60	15	2	1	19	39	58	7	0	0	123
Homes at Progress Point (fka Briarcliff Apts.)	New London	Family	106	50	51	4	0	0	21	24	55	5	0	0	105
Howard Apartments	New Haven	Family	13	Not required		· · ·									
Hudson View Commons	Hartford	Supportive	28	27		0	0	0	5	6	13	3	0	0	27

				Inco	me as a Perce	nt of Area Me	edian Income	(AMI)			Race/E	Ethnicity			
Development	Municipality	Housing Type	# of Units	<25%	25%-50%	51%-80%	81%-100%	>100%	Non- Minority	African American	Hispanic /Latino	Other	Asian	Unknown	Total # of Reported Units
Hunter's Ridge	Farmington	Elderly	51	28	22	0	0	0	45	0	4	1	0	0	50
Huntington Place	Trumbull	Elderly	40	29	10	0	0	0	13	15	11	0	0	0	39
Huntington Towers	New London	Elderly	120	117	2	0	0	0	12	11	96	0	0	0	119
Huntington Woods	Bristol	Family	280	148	105	19	3	0	132	38	42	4	6	53	275
Indian Field Apartments	New Milford	Family	40	15	16	4	2	2	25	7	3	1	3	0	39
Industria Commons (fka Corbin Heights)	New Britain	Family	235	134	78	13	2	1	8	19	155	5	2	39	228
Jarvis Court	Fairfield	Supportive	8												
Jefferson Commons	New London	Supportive	12	11	1	0	0	0	4	3	3	2	0	0	12
John B. Sliney House	Branford	Elderly	38	29	9	0	0	0	35	0	1	0	1	1	38
Josephine Towers	Waterbury	Elderly	125	102	20	1	0	0	32	10	72	6	3	0	123
Kensington Square I Apts.	New Haven	Family	120	87	27	3	1	0	3	53	61	0	1	0	118
Kimberly Place	Danbury	Elderly	117	111	4	0	0	0	53	11	45	1	1	4	115
King George	New Haven	Family	58	18	24	6	1	0	4	19	10	5	10	1	49
	Windham	Family	110	45	49	14	0	0	39	0	68	1	0	0	108
<u> </u>	Winsted	Elderly	44	25	13	0	0	0	35	0	0	0	0	3	38
	Waterbury	Family	276	193	65	14	0	0	18	28	212	10	1	3	272
	Bridgeport	Elderly	102	95	6	0	0	0	15	27	55	3	1	0	101
	New Haven & West Haven	Supportive	5	3	1	0	0	0	2	2	0	0	0	0	4
	New Haven	Supportive	10	10	0	0	0	0	0	9	1	0	0	0	10
	New Haven	Family	27	Not required	-	0	0	0	0	3		0	0	0	10
-	Middletown	Supportive	40	40	0	0	0	0	24	14	2	0	0	0	40
			10	9	1	0	0	0	4	4	2	0	0	0	10
	Hartford	Supportive	21	2		2	0	0		4	2	4	0	0	20
	Clinton	Family		17	16			-	13						
	Norwich	Family	116		48	25	12	10	33	17	16	1	2	43	112
	Norwich	Family	121	9	57	28	12	14	43	11	8	2	4	52	120
	Norwich	Family	77	Under Const											<u> </u>
-	Vernon	Family	68	13	48	6	0	1	35	17	13	0	1	2	68
	Middletown	Elderly	45	22	14	0	0	1	31	1	1	0	0	4	37
	Hartford	Elderly	90	88	1	0	0	0	4	1	83	0	0	1	89
	Meriden	Family	32	27	5	0	0	0	12	1	12	0	0	7	32
	Stamford	Elderly	101	92	3	0	0	0	33	25	27	0	7	3	95
Maplewood Court	Bridgeport	Family	32	8	7	1	0	0	1	12	3	0	0	0	16
Market Square	Newington	Elderly	76												
Marshall Commons (fka Ludlow Place)	Stamford	Family	50												
Mary Seymour Place Apts.	Hartford	Supportive	30	28	0	0	0	0	4	14	8	0	0	2	28
Metro Green Residences (fka Metro Green Apts. II)	Stamford	Family	50	21	18	8	2	0	5	18	24	0	2	0	49
Middlesex Pilots	Middletown	Supportive	21	17	1	0	0	0	6	12	0	0	0	0	18
Milestone Apts. (fka Milestone at Stratford Avenue)	Bridgeport	Supportive	30	28	0	0	0	0	3	19	5	0	0	1	28
Mill at Killingly (The)	Killingly	Family	32												
Naubuc Green	Glastonbury	Elderly	110	93	16	0	0	0	93	5	0	0	6	5	109
New Algiers	Stamford	Family	12	11	1	0	0	0	1	5	2	0	0	4	12
Ninth Square Apts. (fka Residences at Ninth Square (T	New Haven	Family	335	334	0	0	0	0	69	160	56	1	48	0	334
North End Gateway	Hartford	Family	57	30	15	5	0	0	10	24	15	1	0	0	50
	Norwalk	Elderly	52	00	10	<u> </u>	, , , , , , , , , , , , , , , , , , ,	•	10		10				
	Norwalk	Family	42	Not required	to report										<u> </u>
	Manchester	Family	200	23	55	84	20	13	0	0	0	0	0	195	195
		· ·					20					-			
	Simsbury Avon	Family Family	48	40 13	8 25	0	0	0	37 26	5	4	2	0	2	48
Old Farms Crossing			45		1 /5	n		U	, 2h	. 6	. 4		6	1 0	44

Multifamily: CHFA Portfolio of Persons In Residence

				Inco	me as a Perce	ent of Area M	edian Income	(AMI)			Race/E	Ethnicity			l
Development	Municipality	Housing Type	# of Units	<25%	25%-50%	51%-80%	81%-100%	>100%	Non- Minority	African American	Hispanic /Latino	Other	Asian	Unknown	Total # of Reported Units
Old Talcott Mill (The)	Vernon	Family	83	36	33	8	2	0	44	25	9	1	0	0	79
Orchard Ridge	Berlin	Elderly	120	64	52	1	0	0	110	3	4	0	0	0	117
Palmer Square (fka Palmers Hill Apartments)	Stamford	Family	76	57	16	2	0	0	22	32	14	6	0	1	75
Parish Court	Fairfield	Elderly	100	100	0	0	0	0	0	0	0	0	0	100	100
Park Ridge Towers II	New Haven	Elderly	28	22	6	0	0	0	9	14	2	3	0	0	28
Park Ridge Twrs II-ITA	New Haven	Elderly	60	51	8	1	0	0	21	18	9	3	0	9	60
Park West Apartments	Vernon	Family	189	150	33	1	0	1	67	40	36	15	11	16	185
Peachtree Village	Avon	Elderly	103	57	44	0	0	0	92	3	2	0	3	1	101
Pine Tree Apartments	Fairfield	Family	50	34	12	4	0	0	33	7	0	7	1	2	50
Plaza on the Green	Waterbury	Elderly	157	147	9	0	0	0	60	25	0	63	2	6	156
Poquonnock Village	Groton	Elderly	114	93	18	1	0	0	73	12	17	3	1	6	112
Putnam Park	Hartford	Family	18												
Quarry Knoll II	Greenwich	Elderly	40	Not required	to report										
Quebec Square	Brooklyn	Family	57	Not required											
Quinnipiac Terrace Phase 3 Rental (QT3)	New Haven	Family	33												
Quintard Manor	Stamford	Elderly	60	56	1	0	0	0	7	34	12	0	1	3	57
Redstone Gardens	Bristol	Family	132	59	46	14	3	0	57	7	35	20	1	2	122
Reliance House at Avery	Norwich	Supportive	4				-	-						_	
Renaissance Hill	New Haven	Family	43	Not required	to report										
Renaissance Plaza	Bridgeport	Family	81	50	21	6	2	0	5	35	36	2	1	0	79
Retreat, The	Hartford	Elderly	100	69	22	0	0	0	59	23	7	0	0	2	91
Rippowam Manor	Stamford	Elderly	82	66	1	0	0	0	38	6	12	0	10	1	67
River Commons Apartments	Norwalk	Family	34	16	11	2	0	0	6	16	6	1	0	0	29
River Hollow	East Windsor	Family	120	10	51	35	11	4	74	15	19	11	1	0	120
River Ridge	Hamden	Family	62	19	33	7	2	0	13	37	7	2	0	2	61
River Run	New Haven	Elderly	140	129	6	0	0	0	68	16	48	2	1	0	135
			44	129	0	0	0	0	00	10	40	2	1	0	135
Robert Giaimo House Robeson Elderly Housing	Branford New Haven	Elderly	22	Not required	to report										
			56	<u> </u>											
Rocky Neck Village	East Lyme	Family		Under Cons	1	0	2	0		00		40	4	0	474
Rolling Ridge Apartments	West Haven	Family	180	89	71	9	2	0	30	98	32	10	1	0	171
Sage Pond	Berlin	Elderly	84	39	41	2	0	0	72	4	2	2	0	2	82
Samuels Court	Danbury	Supportive	28	26	2	0	0	0	13	7	8	0	0	0	28
Saranor Apartments	Milford	Elderly	120	76	37	0	0	0	102	4	6	0	1	0	113
Sasco Creek Village	Westport	Family	54	35	18	1	0	0	25	15	10	4	0	0	54
Saye Brooke Village West	Old Saybrook	Elderly	14											-	
School Apts.	New Britain	Elderly	226	208	13	0	0	0	92	36	88	1	1	3	221
Schoolhouse Apartments	Waterbury	Elderly	213	197	6	0	0	0	31	35	123	9	0	5	203
Shepherd Park	Hartford	Elderly	373	344	19	0	0	0	34	62	233	5	28	1	363
Silver Pond Apts.	Wallingford	Elderly	160	83	71	1	0	0	146	5	3	1	0	0	155
Sleeping Giant Apts.	Vernon	Family	106	39	48	9	2	1	41	18	24	12	2	2	99
Smithfield Gardens	Seymour	Elderly	56	31	20	0	0	0	49	2	0	0	0	0	51
Soromundi Commons	Hartford	Supportive	48	48	0	0	0	0	0	24	12	0	0	12	48
Soundview Landing (fka Washington VIIg) Ph 2 - 4%	Norwalk	Family	42												
Soundview Landing (fka Washington VIIg) Ph 2 - 9%	Norwalk	Family	43												
Soundview Landing (fka Washington VIIg) Ph 3 - 4%	Norwalk	Family	58	Under Cons	truction										
South Green	Middletown	Elderly	125	108	13	0	0	0	79	28	5	5	4	0	121
Southford Park	Waterbury	Family	212	95	67	38	7	2	38	35	110	23	0	3	209
Southwood Square I	Stamford	Family	149	116	27	1	0	0	5	77	49	3	0	10	144
Southwood Square-Ph 2	Stamford	Family	110	81	26	1	0	0	0	67	40	0	0	1	108
Southwood Square-Ph 3	Stamford	Family	56	34	16	2	0	0	1	30	16	3	0	2	52

Multifamily: CHFA Portfolio of Persons In Residence

				Inco	me as a Perce	ent of Area Me	edian Income	(AMI)			Race/I	Ethnicity			1
Development	Municipality	Housing Type	# of Units	<25%	25%-50%	51%-80%	81%-100%	>100%	Non- Minority	African American	Hispanic /Latino	Other	Asian	Unknown	Total # of Reported Units
Spencer Village I and II	Manchester	Elderly	80	68	3	0	0	0	56	6	9	0	0	0	71
St. Mary`s Elderly	East Hartford	Elderly	56	Not required	to report										
St. Mary's Residence	New Britain	Family	51												
St. Maurice	Stamford	Elderly	30	Not required	to report										
St. Paul`s Flax Hill Co-op	Norwalk	Family	86	51	21	4	0	0	10	30	30	1	0	5	76
St. Stephen's Townhouse	Branford	Family	7	1	2	3	1	0	2	5	0	0	0	0	7
Station Place	North Canaan	Family	37	Not required	to report										
Steele Berger Apts. (fka Berger Building)	New Haven	Elderly	144												
Sterling Market Lofts	Bridgeport	Family	61	33	19	7	1	0	31	24	4	1	0	0	60
Stonebridge Apts.	Berlin	Elderly	110	50	56	3	0	0	101	1	5	1	0	1	109
Stonebridge II	Berlin	Elderly	84	38	42	4	0	0	78	1	2	2	0	1	84
Sue Ann Shay Place Apts. (fka My Sister`s Place)	Hartford	Supportive	34	29	2	0	0	0	0	6	9	5	0	11	31
Summer Brook Apts.	Southington	Family	180	75	84	13	2	2	87	19	41	7	13	9	176
Summitwoods	Norwich	Family	120	Not required	-					-			-		-
Summitwoods II	Norwich	Family	22	8	7	6	0	0	6	8	5	2	0	0	21
Sunrise Terrace	Danbury	Supportive	8	0	7	0	1	0	6	2	0	0	0	0	8
Sunset Ridge	New Haven	Family	312	92	183	22	1	0	19	140	130	3	3	3	298
Sycamore Place	Bridgeport	Elderly	118					-				-	-	-	
Taftville	Norwich	Family	17												
Theresa A. Rook	Cromwell	Elderly	64	18	32	11	1	0	58	4	0	0	0	0	62
Thomas Merton Homes	Bridgeport	Supportive	22	20	0	0	0	0	1	12	7	0	0	0	20
Threadmill Apartments	Stonington	Family	58	20	0	0	0	0	1	12	,	0	0	0	20
Torringford West Apartments	Torrington	Elderly	79	64	14	0	0	0	73	1	0	3	1	0	78
Torrington Pilots (part of McCall Foundation, The)		Supportive	4	04	14	0	0	0	13	1	0		1	0	70
Tower II	Torrington	Elderly	137	129	6	0	0	0	3	20	110	1	0	1	135
Treadwell Commons	Bridgeport			129	6	0	0	0	3	20	110	1	0	1	135
	Hamden	Supportive	10						-	05					40
Trinity Park Apts.	Stamford	Family	48	31	14	3	0	0	0	25	23	0	0	0	48
Trinity Rowe Apts. (fka Wm. T. Rowe Apts.)	New Haven	Family	104												
Union Street Co-op.	Manchester	Family	25												
Val Macri Supportive Housing	New Haven	Supportive	17	14	0	0	0	0	1	9	3	0	0	1	14
Valley Park Apartments	Torrington	Supportive	13												
Valley Supportive Housing	Ansonia & Derby	Supportive	20	17	1	0	0	0	9	8	0	0	0	1	18
Velvet Mill	Manchester	Family	210	1	62	110	18	11	148	25	23	4	2	0	202
Victoria Gardens	Waterford	Elderly	90	56	34	0	0	0	69	15	4	1	1	0	90
Village Apts.	Meriden	Family	22	18	3	0	0	0	4	0	7	0	0	10	21
Village at Hales Court (The)	Westport	Family	78	58	17	3	0	0	47	10	5	9	2	5	78
Village at Killingly, The (fka Robinwood)	Dayville	Family	116	75	22	5	0	0	85	10	4	0	2	1	102
Village at Yorkshire	Farmington	Elderly	91	52	36	0	0	0	85	3	0	0	0	0	88
Village Court	Norwich	Elderly	75	66	9	0	0	0	54	6	3	6	5	1	75
Watertown Crossing Village	Waterbury	Family	108	27	39	35	6	1	8	51	48	1	0	0	108
Watson Farm	South Windsor	Elderly	72	40	31	0	0	0	57	8	6	0	0	0	71
Wauregan Hotel (The)	Norwich	Family	70	37	25	7	0	0	33	18	16	1	1	0	69
Webster St. Mutual Housing	Hartford	Family	30												
Wequonnoc Village	Norwich	Elderly	98	87	10	0	1	0	81	9	0	6	2	0	98
Wescott, The (fka Newbury Commons)	Stamford	Family	261	Not required	to report										
West Village Apartments	New Haven	Family	127	Not required	to report										
Westport Rotary Centennial House	Westport	Supportive	6	6	0	0	0	0	5	0	1	0	0	0	6
Westwood (fka 58 Progress Dr. or Vidal Court)	Stamford	Family	95	66	25	1	0	0	19	50	18	4	0	1	92
Westwoods Apartments	Farmington	Family	34	18	11	4	0	0	12	8	8	5	0	0	33
Whalley Terrace Supportive Housing	New Haven	Supportive	22	19	2	0	0	0	8	10	2	0	0	1	21

Multifamily: CHFA Portfolio of Persons In Residence

				Inco	me as a Perce	nt of Area M	edian Income	(AMI)			Race/E	Ethnicity			1
Development	Municipality	Housing Type	# of Units	<25%	25%-50%	51%-80%	81%-100%	>100%	Non- Minority	African American	Hispanic /Latino	Other	Asian	Unknown	Total # of Reported Units
Whispering Pines Phase II	Avon	Elderly	53	21	30	0	0	0	46	3	0	2	0	0	51
William H. Warner	Woodbridge	Elderly	30	26	4	0	0	0	24	6	0	0	0	0	30
Willow Arms	East Hartford	Elderly	96	81	14	0	0	0	38	15	37	0	5	0	95
Willow Creek Apartments Phase I	Hartford	Family	62	30	27	4	0	0	1	51	9	0	0	0	61
Willow Creek Apartments Phase II	Hartford	Family	43	13	26	2	0	0	5	28	7	0	1	0	41
Willowcrest Apts	Middletown	Family	151	61	59	22	3	0	49	50	32	12	1	1	145
Wilton Commons	Wilton	Elderly	51	31	19	0	0	0	45	2	0	0	0	3	50
Windward Apartments (The)	Bridgeport	Family	54	Under Cons	truction									1	
Womens Center / CIL Properties	New London & Norwich	Supportive	4											1	
Woodland Hills Apts.	Torrington	Family	176	138	36	1	0	0	16	7	145	6	1	0	175
Woodside Village	Bloomfield	Elderly	177	143	34	0	0	0	30	122	23	1	0	1	177
Woodview Apartments	Watertown	Elderly	80	63	16	0	0	0	72	2	0	3	0	2	79
Woodward Cliffs	Norwalk	Family	6	4	2	0	0	0	1	5	0	0	0	0	6
Yale Street Commons	Bridgeport	Family	44	19	21	2	0	0	1	14	26	1	0	0	42
Zbikowski Park	Bristol	Family	90	55	28	4	<u>0</u>	<u>0</u>	58	<u>13</u>	14	<u>0</u>	<u>1</u>	<u>1</u>	87
		•	24,757	11,305	5,284	1,484	292	156	6,812	4,179	4,421	523	267	2,319	18,521

Did not report

¹ See SSHP Armstrong Court #85060D

						Race/Eth	nicity			
Development	Municipality	Housing Type	# of Units	Non-Minority	African American	Hispanic/Latino	Other	Asian	Unknown	Total # of Reported Units
11 Erwin Place (fka Don B. Oquendo Co-Op)	New Britain	Family	6	Not required to re	port					
117 Wells (fka First Church Village)	Wethersfield	Elderly	75	64	36	33	4	5	4	146
213 Buckingham Street	Hartford	Family	24							
24 Colony Street	Meriden	Family	63							
272 Cleveland Ave (fka Cleve. Ave Coop REO)	Hartford	Family	10	Not required to re	port					
323 Fairfield Ave. at Bijou Square	Bridgeport	Family	84	Not required to re	port					
333 State Street	Bridgeport	Family	65	Not required to re	port					
451 Putnam Ave.(fka Shai LeVA)	Hamden	Supportive	17	Maintained by Th	ird-Party					
54 Grand Street	Middletown	Family	3	2	2	2	0	0	0	6
Alfred E. Plant Elderly Housing	West Hartford	Elderly	137	0	0	0	0	0	50	50
American Legion Housing	Griswold	Supportive	18	Maintained by Th	ird-Party					
Amston Village	Colchester	Elderly	32	19	1	1	0	0	0	21
Anvil Place (fka New Royal Bride)	New Britain	Elderly	28							
Arch Street Housing (aka Friendship Service Ctr)	New Britain	Supportive	21							
Areyto Apts. (fka Casa Bridgeport)	Bridgeport	Supportive	20	0	0	0	0	0	0	0
Armstrong Court Phase 1	Greenwich	Family	18	See SSHP Portfo	lio - Armstrong	-				-
Armstrong Court Phase 2 Rehab	Greenwich	Family	42	Under Construction					-	
ArtLoftWest	New Haven	Family	18							
Artspace Norwich	Norwich	Family	58	0	0	3	0	0	14	17
Artspace Windham	Windham	Family	48	13	6	6	0	2	0	27
Atlantic Park Apts.	Stamford	Supportive	27	Maintained by Th	-	0	0	2	0	21
	Stamford	Elderly	105							
Augustus Manor	Groton	·	105	Not required to re 49	11	14	1	3	2	80
Avery Heights Barnum House		Elderly	84	49	20	34	2	1	5	66
	Bridgeport	Elderly								
Bayview Towers	Stamford	Family	200	15	24	38	9	12	24	122
Beechwood Gardens	New Haven	Family	82	0	0	0	0	0	186	186
Berry Patch I	South Windsor	Elderly	102	85	10	17	9	4	7	132
Berry Patch II	South Windsor	Elderly	94	See Berry Patch	#04005M abo	ve				
Bethel A M E	Norwalk	Family	10							
Beth-El Mutual Housing (aka Liberty Pointe)	Milford	Supportive	5	Maintained by Th						
Bigelow Commons	Enfield	Family	471	Not required to re	port					
Billings Forge Apartments	Hartford	Family	112							
Birch Meadow	Manchester	Elderly	100	43	22	6	0	1	0	72
Bloomfield Specialty Housing	Bloomfield	Family	38	Under Constructi	on					
Boulder Ridge	Canton	Elderly	98	70	15	20	4	6	16	131
Bradley Estates I	Meriden	Family	74	35	20	53	0	0	0	108
Bradley Estates II	Meriden	Family	42	23	19	60	0	0	5	107
Brick Row	Windham	Supportive	30	74	11	63	0	0	3	151
Bridgeport Elderly (fka 2400 North Avenue)	Bridgeport	Elderly	85	20	65	63	2	3	12	165
Brookfield Village	Brookfield	Family	48	0	0	0	0	0	37	37
Brookside Commons Apartments	East Hartford	Family	258	0	0	0	0	0	0	0
Brookside Phase I (fka West Rock Phase I)	New Haven	Family	101	Maintained by Th	ird-Party					
Brookside Village Apts.	Stonington	Elderly	160	Not required to re	port					
Brytania Square (fka Pinnacle Heights Ext.)	New Britain	Family	66	4	12	94	3	0	1	114
Burritt House	New Britain	Elderly	65							
Byam Village	Waterbury	Family	46	15	18	30	0	0	2	65
Canterbury Gardens	New Haven	Supportive	34			a Liberty Pointe) #060		-		
Canton Specialty Housing	Canton	Family	40	23	2	0	0	1	10	36

						Race/Eth	nicity			
Development	Municipality	Housing Type	# of Units	Non-Minority	African American	Hispanic/Latino	Other	Asian	Unknown	Total # of Reported Units
Capitol Towers Apartments	Hartford	Elderly	144	2	7	20	0	0	0	29
Carmen Romano (fka Parnell Place)	North Haven	Elderly	103	30	6	10	0	0	10	56
Casa De Francisco	Hartford	Supportive	50	0	0	0	0	0	33	33
Casa Familia	New Haven	Family	30							
Casa Nueva	Hartford	Family	79	38	6	17	1	1	15	78
Cathedral Green	Hartford	Supportive	28							
Cedar Hill	New Haven	Supportive	25	0	0	0	0	0	33	33
Cedarwoods Apartments	Windham	Family	60	3	0	8	0	0	1	12
Center Street Apartments	Manchester	Supportive	20	0	0	1	0	0	0	1
Center Street Apartments II	Manchester	Supportive	20	Maintained by Th	hird-Party					
Center Village	Glastonbury	Elderly	72	166	39	60	2	9	90	366
Chamberlain Heights	Meriden	Family	124							
Charles Street Apts. (fka Charles St. Place)	Meriden	Family	80	3	5	8	0	0	6	22
Cherry Street Lofts	Bridgeport	Family	157	0	0	0	0	0	0	0
Cheshire Hillside Vil. I	Cheshire	Elderly	50	62	0	0	0	0	0	62
Cheshire Village II	Cheshire	Elderly	50	See Cheshire Hi	-	33M above				
Chestnut Grove	New Milford	Elderly	40	0	0	0	0	0	0	0
Cityscape Apts.	Hartford	Family	74	0	2	4	0	0	0	6
Clifford House	Bridgeport	Elderly	101	18	26	27	2	5	7	85
Clinton Commons	Bridgeport	Family	33	10	===		-			
Clocktower Mill	Manchester	Family	185	0	0	0	0	0	0	0
Colony (The)	Stamford	Supportive	29	Maintained by TI		0	0	0	0	0
Cornfield Apartments	Ellington	Family	216	0	0	0	0	0	12	12
Cosgrove Commons	Hartford	Supportive	210	Maintained by TI	-	0	0	0	12	12
Country Place	Colchester	Family	112	18	4	3	0	1	0	26
Country Place II	Colchester		82	12	1	3	0	1	0	17
Country Village Apartments	Waterbury	Family	232	12	1	5	0		0	17
	Enfield	Family		Not required to a						
Countrywood at Enfield		Family	208	Not required to r		0	0	0	20	20
Countrywood at Vernon	Vernon	Family	148	0	0	0	0	0	28	28
Courtland Arms	New Britain	Family	24							
Crescent Apts. (fka Crescent Bldg.)	Bridgeport	Supportive	38	Maintained by TI	-				-	
Crescent Crossings Phase 1-A	Bridgeport	Family	93	0	0	0	0	0	0	0
Crestwood Co-operative	Norwalk	Family	19	0	0	0	0	0	0	0
Crossroads of Enfield	Enfield	Family	90	Not required to r	•					
Danbury Commons	Danbury	Elderly	188	Not required to r						
Danbury Tower	Danbury	Elderly	81	32	4	11	1	1	0	49
Deer Meadow	Bloomfield	Family	48	7	35	10	0	0	0	52
Deerfield Apartments	Windsor	Family	176	0	0	0	0	0	0	0
Deerfield Village	East Lyme	Family	100	5	2	0	0	0	0	7
Diamond Court (fka Diamond Court-REO)	Waterbury	Family	80	Not required to r						
Dillon Place	Hartford	Family	65	0	22	14	0	0	2	38
Dutton Heights	Bristol	Family	84	30	12	22	0	0	1	65
Dye House Apartments	Manchester	Family	57	3	11	4	0	0	6	24
Eastgate II	Waterbury	Elderly	44	Not required to r	eport					
Easton Place	East Hartford	Family	50	2	19	16	0	0	0	37
Elias Howe Elderly Housing	Bridgeport	Elderly	37	0	3	5	0	0	0	8
Elizabeth Square	Norwich	Family	29							
Ella Grasso	Putnam	Elderly	72	11	0	1	1	0	0	13

						Race/Eth	nicity			
Development	Municipality	Housing Type	# of Units	Non-Minority	African American	Hispanic/Latino	Other	Asian	Unknown	Total # c Reporte Units
Eno Farms (REO)	Simsbury	Family	50	0	0	0	0	0	0	0
Enterprise and Abbott Apts.	Waterbury	Elderly	187	Under Constructi	ion					
xecutive Square House	Wethersfield	Elderly	240	53	9	7	0	0	1	70
air Street Apartments	Norwalk	Family	57							
Fairfield Apts. (fka Fairfield Avenue)	Bridgeport	Supportive	34	0	0	0	0	0	0	0
	Danbury	Family	58	75	33	168	0	3	110	389
airgate (fka Fairfield Court Revitalization)	Stamford	Family	90	141	266	170	11	8	23	619
Fellowship Commons Westville	New Haven	Supportive	18	11	3	0	0	0	3	17
Ferry Street	New Haven	Supportive	24	4	10	0	0	6	5	25
First Step / Sound Community Service	Groton & New London	Supportive	13							
· · ·	Windsor	Elderly	40	24	44	14	0	0	13	95
Florence Virtue	New Haven	Family	129	0	0	0	0	0	0	0
Foote Commons	Cheshire	Family	20	25	5	6	0	0	4	40
	Waterbury	Supportive	20	1	5	6	0	0	12	24
	Bridgeport	Supportive	48	Maintained by Th	-	0		0	12	27
	Enfield	Family	75	40	12	60	0	0	8	120
Friendship House	Stamford	Family	121	0	0	0	0	0	83	83
Frog Hollow Homes	Hartford	Family	26	0	0	0	0	0	03	03
Frost Homestead	Waterbury	Family	63	6	19	26	0	0	3	54
				0	19	20	0	0	3	54
Ull Circle (fka Carter Court)	Glastonbury	Family	20	-		0	0	0	-	0
	Bridgeport	Supportive	30	0	0	0	0	0	0	0
Geller Commons (fka Sanford Commons)	Hamden	Supportive	33	16	28	12	0	2	4	62
	Winsted	Elderly	49	3	2	1	0	0	0	6
Green Court	Middletown	Family	14	See 54 Grand St						
Greenbriar Hills Apartments	Watertown	Family	182	0	0	0	0	0	0	0
Griswold Hills	Newington	Family	128	68	54	45	0	3	31	201
Groton Estates	Groton	Family	340	0	0	0	0	0	0	0
Groton Pilots	Groton	Supportive	6	Maintained by Th	nird-Party					
lamden Specialty Housing	Hamden	Family	77	25	48	66	0	0	2	141
Hamilton Park Apartments	Norwich	Elderly	120							
HANH RAD Group 1 (aka Katherine Harvey Terrace, Newhall Gdns	New Haven	Elderly	144							
HANH RAD Group 2 (aka Fulton Park, Waverly Townhouses & Sta	New Haven	Family	70							
Hanover Towers	Meriden	Elderly	100	30	10	35	0	0	0	75
Harbor Towers	Meriden	Elderly	202	24	5	25	0	0	0	54
Harrison Apartments	Bridgeport	Supportive	102	Maintained by Th	nird-Party					
Hart Street Gardens	New Britain	Family	20	1	3	10	0	0	2	16
Hartford Preservation Portfolio	Hartford	Family	206	Under Constructi	ion	İ				
Hedgewood Apts.	Norwich	Family	100	0	0	0	0	0	0	0
Herbert T. Clark	Glastonbury	Elderly	25	12	0	1	0	0	0	13
Heritage Commons	Middletown	Elderly	89	0	0	0	0	0	0	0
Heritage Glen Apartments	Farmington	Family	68	0	0	0	0	0	0	0
lighwood Gardens	Hamden	Family	16	0	3	0	0	0	0	3
Highwood Square	Hamden	Family	27							
Hill to Downtown	New Haven	Family	30							
Hillcrest (fka Hillstead/Kelly Farm)	South Windsor	Elderly	88	70	6	5	5	2	8	96
Historic Asylum Hill	Hartford	Family	24				-	-		
Hollander Building	Hartford	Family	70	1	7	8	0	0	1	17
Homes at Pride Point (fka Bates Woods Apts.)	New London	Family	126			ka Briarliff Apts.) #090			· ·	

						Race/Eth	nicity			
Development	Municipality	Housing Type	# of Units	Non-Minority	African American	Hispanic/Latino	Other	Asian	Unknown	Total # o Reported Units
Homes at Progress Point (fka Briarcliff Apts.)	New London	Family	106	10	20	50	0	0	0	80
loward Apartments	New Haven	Family	13	Not required to re	eport					
Hudson View Commons	Hartford	Supportive	28	0	0	0	0	0	0	0
Hunter`s Ridge	Farmington	Elderly	51	60	2	5	0	0	3	70
Huntington Place	Trumbull	Elderly	40	5	7	7	0	0	4	23
Huntington Towers	New London	Elderly	120	0	0	0	0	0	0	0
Huntington Woods	Bristol	Family	280	1	1	3	0	0	0	5
Indian Field Apartments	New Milford	Family	40	63	9	7	6	1	40	126
ndustria Commons (fka Corbin Heights)	New Britain	Family	235	See Brytania Squ	uare (fka Pinnad	le Heights Ext.) #100	06M above			
Jarvis Court	Fairfield	Supportive	8							
Jefferson Commons	New London	Supportive	12	20	7	14	0	0	2	43
lohn B. Sliney House	Branford	Elderly	38	11	1	0	0	0	1	13
Josephine Towers	Waterbury	Elderly	125	35	29	59	1	0	0	124
Kensington Square I Apts.	New Haven	Family	120	20	203	249	6	6	89	573
Kimberly Place	Danbury	Elderly	117	20	4	245	0	1	12	64
King George	New Haven	Family	58	9	18	0	0	2	12	41
Kingswood Apts.	Windham	Family	110	34	16	147	0	1	0	198
Laurel Commons	Winsted	Elderly	44	0	0	0	0	0	45	45
Laurel Estates	Waterbury		276	0	0	20	0	0	43	43 20
aurelwood Place Apartments	· ·	Family		25	93	157	3	1		
	Bridgeport	Elderly	102			157	3	1	0	279
Leeway Scattered Sites (fka Leeway/CIL Properties)	New Haven & West Haven	Supportive	5	Maintained by Th						
Leeway Welton Apartments	New Haven	Supportive	10	Maintained by Th	•					
Legion Avenue Court	New Haven	Family	27	Not required to re						
Liberty Commons	Middletown	Supportive	40	11	9	1	0	0	0	21
iberty Gardens	Hartford	Supportive	10	Maintained by Th	-					
iberty Place	Clinton	Family	21	8	3	0	0	0	1	12
ofts at Ponemah Mills (The)	Norwich	Family	116	5	2	3	0	1	15	26
ofts at Ponemah Mills Phase 2 (The)	Norwich	Family	121	See Lofts at Pon	emah Mills (The	e) #14100M above				
_ofts at Ponemah Mills Phase 3 (The)	Norwich	Family	77	Under Constructi						
Loom City Lofts	Vernon	Family	68	75	22	36	3	8	45	189
Luther Ridge	Middletown	Elderly	45	10	0	0	0	1	0	11
M.D. Fox School	Hartford	Elderly	90	2	2	127	0	0	0	131
Maple Hill Apartments	Meriden	Family	32	8	4	15	0	0	0	27
Mapleview Towers	Stamford	Elderly	101	19	14	14	1	1	0	49
Maplewood Court	Bridgeport	Family	32	10	19	12	0	2	18	61
Market Square	Newington	Elderly	76							
Marshall Commons (fka Ludlow Place)	Stamford	Family	50							
Mary Seymour Place Apts.	Hartford	Supportive	30	0	0	0	0	0	0	0
Metro Green Residences (fka Metro Green Apts. II)	Stamford	Family	50	2	18	9	0	1	230	260
Middlesex Pilots	Middletown	Supportive	21	10	8	3	0	0	0	21
Ailestone Apts. (fka Milestone at Stratford Avenue)	Bridgeport	Supportive	30	0	0	0	0	0	0	0
Aill at Killingly (The)	Killingly	Family	32							
Naubuc Green	Glastonbury	Elderly	110	88	11	5	1	3	9	117
New Algiers	Stamford	Family	12	0	2	2	0	0	8	12
Ninth Square Apts. (fka Residences at Ninth Square (The))	New Haven	Family	335	4	48	9	0	0	0	61
North End Gateway	Hartford	Family	57	0	8	2	0	0	0	10
Norwalk Elderly Apts.	Norwalk	Elderly	52	, ,		_	Ŭ	Ű		.0
Dak Knoll	Norwalk	Family	42	Not required to re	oport					

						Race/Eth	nicity			
Development	Municipality	Housing Type	# of Units	Non-Minority	African American	Hispanic/Latino	Other	Asian	Unknown	Total # of Reported Units
Oaks at Manchester Apartments	Manchester	Family	200	0	0	0	0	0	0	0
Ojakian Commons (fka Simsbury Spclty. Hsng.)	Simsbury	Family	48	34	1	4	0	0	6	45
Old Farms Crossing	Avon	Family	45	50	4	2	0	4	7	67
Old Middletown High School Apts.	Middletown	Elderly	65							
Old Talcott Mill (The)	Vernon	Family	83	6	6	4	0	0	2	18
Orchard Ridge	Berlin	Elderly	120	130	8	20	0	2	6	166
Palmer Square (fka Palmers Hill Apartments)	Stamford	Family	76	73	217	168	3	9	9	479
Parish Court	Fairfield	Elderly	100							
Park Ridge Towers II	New Haven	Elderly	28	9	26	3	1	0	0	39
Park Ridge Twrs II-ITA	New Haven	Elderly	60	3	26	20	0	0	0	49
Park West Apartments	Vernon	Family	189	50	29	33	1	11	24	148
Peachtree Village	Avon	Elderly	103	94	6	7	3	4	10	124
Pine Tree Apartments	Fairfield	Family	50	32	13	2	0	2	21	70
Plaza on the Green	Waterbury	Elderly	157	21	27	86	5	1	0	140
Poquonnock Village	Groton	Elderly	114	86	19	31	1	4	2	143
Putnam Park	Hartford	Family	18			0.				
Quarry Knoll II	Greenwich	Elderly	40	Not required to re	eport					
Quebec Square	Brooklyn	Family	57	Not required to re						
Quinnipiac Terrace Phase 3 Rental (QT3)	New Haven	Family	33	Not required to h	epon					
Quintard Manor	Stamford	Elderly	60	126	220	35	81	5	0	467
Redstone Gardens	Bristol		132	0	0	0	0	0	0	467
		Family		0	0	0	0	0	0	0
Reliance House at Avery	Norwich	Supportive	4	Not an ended a						
Renaissance Hill	New Haven	Family	43	Not required to r				-		
Renaissance Plaza	Bridgeport	Family	81	0	0	4	0	0	4	8
Retreat, The	Hartford	Elderly	100				-		-	
Rippowam Manor	Stamford	Elderly	82	163	228	65	8	4	0	468
River Commons Apartments	Norwalk	Family	34	0	0	0	0	0	0	0
River Hollow	East Windsor	Family	120	0	0	0	0	0	0	0
River Ridge	Hamden	Family	62	28	35	0	0	5	2	70
River Run	New Haven	Elderly	140	88	35	44	22	0	47	236
Robert Giaimo House	Branford	Elderly	44							
Robeson Elderly Housing	New Haven	Elderly	22	Not required to re	eport					
Rocky Neck Village	East Lyme	Family	56	Under Construct	ion					
Rolling Ridge Apartments	West Haven	Family	180	0	0	0	0	0	0	0
Sage Pond	Berlin	Elderly	84	0	0	0	0	0	20	20
Samuels Court	Danbury	Supportive	28	27	20	35	0	4	3	89
Saranor Apartments	Milford	Elderly	120	0	0	0	0	0	132	132
Sasco Creek Village	Westport	Family	54	19	31	9	0	0	39	98
Saye Brooke Village West	Old Saybrook	Elderly	14							
School Apts.	New Britain	Elderly	226	36	41	99	0	0	0	176
Schoolhouse Apartments	Waterbury	Elderly	213	0	0	0	0	0	241	241
Shepherd Park	Hartford	Elderly	373	51	29	68	1	7	63	219
Silver Pond Apts.	Wallingford	Elderly	160	109	14	4	0	0	0	127
Sleeping Giant Apts.	Vernon	Family	106	0	0	0	0	0	0	0
Smithfield Gardens	Seymour	Elderly	56	15	0	1	0	0	0	16
Soromundi Commons	Hartford	Supportive	48	0	0	0	0	0	0	0
Soundview Landing (fka Washington VIIg) Ph 2 - 4%	Norwalk	Family	42	-	-			-	-	-
Soundview Landing (fka Washington VIIg) Ph 2 - 9%	Norwalk	Family	43							

						Race/Eth	nicity			
Development	Municipality	Housing Type	# of Units	Non-Minority	African American	Hispanic/Latino	Other	Asian	Unknown	Total # o Reported Units
Soundview Landing (fka Washington VIIg) Ph 3 - 4%	Norwalk	Family	58	Under Constructi	on					
South Green	Middletown	Elderly	125	58	17	6	0	0	10	91
Southford Park	Waterbury	Family	212	0	0	0	0	0	0	0
Southwood Square I	Stamford	Family	149	11	93	67	0	0	4	175
Southwood Square-Ph 2	Stamford	Family	110	See Southwood S	Square I #98020	OM above				
Southwood Square-Ph 3	Stamford	Family	56	See Southwood S	Square I #98020	0M above				
Spencer Village I and II	Manchester	Elderly	80	2	4	4	0	0	3	13
St. Mary`s Elderly	East Hartford	Elderly	56	Not required to re	eport					
St. Mary`s Residence	New Britain	Family	51							
St. Maurice	Stamford	Elderly	30	Not required to re	eport					
St. Paul`s Flax Hill Co-op	Norwalk	Family	86	12	30	30	1	0	2	75
St. Stephen`s Townhouse	Branford	Family	7	0	0	0	0	0	0	0
Station Place	North Canaan	Family	37	Not required to re	eport					
Steele Berger Apts. (fka Berger Building)	New Haven	Elderly	144							
Sterling Market Lofts	Bridgeport	Family	61	31	29	25	1	2	1	89
Stonebridge Apts.	Berlin	Elderly	110	144	8	15	7	2	0	176
Stonebridge II	Berlin	Elderly	84	See Stonebridge	-	-	•			
Sue Ann Shay Place Apts. (fka My Sister`s Place)	Hartford	Supportive	34	0	0	0	0	0	0	0
Summer Brook Apts.	Southington	Family	180	0	0	0	0	0	183	183
Summitwoods	Norwich	Family	120	Not required to re						
Summitwoods II	Norwich	Family	22	0	0	0	0	0	0	0
Sunrise Terrace	Danbury	Supportive	8	9	1	1	0	0	0	11
Sunset Ridge	New Haven	Family	312	0	0	0	0	0	19	19
Sycamore Place	Bridgeport	Elderly	118	0	0	0	0	0	19	19
Taftville	Norwich	Family	17							
Theresa A. Rook	Cromwell	Elderly	64	0	0	0	0	0	47	47
Thomas Merton Homes		Supportive	22	0	2	1	0	0	0	3
	Bridgeport		58	0	2		0	0	0	3
Threadmill Apartments	Stonington	Family	79	30	0	3	0	0	36	69
Forringford West Apartments	Torrington	Elderly		30	0	3	0	0	30	69
Torrington Pilots (part of McCall Foundation, The)	Torrington	Supportive	4	0	07	00			10	407
Fower II	Bridgeport	Elderly	137	6	27	83	2	0	19	137
Treadwell Commons	Hamden	Supportive	10	-		0			1	
Trinity Park Apts.	Stamford	Family	48	0	0	0	0	0	1	1
Trinity Rowe Apts. (fka Wm. T. Rowe Apts.)	New Haven	Family	104							
Union Street Co-op.	Manchester	Family	25	-			-	-		
/al Macri Supportive Housing	New Haven	Supportive	17	0	0	0	0	0	37	37
Valley Park Apartments	Torrington	Supportive	13							
Valley Supportive Housing	Ansonia & Derby	Supportive	20	0	0	1	0	0	0	1
/elvet Mill	Manchester	Family	210	0	0	0	0	0	0	0
/ictoria Gardens	Waterford	Elderly	90	45	22	5	0	2	3	77
/illage Apts.	Meriden	Family	22	12	6	20	0	0	0	38
/illage at Hales Court (The)	Westport	Family	78	75	24	8	0	2	68	177
/illage at Killingly, The (fka Robinwood)	Dayville	Family	116	51	11	8	3	0	2	75
Village at Yorkshire	Farmington	Elderly	91	95	10	15	5	6	20	151
/illage Court	Norwich	Elderly	75	60	10	10	1	4	3	88
Watertown Crossing Village	Waterbury	Family	108	0	0	0	0	0	0	0
Watson Farm	South Windsor	Elderly	72	76	12	15	4	3	7	117
Nauregan Hotel (The)	Norwich	Family	70	4	4	3	0	0	0	11

						Race/Eth	nnicity			
Development	Municipality	Housing Type	# of Units	Non-Minority	African American	Hispanic/Latino	Other	Asian	Unknown	Total # of Reported Units
Webster St. Mutual Housing	Hartford	Family	30							
Wequonnoc Village	Norwich	Elderly	98	61	13	14	2	3	3	96
Wescott, The (fka Newbury Commons)	Stamford	Family	261	Not required to r	eport					
West Village Apartments	New Haven	Family	127	Not required to r	eport					
Westport Rotary Centennial House	Westport	Supportive	6	Maintained by T	hird-Party				1	
Westwood (fka 58 Progress Dr. or Vidal Court)	Stamford	Family	95	Maintained by T	hird-Party					
Westwoods Apartments	Farmington	Family	34	10	5	10	2	4	2	33
Whalley Terrace Supportive Housing	New Haven	Supportive	22	1	1	1	0	0	0	3
Whispering Pines Phase II	Avon	Elderly	53	57	3	2	0	3	15	80
William H. Warner	Woodbridge	Elderly	30	0	0	0	0	0	41	41
Willow Arms	East Hartford	Elderly	96	26	27	39	0	6	3	101
Willow Creek Apartments Phase I	Hartford	Family	62	5	195	33	0	2	8	243
Willow Creek Apartments Phase II	Hartford	Family	43	See Willow Cree	ek Apartments P	hase I #18101M abo	ve			
Willowcrest Apts	Middletown	Family	151	0	0	0	0	0	0	0
Wilton Commons	Wilton	Elderly	51	4	1	2	0	0	0	7
Windward Apartments (The)	Bridgeport	Family	54	Under Construct	ion					
Womens Center / CIL Properties	New London & Norwich	Supportive	4							
Woodland Hills Apts.	Torrington	Family	176	0	0	0	0	0	176	176
Woodside Village	Bloomfield	Elderly	177	20	46	9	2	1	0	78
Woodview Apartments	Watertown	Elderly	80	101	0	4	0	0	15	120
Woodward Cliffs	Norwalk	Family	6	0	0	0	0	0	0	0
Yale Street Commons	Bridgeport	Family	44	10	22	20	1	1	16	70
Zbikowski Park	Bristol	Family	<u>90</u>	<u>194</u>	4	24	<u>0</u>	<u>0</u>	<u>0</u>	222
	1	1 1	24,757	4,662	3,312	3,644	235	212	2,851	14,916
Did Net Depart								1	1	

Did Not Report

				Inco	ne as a Perce	nt of Area Me	edian Income	(AMI)			Race/E	thnicity			
Development	Municipality	Housing Type	# of Units	<25%	25%-50%	51%-80%	81%-100%	>100%	Non- Minority	African American	Hispanic/L atino	Other	Asian	Unknown	Total # of Reported Units
J.J. O`Donnell Apts.	Ansonia	Elderly	40	10	0	0	0	0	9	1	0	0	0	0	10
Pompey Hollow	Ashford	Elderly	32												
Percival Heights	Berlin	Elderly	30	2	0	0	0	0	2	0	0	0	0	0	2
Marjorie Moore Village	Berlin	Elderly	40	3	3	0	0	0	6	0	0	0	0	0	6
Reynold`s Ridge	Bethel	Elderly	40												
Reynold`s Ridge	Bethel	Elderly	40												
Augustana/Bishop Curtis Homes	Bethel	Elderly	44	Not required t	o report										
Parkside Village I	Branford	Elderly	50	2	0	0	0	0	2	0	0	0	0	0	2
Parkside Village II	Branford	Elderly	40												
Ivy Street Apts.	Branford	Family	29												
Read Street	Bridgeport	Family	8	Not required t	o report										
Helms Housing	Bridgeport	Family	12	Not required t	o report										
D.J. Komanetsky	Bristol	Elderly	44	Not required t	to report										
Mountain Laurel Manor	Bristol	Elderly	40	1	0	0	0	0	1	0	0	0	0	0	1
Zbikowski Park Section 8	Bristol	Family	32	0	2	0	0	0	2	0	0	0	0	0	2
Brooks Quarry	Brookfield	Elderly	35	1	1	0	0	0	2	0	0	0	0	0	2
Twenty One	Canton	Elderly	40	5	1	0	0	0	6	0	0	0	0	0	6
Beachport	Cheshire	Elderly	48	0	0	0	0	0	0	0	0	0	0	0	0
Glenhaven	Clinton	Elderly	30	2	0	0	0	0	2	0	0	0	0	0	2
Dublin Village	Colchester	Elderly	24												
Dublin Village Annex	Colchester	Elderly	16												
Ponemah Village	Colchester	Elderly	30												
Kugeman Village	Cornwall	Family	18	1	0	0	0	0	1	0	0	0	0	0	1
Orchard Hill Estates II - 157	Coventry	Elderly	40	0	0	0	0	0	0	0	0	0	0	0	0
Orchard Hill Estates I - 123L	Coventry	Elderly	40	1	0	0	0	0	1	0	0	0	0	0	1
	Danbury	Family	30												
	Danbury	Family	9												
Glen Apartments	Danbury	Elderly	50												
	Danbury	Elderly	50												
Fairfield Ridge Rehab	Danbury	Family	25												
Coal Pit Hill	Danbury	Family	114												
Mill Ridge	Danbury	Family	106												
Mill Ridge Ext.	Danbury	Family	12												
Kirtland Commons	Deep River	Elderly	44	0	0	0	0	0	0	0	0	0	0	0	0
Cicia Manor	Derby	Elderly	43	3	0	0	0	0	2	1	0	0	0	0	3
Lakeview Apts.	Derby	Elderly	30	4	0	0	0	0	3	0	0	0	0	1	4
· · ·	Derby	Elderly	36	4	0	0	0	0	2	0	2	0	0	0	4
Bellwood Court	East Hamptor		30	1	0	0	0	0	1	0	0	0	0	0	1
	East Hamptor		40	4	0	0	0	0	4	0	0	0	0	0	4
	East Hartford		80	6	2	1	0	0	0	4	1	1	0	3	9
	East Hartford		102	5	0	0	0	0	0	4	1	0	0	0	5
	East Hartford		48	1	1	0	0	0	1	1	0	0	0	0	2
Faylor Apts.	East Lyme	Family	36	0	3	1	0	0	4	0	0	0	0	0	4
							5	5		, v	, °	5	Ŭ		

				Inco	ne as a Perce	ent of Area Me	edian Income	(AMI)			Race/E	thnicity			
Development	Municipality	Housing Type	# of Units	<25%	25%-50%	51%-80%	81%-100%	>100%	Non- Minority	African American	Hispanic/L atino	Other	Asian	Unknown	Total # of Reported Units
Park Hill	East Windsor	Elderly	30	2	1	0	0	0	3	0	0	0	0	0	3
Park Hill Ext.	East Windsor	Elderly	24	4	0	0	0	0	4	0	0	0	0	0	4
Park Hill Ext.	East Windsor	Elderly	30	4	0	0	0	0	4	0	0	0	0	0	4
Snipsic Village I	Ellington	Elderly	30	7	0	0	0	0	2	0	0	0	0	5	7
Snipsic Village II	Ellington	Elderly	12												
Ella Grasso Manor	Enfield	Elderly	40	2	0	0	0	0	2	0	0	0	0	0	2
Enfield Manor	Enfield	Elderly	50	5	1	0	0	0	6	0	0	0	0	0	6
Enfield Manor Ext	Enfield	Elderly	30	1	0	0	0	0	1	0	0	0	0	0	1
Windsor Court	Enfield	Elderly	20	3	0	0	0	0	3	0	0	0	0	0	3
Windsor Court Ext.	Enfield	Elderly	20	2	0	0	0	0	2	0	0	0	0	0	2
Woodside Park	Enfield	Elderly	40	7	0	0	0	0	7	0	0	0	0	0	7
Green Valley Village	Enfield	Family	84	3	4	0	0	0	5	0	1	0	0	1	7
Laurel Park	Enfield	Family	90	5	9	1	0	0	5	4	0	0	1	5	15
Pine Grove Manor, Inc.	Enfield	Family	8	Not required	to report										
Pleasant St Co-op	Enfield	Family	12	Not required	to report										
Essex Court	Essex	Elderly	36	0	0	0	0	0	0	0	0	0	0	0	0
Trefoil Court	Fairfield	Elderly	30	5	0	0	0	0	3	1	1	0	0	0	5
Forest Court	Farmington	Family	36	0	1	0	0	0	0	0	0	0	0	1	1
Maple Village	Farmington	Elderly	40	6	0	0	0	0	5	1	0	0	0	0	6
Hale Farm	Glastonbury	Family	3	0	0	0	0	0	0	0	0	0	0	0	0
Knox Lane Annex	Glastonbury	Elderly	40	7	2	0	0	0	5	2	1	0	0	1	9
Village Green	Glastonbury	Elderly	50	9	1	1	0	0	7	0	4	0	0	0	11
Cobbs Mill Crossing Cooperative	Glastonbury	Family	32	Not required	to report										
McKinney Terrace II	Greenwich	Elderly	51	1	0	0	0	0	0	1	0	0	0	0	1
Town Hall Annex	Greenwich	Family	28	2	0	1	0	0	3	0	0	0	0	0	3
Adams Garden Apts.	Greenwich	Family	80	1	2	0	0	0	0	1	2	0	0	0	3
Armstrong Court	Greenwich	Family	96	0	0	0	0	0	0	0	0	0	0	0	0
McKinney Terrace I (fka Manor at Byram)	Greenwich	Family	21	0	1	0	0	0	0	1	0	0	0	0	1
Hill House	Greenwich	Elderly	38	Not required	to report										
Ashland Manor	Griswold	Elderly	30												
McCluggage Manor	Griswold	Elderly	30												
Grasso Gardens I	Groton	Elderly	40												
Grasso Gardens II	Groton	Elderly	30												
Pequot Village I	Groton	Elderly	65												
Pequot Village II	Groton	Elderly	40												
Mystic River Homes	Groton	Elderly	51												
Good Cents 1 & 2	Hamden	Family	4	0	1	0	0	0	0	1	0	0	0	0	1
Mount Carmel Congregate Housing	Hamden	Elderly	30	Not required	ļ	-	-	-					-		
Centerville Village	Hamden	Elderly	40	1	0	0	0	0	0	1	0	0	0	0	1
Hamden Village	Hamden	Elderly	60	4	2	0	0	0	3	3	0	0	0	0	6
Hamden Village Ext.	Hamden	Elderly	50	3	0	0	0	0	0	3	0	0	0	0	3
Mount Carmel Elderly Housing	Hamden	Elderly	40	1	0	0	0	0	1	0	0	0	0	0	1
1721 Main Street LLC (fka Esquina Brillante)	Hartford	Family	8	Not required		-	-	-		-	-	-	-	-	

				Inco	me as a Perce	nt of Area Me	edian Income	(AMI)			Race/E	Ethnicity			1
Development	Municipality	Housing Type	# of Units	<25%	25%-50%	51%-80%	81%-100%	>100%	Non- Minority	African American	Hispanic/L atino	Other	Asian	Unknown	Total # of Reported Units
Amistad Court (fka Amistad Court Co-op)	Hartford	Family	14												
Sheldon Commons (fka Sheldon Coop I)	Hartford	Family	7												
Sheldon Commons (fka Sheldon Oak Coop II)	Hartford	Family	2												
Townley Street (aka Historic Townley Street)	Hartford	Family	28	0	0	0	0	0	0	0	0	0	0	0	0
Villa Coqui Apts.	Hartford	Family	13												
Wooster Street (fka Summers Square)	Hartford	Family	9												
Wolcott Place	Hartford	Family	18	0	0	0	0	0	0	0	0	0	0	0	0
Bowles Park (see Willow Creek)	Hartford	Family	410	Under redeve	lopment										
Westbrook Village (see Village at Park River)	Hartford	Family	360	Under redeve	elopment										
42 Vernon Street	Hartford	Family	9	3	1	0	0	0	0	0	3	0	0	1	4
655 Garden St.	Hartford	Family	4	0	0	0	0	0	0	0	0	0	0	0	0
Bristol Apts.	Hartford	Family	15												
Ed O`Neill House	Hartford	Family	27	0	0	0	0	0	0	0	0	0	0	0	0
Jackie Schaffer Apts.	Hartford	Family	10	0	0	0	0	0	0	0	0	0	0	0	0
Ward / Affleck	Hartford	Family	14												
Faith Manor	Hartford	Elderly	40	3	0	0	0	0	0	3	0	0	0	0	3
M.J. Caruso Gables	Hartford	Elderly	36	4	0	0	0	0	2	0	2	0	0	0	4
Harrington Place Cooperative	Hartford	Family	18	Not required		-	-	-	_	-	_	-			-
Rose Garden Cooperative	Hartford	Family	8	Not required											
96-98 Martin Street	Hartford	Family	6	0	0	0	0	0	0	0	0	0	0	0	0
Rehoboth Place	Hartford	Family	15	1	1	1	0	0	0	0	3	0	0	0	3
Park Terrace I	Hartford	Family	41				Ŭ			<u> </u>					
Stonecroft Village	Hebron	Elderly	25	0	0	0	0	0	0	0	0	0	0	0	0
Birchwood Terrace	Killingly	Elderly	40	2	1	0	0	0	1	1	1	0	0	0	3
Maple Courts	Killingly	Elderly	40	2	3	0	0	0	5	0	0	0	0	0	5
Maple Courts	Killingly	Elderly	40	4	1	0	0	0	5	0	0	0	0	0	5
King`s Corner Manor	Ledyard	Elderly	30	0	2	0	0	0	1	0	0	0	1	0	2
Bantam Falls	Litchfield	Elderly	36	0	1	0	0	0	1	0	0	0	0	0	1
Wells Run	Litchfield	Elderly	30	2	1	0	0	0	3	0	0	0	0	0	3
Tannery Brook Cooperative	Litchfield	Family	16	Not required		0	0	0	3	0	0	0	0	0	
March Community Residence	Manchester		4			0	0	0	0	0	0	0	0	0	0
Westhill Gardens		Family	37	-		0	0	0	0	0	0	0	0	0	0
	Manchester	Elderly		Not required											
Common Thread Cooperative	Manchester	Family		Not required	to report	0		0		0		0	0	0	
Wright`s Village	Mansfield	Elderly	30	5		0	0	-	5	0	1	0	0	0	6
Wright's Village	Mansfield	Elderly	10	0	1	0	0	0	1	0	0	0	0	0	1
Holinko Estates	Mansfield	Family	35	1	9	0	0	0	4	1	1	0	4	0	10
Florence S. Lord	Marlborough	Elderly	24	2	0	0	0	0	2	0	0	0	0	0	2
Johnson Farms	Meriden	Family	52												
New Horizons	Middlebury	Family	5	1	0	0	0	0	1	0	0	0	0	0	1
SugarLoaf Terrace	Middlefield	Elderly	30	1	0	0	0	0	1	0	0	0	0	0	1
Marino Manor	Middletown	Elderly	40												
Rockwood Acres	Middletown	Family	72												
Santangelo Circle	Middletown	Family	50												

		-		Inco	me as a Perce	ent of Area Me	edian Income	(AMI)			Race/E	Ethnicity			1
Development	Municipality	Housing Type	# of Units	<25%	25%-50%	51%-80%	81%-100%	>100%	Non- Minority	African American	Hispanic/L atino	Other	Asian	Unknown	Total # of Reported Units
Sunset Ridge	Middletown	Family	76												
Alberta Jagoe Commons	Milford	Elderly	40	2	2	0	0	0	4	0	0	0	0	0	4
C. McKeen Village	Milford	Elderly	25	1	0	0	0	0	0	1	0	0	0	0	1
C. McKeen Village	Milford	Elderly	40	3	0	0	0	0	2	1	0	0	0	0	3
DeMaio Gardens	Milford	Elderly	30	1	0	0	0	0	0	1	0	0	0	0	1
Fairway Acres	Monroe	Elderly	30	0	1	0	0	0	0	0	1	0	0	0	1
Freedom Village	Montville	Elderly	40												
Independence Village	Montville	Elderly	40												
Eldridge Elderly Housing	Morris	Elderly	20	0	0	0	0	0	0	0	0	0	0	0	0
Robert E. Hutt Cong	Naugatuck	Elderly	36	Not required	to report										
Oak Terrace	Naugatuck	Elderly	50	1	1	0	0	0	2	0	0	0	0	0	2
Oak Terrace Ext.	Naugatuck	Elderly	40	5	0	0	0	0	5	0	0	0	0	0	5
Oak Terrace Ext.	Naugatuck	Elderly	24	0	0	0	0	0	0	0	0	0	0	0	0
Oak Terrace Ext.	Naugatuck	Elderly	40	3	0	0	0	0	2	1	0	0	0	0	3
Oak Terrace Ext.	Naugatuck	Elderly	40	2	1	0	0	0	1	2	0	0	0	0	3
Beaver St. Apts. (aka St. Mary's Residence II)	New Britain	Family	20	Not required	to report	-	-			_	-	-			
Washington School	New Britain	Family	50	0	5	0	0	0	0	1	3	0	1	0	5
Security Manor	New Britain	Elderly	50		-										
Londonberry Gardens	New London	Family	86	5	10	6	0	0	1	7	13	0	0	0	21
George Washington Carver Housing	New London	Elderly	130	13	0	0	0	0	8	5	0	0	0	0	13
Gordon/Riozzi Courts	New London	Elderly	80	10	1	0	0	0	9	1	1	0	0	0	13
Cedar Village	Newington	Elderly	40	0	0	0	0	0	0	0	0	0	0	0	0
Keleher Park	Newington	Elderly	40	3	1	0	0	0	3	0	1	0	0	0	4
New Meadow Village	-	Elderly	26	0	0	0	0	0	0	0	0	0	0	0	0
Hillside Terrace	Newington North Branfor		30	1	1	0	0	0	1	0	0	0	0	1	2
			30	5	2	0	0	0	7	0	0	0	0	0	7
Hillside Terrace Ext.	North Branfor														
Wangum Village	North Canaan	-	40	4	1	0	0	0	5	0	0	0	0	0	5
Parkside Manor	North Haven	Elderly	40												
Temple Pines	North Haven	Elderly	30												
Marvin (The)	Norwalk	Elderly	50	Not required	1										
16 School St.	Norwalk	Family	34	1	3	0	0	0	1	2	0	0	1	0	4
Ludlow (Commons) Square Congregate	Norwalk	Elderly	44	Not required											
4-6 Arch St.	Norwalk	Family	8	0	0	0	0	0	0	0	0	0	0	0	0
Parkview South	Norwalk	Family	25	Not required											
J.F. Kennedy Apts.	Norwich	Family	40	5	1	0	0	0	3	2	0	0	0	1	6
Eastwood Court	Norwich	Elderly	25	1	0	0	0	0	1	0	0	0	0	0	1
Harry Schwartz Manor	Norwich	Elderly	48	0	0	0	0	0	0	0	0	0	0	0	0
Rosewood Manor	Norwich	Elderly	80	6	0	0	0	0	5	0	0	0	0	1	6
Rosewood Manor Ext.	Norwich	Elderly	30	3	1	0	0	0	4	0	0	0	0	0	4
Hillside Terrace	Norwich	Family	118	2	15	1	0	0	12	5	0	0	0	1	18
J.F. Kennedy Heights	Norwich	Family	64	2	3	1	0	0	4	0	1	1	0	0	6
Melrose Park	Norwich	Family	51	2	4	0	0	0	4	1	0	0	0	1	6
Sunset Park	Norwich	Family	53	0	3	1	0	0	4	0	0	0	0	0	4

				Inco	me as a Perce	nt of Area Me	edian Income	(AMI)			Race/E	thnicity			
Development	Municipality	Housing Type	# of Units	<25%	25%-50%	51%-80%	81%-100%	>100%	Non- Minority	African American	Hispanic/L atino	Other	Asian	Unknown	Total # of Reported Units
Hillside Apartments	Norwich	Family	26												
Rye Field Manor	Old Lyme	Elderly	39	0	3	0	0	0	3	0	0	0	0	0	3
Crestview Ridge	Oxford	Elderly	34	8	3	0	0	0	11	0	0	0	0	0	11
Sunny Acres	Plainfield	Elderly	40	6	0	0	0	0	6	0	0	0	0	0	6
Center View Manor	Plainville	Elderly	30	0	0	0	0	0	0	0	0	0	0	0	0
Sunset Village	Plainville	Elderly	40	4	2	0	0	0	5	0	0	1	0	0	6
Woodmoor Village	Plainville	Elderly	50	1	1	0	0	0	1	0	1	0	0	0	2
Gosinski Park	Plymouth	Elderly	30	0	0	0	0	0	0	0	0	0	0	0	0
Gosinski Park Ext.	Plymouth	Elderly	30	0	0	0	0	0	0	0	0	0	0	0	0
Quarry Heights	Portland	Elderly	50												
Quarry Heights Ext.	Portland	Elderly	20												
Lincoln Park	Preston	Elderly	40	4	4	0	0	0	7	0	0	0	0	1	8
Walter Crabtree Apts.	Putnam	Elderly	20	1	1	0	0	0	2	0	0	0	0	0	2
Wm. St. Onge Apts.	Putnam	Elderly	20	2	3	0	0	0	5	0	0	0	0	0	5
Robert Bulger Apts	Putnam	Elderly	27	2	0	0	0	0	2	0	0	0	0	0	2
Harold J. Murphy Apts.	Rocky Hill	Elderly	30	2	2	0	0	0	3	0	1	0	0	0	4
Rocky Hill Seniors	Rocky Hill	Elderly	40	6	0	0	0	0	5	0	1	0	0	0	6
Greenfield Village	Rocky Hill	Family	10	Not required	to report										
Castle Heights	Seymour	Family	31												
Hoffman Heights	Seymour	Family	5												
Smith Acres	Seymour	Family	19												
Smith Acres Ext	Seymour	Family	26												
Sharon Ridge	Sharon	Family	20	1	0	0	0	0	1	0	0	0	0	0	1
Helen Devaux Apartments	Shelton	Elderly	40	5	0	0	0	0	3	0	2	0	0	0	5
Sinsabaugh Heights	Shelton	Elderly	40	2	0	0	0	0	1	0	0	1	0	0	2
Sinsabaugh Heights II	Shelton	Elderly	40												
Murphy Apts.	Simsbury	Elderly	40												
Murphy Apts. Ext.	Simsbury	Elderly	30												
Flax Hill	South Windso		40	3	2	0	0	0	3	1	0	0	0	1	5
Wapping Mews	South Windso		30	3	1	0	0	0	3	0	0	1	0	0	4
Dicaprio Forgione Terrace	Southington	Elderly	40												
Gen. Pulaski Terrace	Southington	Elderly	40												
Lincoln Lewis Terrace	Southington	Elderly	40												
Zdunczyk Terrace	Southington	Elderly	40												
Zdunczyk Terrace Ext.	Southington	Elderly	20												
Shetucket Village	Sprague	Elderly	20												
Avery Park	Stafford	Elderly	40	0	0	0	0	0	0	0	0	0	0	0	0
Avery Park Ext.	Stafford	Elderly	40	2	0	0	0	0	2	0	0	0	0	0	2
Avery Park Ext.	Stafford	Elderly	30	3	1	0	0	0	2	0	0	0	0	2	4
Lawnhill Terrace	Stamford	Family	86	0	0	0	0	0	0	0	0	0	0	0	0
Oak Park	Stamford	Family	168	0	0	0	0	0	0	0	0	0	0	0	0
Atlantic, The	Stamford	Elderly	28	-	-	-		-			-		-	-	
Parkside Gables	Stamford	Family	69	4	4	0	0	0	0	4	4	0	0	0	8

				Inco	ne as a Perce	ent of Area Me	edian Income	(AMI)			Race/E	thnicity			
Development	Municipality	Housing Type	# of Units	<25%	25%-50%	51%-80%	81%-100%	>100%	Non- Minority	African American	Hispanic/L atino	Other	Asian	Unknown	Total # of Reported Units
E. K. Richmond Homes	Stonington	Elderly	50	5	3	0	0	0	8	0	0	0	0	0	8
E. K. Richmond Homes Ext.	Stonington	Elderly	10	0	0	0	0	0	0	0	0	0	0	0	0
Lucas Gardens	Stratford	Elderly	30	2	2	0	0	0	3	0	1	0	0	0	4
Lucas Gardens II	Stratford	Elderly	23	1	1	0	0	0	1	0	1	0	0	0	2
Shiloh Gardens	Stratford	Elderly	60	3	0	0	0	0	2	1	0	0	0	0	3
Meadowview Manor	Stratford	Family	100	0	2	0	0	0	1	1	0	0	0	0	2
Broder Place	Suffield	Elderly	20	2	0	0	0	0	0	0	0	0	0	2	2
Laurel Court	Suffield	Elderly	30	3	1	0	0	0	2	0	0	0	0	2	4
Maple Court	Suffield	Elderly	20	0	0	0	0	0	0	0	0	0	0	0	0
Green Manor	Thomaston	Elderly	30	0	0	0	0	0	0	0	0	0	0	0	0
Green Manor	Thomaston	Elderly	32	3	1	0	0	0	4	0	0	0	0	0	4
River Mill Village (fka Three Rows)	Thompson	Family	53												
Gladys Green Apts.	Thompson	Elderly	30												
Pineview Court	Thompson	Elderly	40												
Old Post Village	Tolland	Elderly	30	3	0	0	0	0	3	0	0	0	0	0	3
Sojourner House	Torrington	Family	14	Not required	to report										
Riverside School Cooperative	Torrington	Family	12	Not required											
Henry S. Stern Village	Trumbull	Elderly	36	Not required											
Stern Village	Trumbull	Elderly	50	6	0	0	0	0	6	0	0	0	0	0	6
Stern Village	Trumbull	Elderly	50	5	1	0	0	0	6	0	0	0	0	0	6
Stern Village	Trumbull	Elderly	58	5	1	0	0	0	5	1	0	0	0	0	6
Stern Village	Trumbull	Elderly	28	4	1	0	0	0	4	1	0	0	0	0	5
Westview Apts.	Vernon	Family	50	2	4	2	0	0	0	0	1	0	0	7	8
Pitkat Congregate Living Center	Vernon	Elderly	44	Not required		_	-	-		-		-			
Grove Court	Vernon	Elderly	24	4	0	0	0	0	4	0	0	0	0	0	4
Grove Court Ext.	Vernon	Elderly	30	4	0	0	0	0	3	0	1	0	0	0	4
Greenwood Manor	Voluntown	Elderly	20	0	0	0	0	0	0	0	0	0	0	0	0
East Side Terrace	Wallingford	Elderly	30	2	0	0	0	0	1	1	0	0	0	0	2
John P. Savage	Wallingford	Elderly	35	1	1	0	0	0	1	0	0	0	0	1	2
McGuire Court	Wallingford	Elderly	50	13	2	0	0	0	8	4	1	1	0	1	15
South Side Terrace	Wallingford	Elderly	40	6	1	1	0	0	6	2	0	0	0	0	8
McKenna Court	Wallingford	Elderly	30	3	0	0	0	0	1	1	0	0	1	0	3
Ulbrich Heights	Wallingford	Family	88	5	2	0	0	0	6	1	0	0	0	0	7
Ulbrich Heights Ext.	Wallingford	Family	44	0	0	0	0	0	0	0	0	0	0	0	0
Dodge Farms	-	Family	14	1	1	0	0	0	2	0	0	0	0	0	2
Liberty Hall Apts.	Washington Waterbury	Family	14	-	1	0	0	0	2	0	5	0	0	0	-
Cherry St Cooperative	Waterbury	Family	6	Not required	o report										
Dottie Dewar Cooperative	Waterbury	Family	12	Not required											
Hillside View		Family	12												
Lawrence Crest Co-op	Waterbury Waterbury	Family		Not required											
Nilsa Marrero	· ·			Not required											
	Waterbury	Family	18	Not required											
Sunset Ridge	Waterbury	Family	18	Not required											
Unity Square	Waterbury	Family	18	Not required	o report										

				Inco	me as a Perce	nt of Area Me	edian Income	(AMI)			Race/E	thnicity			
Development	Municipality	Housing Type	# of Units	<25%	25%-50%	51%-80%	81%-100%	>100%	Non- Minority	African American	Hispanic/L atino	Other	Asian	Unknown	Total # of Reported Units
Windy Lane	Waterbury	Family	18	Not required	to report										
Buckingham Terrace	Watertown	Elderly	40												
Country Ridge	Watertown	Elderly	40												
Truman Terrace	Watertown	Elderly	40												
Brace Dale Cooperative	West Hartford	Family	4	Not required	to report										
Flagg Road	West Hartford	Family	10	Not required	to report										
Worthington Manor	Westbrook	Elderly	32	1	0	0	0	0	1	0	0	0	0	0	1
Patchogue Place Cooperative	Westbrook	Family	12	Not required	to report										
Canal Park	Westport	Elderly	50	3	0	0	0	0	2	0	1	0	0	0	3
Adams Apts.	Wethersfield	Elderly	29	9	0	0	0	0	5	1	2	1	0	0	9
Comhall Community Room	Wethersfield	Elderly	1	0	0	0	0	0	0	0	0	0	0	0	0
Harvey R. Fuller	Wethersfield	Elderly	32	0	0	0	0	0	0	0	0	0	0	0	0
James Devlin Court	Wethersfield	Elderly	50	3	1	0	0	0	2	0	2	0	0	0	4
Highvue Terrace	Wethersfield	Family	28	2	0	0	0	0	2	0	0	0	0	0	2
Jonathan Trumbull Terrace	Windham	Elderly	40	Condemned	property										
Rev. Honan Terrace	Windham	Elderly	50												
Hevrin Terrace	Windham	Family	90	4	2	0	0	0	1	1	4	0	0	0	6
Marcella Eastman Curran Terrace	Windham	Family	78	3	3	2	0	1	2	1	6	0	0	0	9
Terry Court	Windham	Family	68	3	1	0	0	0	1	1	2	0	0	0	4
Union St. Cooperative, Inc	Windham	Family	7	Not required	to report										
Millbrook Village	Windsor	Elderly	60	8	0	0	0	0	3	4	1	0	0	0	8
Shad Run Terrace	Windsor	Elderly	30	1	0	0	0	0	0	1	0	0	0	0	1
Shad Run Terrace Ext.	Windsor	Elderly	22	3	0	0	0	0	1	2	0	0	0	0	3
Southwest Terrace Apts.	Windsor Lock	Elderly	40	2	2	1	0	0	5	0	0	0	0	0	5
New Roxbury Village	Woodstock	Elderly	24	<u>3</u>	<u>0</u>	<u>0</u>	<u>0</u>	<u>0</u>	<u>3</u>	<u>0</u>	<u>0</u>	<u>0</u>	<u>0</u>	<u>0</u>	<u>3</u>
			10,962	440	176	21	0	1	412	94	76	7	9	40	638

Did not report

				Incor	ne as a Perce	ent of Area Mo	edian Income	(AMI)			Race/I	Ethnicity			
Development	Municipality	Housing Type	# of Units	<25%	25%-50%	51%-80%	81%-100%	>100%	Non- Minority	African American	Hispanic/ Latino	Other	Asian	Unknown	Total # of Reported Units
J.J. O`Donnell Apts.	Ansonia	Elderly	40	37	1	1	0	0	25	4	8	1	1	0	39
Pompey Hollow	Ashford	Elderly	32												
Percival Heights	Berlin	Elderly	30	25	5	0	0	0	30	0	0	0	0	0	30
Marjorie Moore Village	Berlin	Elderly	40	35	5	0	0	0	40	0	0	0	0	0	40
Reynold`s Ridge	Bethel	Elderly	40												
Reynold`s Ridge	Bethel	Elderly	40												
Augustana/Bishop Curtis Homes	Bethel	Elderly	44	Not required t	o report										
Parkside Village I	Branford	Elderly	50	36	2	0	0	0	37	1	0	0	0	0	38
Parkside Village II	Branford	Elderly	40												
Ivy Street Apts.	Branford	Family	29												
Read Street	Bridgeport	Family	8	Not required t	o report										
Helms Housing	Bridgeport	Family	12	Not required t	o report										
D.J. Komanetsky	Bristol	Elderly	44	Not required t	o report										
	Bristol	Elderly	40	36	3	0	0	0	35	1	1	0	1	1	39
Zbikowski Park Section 8	Bristol	Family	32	23	6	1	1	1	28	4	0	0	0	0	32
Brooks Quarry	Brookfield	Elderly	35	26	6	0	0	0	32	0	0	0	0	0	32
Twenty One	Canton	Elderly	40	36	3	0	0	0	38	0	1	0	0	0	39
Beachport	Cheshire	Elderly	48	34	11	0	0	0	38	1	5	0	1	0	45
	Clinton	Elderly	30	28	2	0	0	0	30	0	0	0	0	0	30
Dublin Village	Colchester	Elderly	24		_		<u> </u>				, , , , , , , , , , , , , , , , , , ,				
Dublin Village Annex	Colchester	Elderly	16												
Ponemah Village	Colchester	Elderly	30												
Kugeman Village	Cornwall	Family	18	9	8	1	0	0	18	0	0	0	0	0	18
Orchard Hill Estates II - 157	Coventry	Elderly	40	29	11	0	0	0	39	0	1	0	0	0	40
Orchard Hill Estates I - 123L	Coventry	Elderly	40	32	7	1	0	0	35	1	1	3	0	0	40
Fairfield Ridge / Mill Ridge	Danbury	Family	30	52	1	1	0	0		1		5	0	0	
Godfrey, The	Danbury	Family	9												
Glen Apartments	Danbury	Elderly	50												
Glen Apartments	Danbury	Elderly	50												
Fairfield Ridge Rehab	Danbury	Family	25												
Coal Pit Hill	Danbury	Family	114												
Mill Ridge	Danbury	Family	106												
Mill Ridge Ext.	Danbury	Family	100												
Kirtland Commons	Deep River	Elderly	44	36	8	0	0	0	44	0	0	0	0	0	44
Cicia Manor		-	44	30	5	0	0	0	23	6	7	0		0	
	Derby	Elderly	43 30	32 25	5 4	0	0	0	23	0	2		1 0	2	37 29
Lakeview Apts.	Derby	Elderly			-	-	-			-	++	0			
	Derby	Elderly	36	31	2	0	0	0	25	5	3	0	0	0	33
	East Hampton	Elderly	30	19	9	0	0	0	28	0	0	0	0	0	28
	East Hampton	Elderly	40	35	4	0	0	0	35	0	1	3	0	0	39
-	East Hartford	Family	80	21	10	7	0	0	6	18	9	1	0	4	38
	East Hartford	Family	102	43	10	2	1	0	6	19	31	0	0	0	56
Veteran Terrace Ext.	East Hartford	Family	48	33	14	0	0	0	7	13	27	0	0	0	47
Faylor Apts.	East Lyme	Family	36	1	15	15	4	1	30	2	4	0	0	0	36

				Inco	ne as a Perce	ent of Area Me	edian Income	(AMI)			Race/	Ethnicity			
Development	Municipality	Housing Type	# of Units	<25%	25%-50%	51%-80%	81%-100%	>100%	Non- Minority	African American	Hispanic/ Latino	Other	Asian	Unknown	Total # of Reported Units
Park Hill	East Windsor	Elderly	30	27	3	0	0	0	29	0	1	0	0	0	30
Park Hill Ext.	East Windsor	Elderly	24	18	4	0	0	0	21	0	1	0	0	0	22
Park Hill Ext.	East Windsor	Elderly	30	27	3	0	0	0	27	1	2	0	0	0	30
Snipsic Village I	Ellington	Elderly	30	25	4	0	0	0	16	0	0	0	0	13	29
Snipsic Village II	Ellington	Elderly	12												
Ella Grasso Manor	Enfield	Elderly	40	37	3	0	0	0	37	2	0	0	0	1	40
Enfield Manor	Enfield	Elderly	50	42	2	0	0	0	43	1	0	0	0	0	44
Enfield Manor Ext	Enfield	Elderly	30	30	0	0	0	0	28	1	0	0	0	1	30
Windsor Court	Enfield	Elderly	20	17	1	0	0	0	18	0	0	0	0	0	18
Windsor Court Ext.	Enfield	Elderly	20	16	3	0	0	0	18	0	0	0	0	1	19
Woodside Park	Enfield	Elderly	40	38	2	0	0	0	38	2	0	0	0	0	40
Green Valley Village	Enfield	Family	84	39	37	4	0	0	66	6	2	3	0	3	80
Laurel Park	Enfield	Family	90	38	43	3	0	0	53	17	0	4	3	7	84
Pine Grove Manor, Inc.	Enfield	Family	8	Not required t	o report										
Pleasant St Co-op	Enfield	Family	12	Not required t	o report										
Essex Court	Essex	Elderly	36	33	2	0	0	0	35	0	0	0	0	0	35
Trefoil Court	Fairfield	Elderly	30	26	4	0	0	0	24	2	2	1	1	0	30
Forest Court	Farmington	Family	36	28	7	0	0	0	27	3	1	1	2	1	35
Maple Village	Farmington	Elderly	40	35	2	0	0	0	30	3	1	2	1	0	37
Hale Farm	Glastonbury	Family	3	1	2	0	0	0	1	0	2	0	0	0	3
Knox Lane Annex	Glastonbury	Elderly	40	32	6	1	0	0	30	2	6	0	0	1	39
Village Green	Glastonbury	Elderly	50	40	8	1	0	0	41	0	7	0	0	1	49
Cobbs Mill Crossing Cooperative	Glastonbury	Family	32	Not required t	to report										
McKinney Terrace II	Greenwich	Elderly	51	40	11	0	0	0	36	8	5	0	2	0	51
Town Hall Annex	Greenwich	Family	28	23	2	3	0	0	9	4	13	1	1	0	28
Adams Garden Apts.	Greenwich	Family	80	38	36	6	0	0	11	20	42	0	7	0	80
Armstrong Court	Greenwich	Family	96	49	26	7	0	0	10	22	43	1	6	0	82
McKinney Terrace I (fka Manor at Byram)	Greenwich	Family	21	2	11	7	1	0	5	7	6	0	3	0	21
Hill House	Greenwich	Elderly	38	Not required t	to report										
Ashland Manor	Griswold	Elderly	30												
McCluggage Manor	Griswold	Elderly	30												
Grasso Gardens I	Groton	Elderly	40												
Grasso Gardens II	Groton	Elderly	30												
Pequot Village I	Groton	Elderly	65												
Pequot Village II	Groton	Elderly	40												
Mystic River Homes	Groton	Elderly	51												
Good Cents 1 & 2	Hamden	Family	4	0	3	1	0	0	1	3	0	0	0	0	4
Mount Carmel Congregate Housing	Hamden	Elderly	30	Not required t	to report				İ	İ			İ		
Centerville Village	Hamden	Elderly	40	33	6	0	0	0	27	12	0	0	0	0	39
Hamden Village	Hamden	Elderly	60	47	11	0	0	0	33	23	0	1	1	0	58
Hamden Village Ext.	Hamden	Elderly	50	46	3	0	0	0	28	21	0	0	0	0	49
Mount Carmel Elderly Housing	Hamden	Elderly	40	31	4	0	0	0	32	3	0	0	0	0	35
1721 Main Street LLC (fka Esquina Brillante)	Hartford	Family	8	Not required t	to report										

				Incor	ne as a Perce	ent of Area Me	edian Income	(AMI)			Race/I	Ethnicity			
Development	Municipality	Housing Type	# of Units	<25%	25%-50%	51%-80%	81%-100%	>100%	Non- Minority	African American	Hispanic/ Latino	Other	Asian	Unknown	Total # of Reported Units
Amistad Court (fka Amistad Court Co-op)	Hartford	Family	14												
Sheldon Commons (fka Sheldon Coop I)	Hartford	Family	7												
Sheldon Commons (fka Sheldon Oak Coop II)	Hartford	Family	2												
Townley Street (aka Historic Townley Street)	Hartford	Family	28	11	17	0	0	0	0	18	9	0	0	1	28
Villa Coqui Apts.	Hartford	Family	13												
Wooster Street (fka Summers Square)	Hartford	Family	9												
Wolcott Place	Hartford	Family	18	14	3	0	0	0	0	5	12	0	0	0	17
Bowles Park (see Willow Creek)	Hartford	Family	410	Under redeve	lopment										
Westbrook Village (see Village at Park River)	Hartford	Family	360	Under redeve	lopment										
42 Vernon Street	Hartford	Family	9	7	2	0	0	0	0	0	8	0	0	1	9
655 Garden St.	Hartford	Family	4	2	2	0	0	0	0	3	1	0	0	0	4
Bristol Apts.	Hartford	Family	15												
Ed O`Neill House	Hartford	Family	27	13	12	1	0	0	0	5	21	0	0	0	26
Jackie Schaffer Apts.	Hartford	Family	10	7	3	0	0	0	0	9	1	0	0	0	10
Ward / Affleck	Hartford	Family	14												
Faith Manor	Hartford	Elderly	40	29	6	0	0	0	0	22	12	1	0	0	35
M.J. Caruso Gables	Hartford	Elderly	36	29	6	0	0	0	13	6	16	0	0	0	35
Harrington Place Cooperative	Hartford	Family	18	Not required t	to report										
Rose Garden Cooperative	Hartford	Family	8	Not required t											
96-98 Martin Street	Hartford	Family	6	2	1	0	0	0	0	2	1	0	0	0	3
Rehoboth Place	Hartford	Family	15	4	4	4	0	0	0	6	6	0	0	0	12
Park Terrace I	Hartford	Family	41												
Stonecroft Village	Hebron	Elderly	25	21	4	0	0	0	24	0	0	1	0	0	25
Birchwood Terrace	Killingly	Elderly	40	22	16	1	0	0	37	1	1	0	0	0	39
Maple Courts	Killingly	Elderly	40	28	10	0	0	0	37	0	1	0	0	0	38
Maple Courts	Killingly	Elderly	40	21	17	1	0	0	34	2	2	0	1	0	39
King's Corner Manor	Ledyard	Elderly	30	23	7	0	0	0	28	0	1	0	1	0	30
Bantam Falls	Litchfield	Elderly	36	22	13	0	0	0	34	0	0	1	0	0	35
Wells Run	Litchfield	Elderly	30	26	3	0	0	0	29	0	0	0	0	0	29
Tannery Brook Cooperative	Litchfield	Family	16	Not required t			-		-		-	-		-	
March Community Residence	Manchester	Family	4	4	0	0	0	0	4	0	0	0	0	0	4
Westhill Gardens	Manchester	Elderly	37	Not required t	to report		-				-	-		-	
Common Thread Cooperative	Manchester	Family	16	Not required t											
Wright`s Village	Mansfield	Elderly	30	23	7	0	0	0	26	0	4	0	0	0	30
Wright's Village	Mansfield	Elderly	10	7	3	0	0	0	10	0	0	0	0	0	10
Holinko Estates	Mansfield	Family	35	3	27	5	0	0	14	1	2	0	18	0	35
Florence S. Lord	Marlborough	Elderly	24	17	7	0	0	0	23	0	0	1	0	0	24
Johnson Farms	Meriden	Family	52				Ŭ			, , , , , , , , , , , , , , , , , , ,	Ű				
New Horizons	Middlebury	Family	5	3	1	0	0	0	4	0	0	0	0	0	4
SugarLoaf Terrace	Middlefield	Elderly	30	26	2	0	0	0	27	1	0	0	0	0	28
Marino Manor	Middletown	Elderly	40		-			<u> </u>				<u> </u>	, v		
Rockwood Acres	Middletown	Family	72												
Santangelo Circle	Middletown	Family	50												
		anny													

				Incor	ne as a Perce	ent of Area Me	edian Income	(AMI)			Race/I	Ethnicity			
Development	Municipality	Housing Type	# of Units	<25%	25%-50%	51%-80%	81%-100%	>100%	Non- Minority	African American	Hispanic/ Latino	Other	Asian	Unknown	Total # of Reported Units
Sunset Ridge	Middletown	Family	76												
Alberta Jagoe Commons	Milford	Elderly	40	23	17	0	0	0	37	1	2	0	0	0	40
C. McKeen Village	Milford	Elderly	25	20	3	0	0	0	22	1	0	0	0	0	23
C. McKeen Village	Milford	Elderly	40	33	4	0	0	0	32	2	1	0	1	1	37
DeMaio Gardens	Milford	Elderly	30	17	12	0	0	0	24	4	1	0	0	0	29
Fairway Acres	Monroe	Elderly	30	18	10	0	0	0	25	0	2	0	0	1	28
Freedom Village	Montville	Elderly	40												
Independence Village	Montville	Elderly	40												
Eldridge Elderly Housing	Morris	Elderly	20	15	5	0	0	0	20	0	0	0	0	0	20
Robert E. Hutt Cong	Naugatuck	Elderly	36	Not required t	o report										
Oak Terrace	Naugatuck	Elderly	50	37	10	2	0	0	42	1	6	0	0	0	49
Oak Terrace Ext.	Naugatuck	Elderly	40	27	12	1	0	0	38	1	0	1	0	0	40
Oak Terrace Ext.	Naugatuck	Elderly	24	14	10	0	0	0	23	1	0	0	0	0	24
Oak Terrace Ext.	Naugatuck	Elderly	40	34	4	1	0	0	33	5	1	0	0	0	39
Oak Terrace Ext.	Naugatuck	Elderly	40	33	6	1	0	0	34	6	0	0	0	0	40
Beaver St. Apts. (aka St. Mary's Residence II)	New Britain	Family	20	Not required t	-		-	-		-	-	-	-	-	
Washington School	New Britain	Family	50	6	41	3	0	0	9	16	24	0	1	0	50
Security Manor	New Britain	Elderly	50	<u> </u>						10	21				00
Londonberry Gardens	New London	Family	86	25	35	24	0	0	8	24	52	0	0	0	84
George Washington Carver Housing	New London	Elderly	130	100	5	0	0	0	53	29	21	1	0	1	105
Gordon/Riozzi Courts	New London	Elderly	80	66	10	0	0	0	43	20	9	2	0	2	76
Cedar Village	Newington	Elderly	40	36	2	0	0	0	32	1	4	0	1	0	38
Keleher Park	Newington	Elderly	40	35	4	0	0	0	31	4	3	0	1	0	39
New Meadow Village	Newington	Elderly	26	16	9	0	0	0	19	2	4	0	0	0	25
Hillside Terrace	North Branford	Elderly	30	15	12	0	0	0	25	0	1	0	0	1	27
Hillside Terrace Ext.	North Branford	Elderly	30	18	12	1	0	0	23	0	0	0	0	0	29
Wangum Village	North Canaan	Elderly	40	33	6	0	0	0	37	1	0	0	0	1	39
Parkside Manor	North Haven	Elderly	40												
Temple Pines	North Haven	Elderly	30												
Marvin (The)	Norwalk	Elderly	50	Not required t											
16 School St.	Norwalk	Family	34	13	17	3	0	0	4	19	9	0	1	0	33
Ludlow (Commons) Square Congregate	Norwalk	Elderly	44	Not required t							-				
4-6 Arch St.	Norwalk	Family	8	3	5	0	0	0	3	5	0	0	0	0	8
Parkview South	Norwalk	Family	25	Not required t											
J.F. Kennedy Apts.	Norwich	Family	40	22	13	3	0	0	26	8	1	2	0	1	38
Eastwood Court	Norwich	Elderly	25	21	0	0	0	0	20	1	0	0	0	0	21
Harry Schwartz Manor	Norwich	Elderly	48	39	6	0	0	0	33	6	6	0	0	0	45
Rosewood Manor	Norwich	Elderly	80	66	7	0	0	0	56	11	4	0	1	1	73
Rosewood Manor Ext.	Norwich	Elderly	30	24	2	0	0	0	21	5	0	0	0	0	26
Hillside Terrace	Norwich	Family	118	47	56	10	0	0	66	22	16	3	5	1	113
J.F. Kennedy Heights	Norwich	Family	64	21	33	6	1	0	37	7	14	2	1	0	61
Melrose Park	Norwich	Family	51	12	27	6	1	0	32	8	3	2	0	1	46
Sunset Park	Norwich	Family	53	21	22	5	0	0	29	10	5	1	3	0	48

				Incor	ne as a Perce	ent of Area Me	edian Income	(AMI)			Race/	Ethnicity			
Development	Municipality	Housing Type	# of Units	<25%	25%-50%	51%-80%	81%-100%	>100%	Non- Minority	African American	Hispanic/ Latino	Other	Asian	Unknown	Total # of Reported Units
Hillside Apartments	Norwich	Family	26												
Rye Field Manor	Old Lyme	Elderly	39	28	11	0	0	0	38	1	0	0	0	0	39
Crestview Ridge	Oxford	Elderly	34	26	7	0	0	0	33	0	0	0	0	0	33
Sunny Acres	Plainfield	Elderly	40	27	11	0	0	0	38	0	0	0	0	0	38
Center View Manor	Plainville	Elderly	30	25	2	0	0	0	27	0	0	0	0	0	27
Sunset Village	Plainville	Elderly	40	26	11	1	0	0	35	1	1	1	0	0	38
Woodmoor Village	Plainville	Elderly	50	34	7	0	0	0	35	2	4	0	0	0	41
Gosinski Park	Plymouth	Elderly	30	22	0	0	0	0	20	0	0	1	1	0	22
Gosinski Park Ext.	Plymouth	Elderly	30	23	3	0	0	0	24	0	0	2	0	0	26
Quarry Heights	Portland	Elderly	50												
Quarry Heights Ext.	Portland	Elderly	20												
Lincoln Park	Preston	Elderly	40	28	12	0	0	0	37	1	0	1	0	1	40
Walter Crabtree Apts.	Putnam	Elderly	20	17	3	0	0	0	18	0	2	0	0	0	20
Wm. St. Onge Apts.	Putnam	Elderly	20	12	8	0	0	0	20	0	0	0	0	0	20
Robert Bulger Apts	Putnam	Elderly	27	20	6	1	0	0	27	0	0	0	0	0	27
Harold J. Murphy Apts.	Rocky Hill	Elderly	30	22	7	1	0	0	26	3	1	0	0	0	30
Rocky Hill Seniors	Rocky Hill	Elderly	40	38	2	0	0	0	33	1	5	1	0	0	40
Greenfield Village	Rocky Hill	Family	10	Not required t	o report										
Castle Heights	Seymour	Family	31												
Hoffman Heights	Seymour	Family	5												
Smith Acres	Seymour	Family	19												
Smith Acres Ext	Seymour	Family	26												
Sharon Ridge	Sharon	Family	20	6	13	1	0	0	14	3	2	0	1	0	20
Helen Devaux Apartments	Shelton	Elderly	40	38	1	0	0	0	25	7	6	0	1	0	39
Sinsabaugh Heights	Shelton	Elderly	40	38	2	0	0	0	34	2	3	1	0	0	40
Sinsabaugh Heights II	Shelton	Elderly	40												
Murphy Apts.	Simsbury	Elderly	40												
Murphy Apts. Ext.	Simsbury	Elderly	30												
Flax Hill	South Windsor	Elderly	40	25	14	0	0	0	36	2	0	0	0	1	39
Wapping Mews	South Windsor	Elderly	30	25	3	0	0	0	26	1	0	1	0	0	28
Dicaprio Forgione Terrace	Southington	Elderly	40					-			-				
Gen. Pulaski Terrace	Southington	Elderly	40												
Lincoln Lewis Terrace	Southington	Elderly	40												
Zdunczyk Terrace	Southington	Elderly	40												
Zdunczyk Terrace Ext.	Southington	Elderly	20												
Shetucket Village	Sprague	Elderly	20												
Avery Park	Stafford	Elderly	40	5	0	0	0	0	5	0	0	0	0	0	5
Avery Park Ext.	Stafford	Elderly	40	32	3	0	0	0	35	0	0	0	0	0	35
Avery Park Ext.	Stafford	Elderly	30	27	2	0	0	0	24	0	0	0	0	5	29
Lawnhill Terrace	Stamford	Family	86	2	2	0	0	0	0	2	2	0	0	0	4
Oak Park	Stamford	Family	168	55	76	3	0	0	6	76	44	0	7	1	134
Atlantic, The	Stamford	Elderly	28					-							
Parkside Gables	Stamford	Family	69	40	19	2	1	0	2	36	24	0	0	0	62
					15		· ·	5	-	50		5	5		52

				Incor	ne as a Perce	ent of Area Me	edian Income	(AMI)			Race/	Ethnicity			
Development	Municipality	Housing Type	# of Units	<25%	25%-50%	51%-80%	81%-100%	>100%	Non- Minority	African American	Hispanic/ Latino	Other	Asian	Unknown	Total # of Reported Units
E. K. Richmond Homes	Stonington	Elderly	50	40	10	0	0	0	50	0	0	0	0	0	50
E. K. Richmond Homes Ext.	Stonington	Elderly	10	5	5	0	0	0	10	0	0	0	0	0	10
Lucas Gardens	Stratford	Elderly	30	20	10	0	0	0	24	4	1	1	0	0	30
Lucas Gardens II	Stratford	Elderly	23	19	4	0	0	0	12	8	3	0	0	0	23
Shiloh Gardens	Stratford	Elderly	60	55	2	0	0	0	25	32	0	0	0	0	57
Meadowview Manor	Stratford	Family	100	45	45	6	2	0	44	53	0	0	1	0	98
Broder Place	Suffield	Elderly	20	18	2	0	0	0	17	0	1	0	0	2	20
Laurel Court	Suffield	Elderly	30	21	7	1	0	0	27	0	0	0	0	2	29
Maple Court	Suffield	Elderly	20	18	2	0	0	0	17	1	1	0	0	1	20
Green Manor	Thomaston	Elderly	30	26	4	0	0	0	30	0	0	0	0	0	30
Green Manor	Thomaston	Elderly	32	28	4	0	0	0	31	0	0	0	1	0	32
River Mill Village (fka Three Rows)	Thompson	Family	53												
Gladys Green Apts.	Thompson	Elderly	30												
Pineview Court	Thompson	Elderly	40												
Old Post Village	Tolland	Elderly	30	18	11	0	0	0	28	0	0	0	1	0	29
Sojourner House	Torrington	Family	14	Not required t	o report										
Riverside School Cooperative	Torrington	Family	12	Not required t											
Henry S. Stern Village	Trumbull	Elderly	36	Not required t											
Stern Village	Trumbull	Elderly	50	37	5	2	0	0	43	1	0	0	0	0	44
Stern Village	Trumbull	Elderly	50	39	7	1	0	0	45	2	0	0	0	0	47
Stern Village	Trumbull	Elderly	58	47	10	1	0	0	53	2	0	0	3	0	58
Stern Village	Trumbull	Elderly	28	21	6	0	0	0	25	2	0	0	0	0	27
Westview Apts.	Vernon	Family	50	10	26	5	0	0	14	5	3	5	0	14	41
Pitkat Congregate Living Center	Vernon	Elderly	44	Not required t	o report										
Grove Court	Vernon	Elderly	24	22	2	0	0	0	23	1	0	0	0	0	24
Grove Court Ext.	Vernon	Elderly	30	26	4	0	0	0	28	0	2	0	0	0	30
Greenwood Manor	Voluntown	Elderly	20	16	3	0	0	0	19	0	0	0	0	0	19
East Side Terrace	Wallingford	Elderly	30	27	3	0	0	0	23	1	1	0	0	5	30
John P. Savage	Wallingford	Elderly	35	27	6	0	0	0	28	1	2	0	0	2	33
McGuire Court	Wallingford	Elderly	50	42	7	0	0	0	37	7	3	1	0	1	49
South Side Terrace	Wallingford	Elderly	40	30	7	1	0	0	33	2	3	0	0	0	38
McKenna Court	Wallingford	Elderly	30	25	4	0	0	0	22	1	5	0	1	0	29
Ulbrich Heights	Wallingford	Family	88	53	26	4	0	0	52	9	19	0	1	2	83
Ulbrich Heights Ext.	Wallingford	Family	44	23	15	0	0	0	21	2	13	0	1	1	38
Dodge Farms	Washington	Family	14	3	6	3	0	0	10	0	2	0	0	0	12
Liberty Hall Apts.	Waterbury	Family	16				, , , , , , , , , , , , , , , , , , ,			Ű	_		, , , , , , , , , , , , , , , , , , ,	Ű	
Cherry St Cooperative	Waterbury	Family	6	Not required t	o report										
Dottie Dewar Cooperative	Waterbury	Family		Not required t											
Hillside View	Waterbury	Family	12	Not required t											
Lawrence Crest Co-op	Waterbury	Family	13	Not required t											
Nilsa Marrero	Waterbury	Family	18	Not required t											
Sunset Ridge	Waterbury	Family	18	Not required t											
Unity Square	-	Family	18	Not required t											
	Waterbury		10	rivoriequired t											

				Inco	me as a Perce	ent of Area Me	edian Income	(AMI)			Race/	Ethnicity			
Development	Municipality	Housing Type	# of Units	<25%	25%-50%	51%-80%	81%-100%	>100%	Non- Minority	African American	Hispanic/ Latino	Other	Asian	Unknown	Total # of Reported Units
Windy Lane	Waterbury	Family	18	Not required t	to report						i i i				[
Buckingham Terrace	Watertown	Elderly	40												
Country Ridge	Watertown	Elderly	40												
Truman Terrace	Watertown	Elderly	40												
Brace Dale Cooperative	West Hartford	Family	4	Not required t	to report										
Flagg Road	West Hartford	Family	10	Not required t	to report										
Worthington Manor	Westbrook	Elderly	32	23	7	0	0	0	30	0	0	0	0	0	30
Patchogue Place Cooperative	Westbrook	Family	12	Not required t	to report										
Canal Park	Westport	Elderly	50	49	1	0	0	0	36	6	6	0	2	0	50
Adams Apts.	Wethersfield	Elderly	29	29	0	0	0	0	19	5	4	1	0	0	29
Comhall Community Room	Wethersfield	Elderly	1	1	0	0	0	0	1	0	0	0	0	0	1
Harvey R. Fuller	Wethersfield	Elderly	32	22	10	0	0	0	28	2	2	0	0	0	32
James Devlin Court	Wethersfield	Elderly	50	45	5	0	0	0	30	8	11	0	1	0	50
Highvue Terrace	Wethersfield	Family	28	17	10	0	1	0	9	2	15	2	0	0	28
Jonathan Trumbull Terrace	Windham	Elderly	40	Condemned p	property										
Rev. Honan Terrace	Windham	Elderly	50												
Hevrin Terrace	Windham	Family	90	44	30	7	2	1	12	13	58	0	0	1	84
Marcella Eastman Curran Terrace	Windham	Family	78	26	36	9	1	3	28	4	43	0	0	0	75
Terry Court	Windham	Family	68	23	30	8	0	0	15	3	43	0	0	0	61
Union St. Cooperative, Inc.	Windham	Family	7	Not required t	to report										
Millbrook Village	Windsor	Elderly	60	46	2	0	0	0	23	19	4	0	2	0	48
Shad Run Terrace	Windsor	Elderly	30	27	0	0	0	0	16	8	2	1	0	0	27
Shad Run Terrace Ext.	Windsor	Elderly	22	19	1	0	0	0	10	9	1	0	0	0	20
Southwest Terrace Apts.	Windsor Locks	Elderly	40	32	7	1	0	0	34	2	3	1	0	0	40
New Roxbury Village	Woodstock	Elderly	<u>24</u>	<u>18</u>	5	<u>0</u>	<u>0</u>	<u>0</u>	<u>23</u>	<u>0</u>	<u>0</u>	<u>0</u>	<u>0</u>	<u>0</u>	<u>23</u>
I			10,962	4,617	1,600	197	16	6	4,438	893	867	60	90	88	6,436

Did not report

				Race/Ethnicity						
Development	Municipality	Housing Type	# of Units	Non-Minority	African American	Hispanic/Latino	Other	Asian	Unknown	Total # of Reported Units
J.J. O`Donnell Apts.	Ansonia	Elderly	40	63	30	17	0	2	0	112
Pompey Hollow	Ashford	Elderly	32							
Percival Heights	Berlin	Elderly	30	23	0	2	0	0	0	25
Marjorie Moore Village	Berlin	Elderly	40	19	1	2	0	2	0	24
Reynold`s Ridge	Bethel	Elderly	40							
Reynold`s Ridge	Bethel	Elderly	40							
Augustana/Bishop Curtis Homes	Bethel	Elderly	44	Not required to repo	ort					
Parkside Village I	Branford	Elderly	50	0	0	0	0	0	88	88
Parkside Village II	Branford	Elderly	40	See Parkside Villag	e I #85005D above					
Ivy Street Apts.	Branford	Family	29							
Read Street	Bridgeport	Family	8	Not required to repo	ort					
Helms Housing	Bridgeport	Family	12	Not required to repo	ort					
D.J. Komanetsky	Bristol	Elderly	44	Not required to repo	ort					
Mountain Laurel Manor	Bristol	Elderly	40	25	0	0	0	0	0	25
Zbikowski Park Section 8	Bristol	Family	32	52	70	96	0	0	0	218
Brooks Quarry	Brookfield	Elderly	35	20	0	0	0	0	14	34
Twenty One	Canton	Elderly	40	67	9	0	0	1	5	82
Beachport	Cheshire	Elderly	48	14	4	2	0	0	2	22
Glenhaven	Clinton	Elderly	30	0	0	0	0	0	81	81
Dublin Village	Colchester	Elderly	24							
Dublin Village Annex	Colchester	Elderly	16							
Ponemah Village	Colchester	Elderly	30							
Kugeman Village	Cornwall	Family	18	21	0	0	1	0	1	23
Orchard Hill Estates II - 157	Coventry	Elderly	40	16	0	1	0	0	0	17
Orchard Hill Estates I - 123L	Coventry	Elderly	40	35	2	11	2	0	0	50
Fairfield Ridge / Mill Ridge	Danbury	Family	30							
Godfrey, The	Danbury	Family	9							
Glen Apartments	Danbury	Elderly	50							
Glen Apartments	Danbury	Elderly	50							
Fairfield Ridge Rehab	Danbury	Family	25							
Coal Pit Hill	Danbury	Family	114							
Mill Ridge	Danbury	Family	106							
Mill Ridge Ext.	Danbury	Family	12							
Kirtland Commons	Deep River	Elderly	44	65	2	2	0	0	0	69
Cicia Manor	Derby	Elderly	43	48	11	20	0	2	0	81
Lakeview Apts.	Derby	Elderly	30	See Cicia Manor #8	: 5031D above				1	1
Stygar Terrace	Derby	Elderly	36	See Cicia Manor #8	5031D above					
Bellwood Court	East Hampton	Elderly	30	19	0	0	0	1	7	27
Chatham Acres	East Hampton	Elderly	40	See Bellwood Cour	#85032D above				1	1
King Court	East Hartford	Family	80	9	13	15	0	0	0	37
Veteran Terrace	East Hartford	Family	102	5	27	35	0	0	0	67
Veteran Terrace Ext.	East Hartford	Family	48	See Veteran Terrac	e #85036D above					

				Race/Ethnicity						
Development	Municipality	Housing Type	# of Units	Non-Minority	African American	Hispanic/Latino	Other	Asian	Unknown	Total # of Reported Units
Faylor Apts.	East Lyme	Family	36	2	0	1	0	0	0	3
Park Hill	East Windsor	Elderly	30	46	4	2	3	2	2	59
Park Hill Ext.	East Windsor	Elderly	24	See Park Hill #8503	BBD above					
Park Hill Ext.	East Windsor	Elderly	30	See Park Hill #8503	8D above					
Snipsic Village I	Ellington	Elderly	30	69	0	1	0	0	0	70
Snipsic Village II	Ellington	Elderly	12	See Snipsic Village	l #85040D above					
Ella Grasso Manor	Enfield	Elderly	40	13	4	1	0	0	3	21
Enfield Manor	Enfield	Elderly	50	See Ella Grasso Ma	anor #85049D above					
Enfield Manor Ext	Enfield	Elderly	30	See Ella Grasso Ma	anor #85049D above					
Windsor Court	Enfield	Elderly	20	See Ella Grasso Ma	anor #85049D above					
Windsor Court Ext.	Enfield	Elderly	20	See Ella Grasso Ma	anor #85049D above					
Woodside Park	Enfield	Elderly	40	See Ella Grasso Ma	anor #85049D above					
Green Valley Village	Enfield	Family	84	4	3	2	1	2	1	13
Laurel Park	Enfield	Family	90	See Green Valley V	' illage #85042D above	9				
Pine Grove Manor, Inc.	Enfield	Family	8	Not required to repo	ort					
Pleasant St Co-op	Enfield	Family	12	Not required to repo	ort					
Essex Court	Essex	Elderly	36	0	0	0	0	0	0	0
Trefoil Court	Fairfield	Elderly	30	22	2	3	1	1	2	31
Forest Court	Farmington	Family	36	10	8	5	0	4	79	106
Maple Village	Farmington	Elderly	40	45	11	7	0	4	4	71
Hale Farm	Glastonbury	Family	3	145	47	79	2	10	64	347
Knox Lane Annex	Glastonbury	Elderly	40	106	18	19	1	5	39	188
Village Green	Glastonbury	Elderly	50	See Knox Lane Anr	nex #85058D above					
Cobbs Mill Crossing Cooperative	Glastonbury	Family	32	Not required to repo	ort					
McKinney Terrace II	Greenwich	Elderly	51	38	5	16	1	6	0	66
Town Hall Annex	Greenwich	Family	28	1	0	1	0	0	0	2
Adams Garden Apts.	Greenwich	Family	80	8	26	16	0	7	0	57
Armstrong Court	Greenwich	Family	96	See Adams Garder	Apts. #85059D					
McKinney Terrace I (fka Manor at Byram)	Greenwich	Family	21	See Adams Garder	Apts. #85059D					
Hill House	Greenwich	Elderly	38	Not required to repo	ort					
Ashland Manor	Griswold	Elderly	30							
McCluggage Manor	Griswold	Elderly	30							
Grasso Gardens I	Groton	Elderly	40	5	3	1	0	1	0	10
Grasso Gardens II	Groton	Elderly	30	See Grasso Garder	ns I #85066D above					
Pequot Village I	Groton	Elderly	65	See Grasso Garder	ns I #85066D above					
Pequot Village II	Groton	Elderly	40	so Gardens I #8506	6D above					
Mystic River Homes	Groton	Elderly	51	Not required to repo	ort					
Good Cents 1 & 2	Hamden	Family	4	0	0	0	0	0	0	0
Mount Carmel Congregate Housing	Hamden	Elderly	30	Not required to repo	1					
Centerville Village	Hamden	Elderly	40	0	0	0	0	0	53	53
Hamden Village	Hamden	Elderly	60		age #85072D above		-			
Hamden Village Ext.	Hamden	Elderly	50		age #85072D above					

Development	Municipality	Housing Type	# of Units	Non-Minority	African American	Hispanic/Latino	Other	Asian	Unknown	Total # of Reported Units
Mount Carmel Elderly Housing	Hamden	Elderly	40	See Centerville Villa	age #85072D above					
1721 Main Street LLC (fka Esquina Brillante)	Hartford	Family	8	Not required to repo	ort					
Amistad Court (fka Amistad Court Co-op)	Hartford	Family	14							
Sheldon Commons (fka Sheldon Coop I)	Hartford	Family	7							
Sheldon Commons (fka Sheldon Oak Coop II)	Hartford	Family	2							
Townley Street (aka Historic Townley Street)	Hartford	Family	28	0	0	0	0	0	0	0
Villa Coqui Apts.	Hartford	Family	13							
Wooster Street (fka Summers Square)	Hartford	Family	9							
Wolcott Place	Hartford	Family	18	0	5	12	0	0	1	18
Bowles Park (see Willow Creek)	Hartford	Family	410	Under redevelopme	ent					
Westbrook Village (see Village at Park River)	Hartford	Family	360	Under redevelopme	ent					
42 Vernon Street	Hartford	Family	9	0	0	2	0	0	0	2
655 Garden St.	Hartford	Family	4	0	0	0	0	0	0	0
Bristol Apts.	Hartford	Family	15							
Ed O`Neill House	Hartford	Family	27	0	13	10	0	0	0	23
Jackie Schaffer Apts.	Hartford	Family	10	3	23	14	0	0	0	40
Ward / Affleck	Hartford	Family	14							
Faith Manor	Hartford	Elderly	40	0	0	0	0	0	0	0
M.J. Caruso Gables	Hartford	Elderly	36	3	2	4	0	0	0	9
Harrington Place Cooperative	Hartford	Family	18	Not required to repo	ort					
Rose Garden Cooperative	Hartford	Family	8	Not required to repo	ort					
96-98 Martin Street	Hartford	Family	6	0	0	0	0	0	0	0
Rehoboth Place	Hartford	Family	15	0	2	0	0	0	0	2
Park Terrace I	Hartford	Family	41							
Stonecroft Village	Hebron	Elderly	25	0	0	0	0	0	62	62
Birchwood Terrace	Killingly	Elderly	40	99	1	1	1	0	13	115
Maple Courts	Killingly	Elderly	40	See Birchwood Ter	race #85087D above					
Maple Courts	Killingly	Elderly	40		race #85087D above					
King`s Corner Manor	Ledyard	Elderly	30	18	2	1	1	0	1	23
Bantam Falls	Litchfield	Elderly	36	31	0	0	0	0	3	34
Wells Run	Litchfield	Elderly	30	37	0	0	0	0	3	40
Tannery Brook Cooperative	Litchfield	Family	16	Not required to repo	ort					
March Community Residence	Manchester	Family	4	0	0	0	0	0	0	0
Westhill Gardens	Manchester	Elderly	37	Not required to repo	ort	-	-	-		
Common Thread Cooperative	Manchester	Family	16	Not required to repo						
Wright's Village	Mansfield	Elderly	30	9	0	0	0	1	4	14
Wright's Village	Mansfield	Elderly	10	See Wright's Village	-		-			
Holinko Estates	Mansfield	Family	35	8	9	7	1	2	4	31
Florence S. Lord	Marlborough	Elderly	24	25	0	1	0	0	3	29
Johnson Farms	Meriden	Family	52	20			5			
New Horizons	Middlebury	Family	5	0	0	0	0	0	5	5
SugarLoaf Terrace	Middlefield	Elderly	30	22	6	4	2	2	0	36
	Iniudieneid		30	22	0	4	۷	۷ ک	U	30

				Race/Ethnicity						
Development	Municipality	Housing Type	# of Units	Non-Minority	African American	Hispanic/Latino	Other	Asian	Unknown	Total # of Reported Units
Marino Manor	Middletown	Elderly	40							
Rockwood Acres	Middletown	Family	72							
Santangelo Circle	Middletown	Family	50							
Sunset Ridge	Middletown	Family	76							
Alberta Jagoe Commons	Milford	Elderly	40	149	23	25	0	2	12	211
C. McKeen Village	Milford	Elderly	25	See Alberta Jagoe	Commons #91135D a	above				
C. McKeen Village	Milford	Elderly	40	See Alberta Jagoe	Commons #91135D a	above				
DeMaio Gardens	Milford	Elderly	30	See Alberta Jagoe	Commons #91135D a	above				
Fairway Acres	Monroe	Elderly	30	70	4	8	0	4	0	86
Freedom Village	Montville	Elderly	40							
Independence Village	Montville	Elderly	40							
Eldridge Elderly Housing	Morris	Elderly	20	20	0	0	0	0	3	23
Robert E. Hutt Cong	Naugatuck	Elderly	36	Not required to repo	ort					
Oak Terrace	Naugatuck	Elderly	50	104	20	29	0	0	0	153
Oak Terrace Ext.	Naugatuck	Elderly	40	See Oak Terrace #	85108D					
Oak Terrace Ext.	Naugatuck	Elderly	24	See Oak Terrace #	85108D					
Oak Terrace Ext.	Naugatuck	Elderly	40	See Oak Terrace #	85108D					
Oak Terrace Ext.	Naugatuck	Elderly	40	See Oak Terrace #	85108D					
Beaver St. Apts. (aka St. Mary`s Residence II)	New Britain	Family	20	Not required to repo	ort					
Washington School	New Britain	Family	50	5	5	15	0	0	0	25
Security Manor	New Britain	Elderly	50							
Londonberry Gardens	New London	Family	86	0	0	0	0	0	10	10
George Washington Carver Housing	New London	Elderly	130	40	7	7	0	0	13	67
Gordon/Riozzi Courts	New London	Elderly	80	22	7	9	0	0	17	55
Cedar Village	Newington	Elderly	40	72	3	18	0	4	8	105
Keleher Park	Newington	Elderly	40	See Cedar Village #	#85125D above					
New Meadow Village	Newington	Elderly	26	See Cedar Village #	#85125D above					
Hillside Terrace	North Branford	Elderly	30	0	0	0	0	0	30	30
Hillside Terrace Ext.	North Branford	Elderly	30	See Hillside Terrace	e #85131D above					
Wangum Village	North Canaan	Elderly	40	22	0	0	0	0	2	24
Parkside Manor	North Haven	Elderly	40							
Temple Pines	North Haven	Elderly	30							
Marvin (The)	Norwalk	Elderly	50	Not required to repo	ort					
16 School St.	Norwalk	Family	34	7	16	21	0	0	0	44
Ludlow (Commons) Square Congregate	Norwalk	Elderly	44	Not required to repo	prt					
4-6 Arch St.	Norwalk	Family	8	0	0	0	0	0	0	0
Parkview South	Norwalk	Family	25	Not required to repo	⇒ ort					
J.F. Kennedy Apts.	Norwich	Family	40	2	1	3	0	0	1	7
Eastwood Court	Norwich	Elderly	25	3	4	1	0	0	0	8
Harry Schwartz Manor	Norwich	Elderly	48	See Eastwood Cou	rt #85141D above					
Rosewood Manor	Norwich	Elderly	80	See Eastwood Cou	rt #85141D above					
Rosewood Manor Ext.	Norwich	Elderly	30	See Eastwood Cou	rt #85141D above					

				Race/Ethnicity						
Development	Municipality	Housing Type	# of Units	Non-Minority	African American	Hispanic/Latino	Other	Asian	Unknown	Total # of Reported Units
Hillside Terrace	Norwich	Family	118	3	2	5	0	0	0	10
J.F. Kennedy Heights	Norwich	Family	64	See Hillside Terrace	e #85138D above					
Melrose Park	Norwich	Family	51	See Hillside Terrace	e #85138D above					
Sunset Park	Norwich	Family	53	See Hillside Terrace	e #85138D above					
Hillside Apartments	Norwich	Family	26							
Rye Field Manor	Old Lyme	Elderly	39	2	0	0	0	0	0	2
Crestview Ridge	Oxford	Elderly	34	50	1	1	0	0	0	52
Sunny Acres	Plainfield	Elderly	40	11	1	0	0	0	0	12
Center View Manor	Plainville	Elderly	30	52	8	8	2	2	0	72
Sunset Village	Plainville	Elderly	40	See Center View M	anor #84001D above					
Woodmoor Village	Plainville	Elderly	50	See Center View M	anor #84001D above					
Gosinski Park	Plymouth	Elderly	30	36	1	2	0	1	0	40
Gosinski Park Ext.	Plymouth	Elderly	30	See Gosinski Park	#85148D above					
Quarry Heights	Portland	Elderly	50	0	0	0	0	0	26	26
Quarry Heights Ext.	Portland	Elderly	20	See Quarry Heights	#85150D above					
Lincoln Park	Preston	Elderly	40	7	0	0	0	0	0	7
Walter Crabtree Apts.	Putnam	Elderly	20	8	1	1	0	0	0	10
Wm. St. Onge Apts.	Putnam	Elderly	20	11	1	0	0	0	0	12
Robert Bulger Apts	Putnam	Elderly	27	28	6	2	0	0	0	36
Harold J. Murphy Apts.	Rocky Hill	Elderly	30	17	10	9	0	2	0	38
Rocky Hill Seniors	Rocky Hill	Elderly	40	See Harold J. Murp	hy Apts. #89038D ab	ove				
Greenfield Village	Rocky Hill	Family	10	Not required to repo	ort					
Castle Heights	Seymour	Family	31							
Hoffman Heights	Seymour	Family	5							
Smith Acres	Seymour	Family	19							
Smith Acres Ext	Seymour	Family	26							
Sharon Ridge	Sharon	Family	20	23	2	1	0	0	1	27
Helen Devaux Apartments	Shelton	Elderly	40	75	4	7	2	1	0	89
Sinsabaugh Heights	Shelton	Elderly	40	See Helen Devaux	Apartments #85161D	above				
Sinsabaugh Heights II	Shelton	Elderly	40	See Helen Devaux	Apartments #85161D	above				
Murphy Apts.	Simsbury	Elderly	40							
Murphy Apts. Ext.	Simsbury	Elderly	30							
Flax Hill	South Windsor	Elderly	40	28	7	1	1	0	0	37
Wapping Mews	South Windsor	Elderly	30	See Flax Hill #9011	5D above					
Dicaprio Forgione Terrace	Southington	Elderly	40							
Gen. Pulaski Terrace	Southington	Elderly	40							
Lincoln Lewis Terrace	Southington	Elderly	40							
Zdunczyk Terrace	Southington	Elderly	40							
Zdunczyk Terrace Ext.	Southington	Elderly	20							
Shetucket Village	Sprague	Elderly	20							
Avery Park	Stafford	Elderly	40	0	0	0	0	0	17	17
Avery Park Ext.	Stafford	Elderly	40	See Avery Park #85	-	-	-	-		1

				Race/Ethnicity						
Development	Municipality	Housing Type	# of Units	Non-Minority	African American	Hispanic/Latino	Other	Asian	Unknown	Total # of Reported Units
Avery Park Ext.	Stafford	Elderly	30	See Avery Park #8	5174D above					
Lawnhill Terrace	Stamford	Family	86	10	70	40	0	15	0	135
Oak Park	Stamford	Family	168	See Lawnhill Terrad	ce #85179D above					
Atlantic, The	Stamford	Elderly	28							
Parkside Gables	Stamford	Family	69	0	8	9	0	0	2	19
E. K. Richmond Homes	Stonington	Elderly	50	27	1	0	0	0	1	29
E. K. Richmond Homes Ext.	Stonington	Elderly	10	See E. K. Richmon	d Homes #85181D at	ove				
Lucas Gardens	Stratford	Elderly	30	83	90	80	0	0	21	274
Lucas Gardens II	Stratford	Elderly	23	See Lucas Gardens	s #88048D above					
Shiloh Gardens	Stratford	Elderly	60	See Lucas Gardens	s #88048D above					
Meadowview Manor	Stratford	Family	100	9	100	81	17	0	0	207
Broder Place	Suffield	Elderly	20	0	0	0	0	0	32	32
Laurel Court	Suffield	Elderly	30	See Broder Place #	*88049D above					
Maple Court	Suffield	Elderly	20	See Broder Place #	88049D above					
Green Manor	Thomaston	Elderly	30	35	0	1	0	0	2	38
Green Manor	Thomaston	Elderly	32	See Green Manor #	#85186D above					
River Mill Village (fka Three Rows)	Thompson	Family	53							
Gladys Green Apts.	Thompson	Elderly	30							
Pineview Court	Thompson	Elderly	40							
Old Post Village	Tolland	Elderly	30	8	0	0	0	0	0	8
Sojourner House	Torrington	Family	14	Not required to rep	ort					
Riverside School Cooperative	Torrington	Family	12	Not required to rep	ort					
Henry S. Stern Village	Trumbull	Elderly	36	Not required to rep	ort					
Stern Village	Trumbull	Elderly	50	26	3	7	0	0	0	36
Stern Village	Trumbull	Elderly	50	See Stern Village #	85195D above					
Stern Village	Trumbull	Elderly	58	See Stern Village #	85195D above					
Stern Village	Trumbull	Elderly	28	See Stern Village #	85195D above					
Westview Apts.	Vernon	Family	50	0	0	0	0	0	0	0
Pitkat Congregate Living Center	Vernon	Elderly	44	Not required to rep	1					
Grove Court	Vernon	Elderly	24	100	25	28	7	1	0	161
Grove Court Ext.	Vernon	Elderly	30	229	75	81	9	5	3	402
Greenwood Manor	Voluntown	Elderly	20	0	0	0	0	0	23	23
East Side Terrace	Wallingford	Elderly	30	71	20	20	0	2	32	145
John P. Savage	Wallingford	Elderly	35	See East Side Terr	ace #85206D above					1
McGuire Court	Wallingford	Elderly	50		ace #85206D above					1
South Side Terrace	Wallingford	Elderly	40		ace #85206D above					1
McKenna Court	Wallingford	Elderly	30	253	92	81	0	2	18	446
Ulbrich Heights	Wallingford	Family	88	26	5	20	0	3	230	284
Ulbrich Heights Ext.	Wallingford	Family	44	See Ulbrich Heights	s #85204D above					1
Dodge Farms	Washington	Family	14	0	0	0	0	0	7	7
Liberty Hall Apts.	Waterbury	Family	16							
Cherry St Cooperative	Waterbury	Family	6	Not required to rep	ort					

				Race/Ethnicity						
Development	Municipality	Housing Type	# of Units	Non-Minority	African American	Hispanic/Latino	Other	Asian	Unknown	Total # of Reported Units
Dottie Dewar Cooperative	Waterbury	Family	12	Not required to repo	ort					
Hillside View	Waterbury	Family	18	Not required to repo	ort					
Lawrence Crest Co-op	Waterbury	Family	13	Not required to repo	ort					
Nilsa Marrero	Waterbury	Family	18	Not required to report						
Sunset Ridge	Waterbury	Family	18	Not required to repo	Not required to report					
Unity Square	Waterbury	Family	18	Not required to repo	ort					
Windy Lane	Waterbury	Family	18	Not required to repo	ort					
Buckingham Terrace	Watertown	Elderly	40							
Country Ridge	Watertown	Elderly	40							
Truman Terrace	Watertown	Elderly	40							
Brace Dale Cooperative	West Hartford	Family	4	Not required to repo	ort					
Flagg Road	West Hartford	Family	10	Not required to repo	ort					
Worthington Manor	Westbrook	Elderly	32	0	0	0	0	0	23	23
Patchogue Place Cooperative	Westbrook	Family	12	Not required to repo	ort					
Canal Park	Westport	Elderly	50	40	6	4	0	2	0	52
Adams Apts.	Wethersfield	Elderly	29	5	4	5	0	0	0	14
Comhall Community Room	Wethersfield	Elderly	1	0	0	0	0	0	0	0
Harvey R. Fuller	Wethersfield	Elderly	32	9	4	6	0	1	0	20
James Devlin Court	Wethersfield	Elderly	50	See Harvey R. Fulle	er #88052D above					
Highvue Terrace	Wethersfield	Family	28	2	0	0	0	5	0	7
Jonathan Trumbull Terrace	Windham	Elderly	40	Condemned proper	ty					
Rev. Honan Terrace	Windham	Elderly	50	85	19	33	0	0	47	184
Hevrin Terrace	Windham	Family	90	8	3	15	0	0	16	42
Marcella Eastman Curran Terrace	Windham	Family	78	195	111	183	0	0	198	687
Terry Court	Windham	Family	68	46	29	44	0	0	51	170
Union St. Cooperative, Inc	Windham	Family	7	Not required to repo	ə ort					
Millbrook Village	Windsor	Elderly	60	62	78	37	2	2	22	203
Shad Run Terrace	Windsor	Elderly	30	47	69	32	0	1	11	160
Shad Run Terrace Ext.	Windsor	Elderly	22	See Shad Run Terra	ace #85228D above					1
Southwest Terrace Apts.	Windsor Locks	Elderly	40							
New Roxbury Village	Woodstock	Elderly	24							
			10,962	3,513	1,309	1,393	57	110	1,423	7,805

Did Not Report