

C.G.S. 8-37bb Report: 2020

Fair Housing Choice and Racial and Economic Integration



WINTER 2020

October 1, 2019 to September 30, 2020 Planning, Research, and Evaluation

Table of Contents

About Us	4
Connecticut Housing Finance Authority	4
Homeownership Programs	6
Single Family Homebuyer Mortgage Lending	6
Teacher Homeownership Loans	
Military Homeownership Program	9
Home of Your Own Program	
Single Family New Construction Loans	
Borrower Income & Ethnic Distribution: First Mortgage Loans	
Downpayment Assistance Program	
Borrower Income & Ethnic Distribution: Downpayment Assistance Program	
Homebuyer Education	
Multifamily Rental Housing	
Low-Income Housing Tax Credit (LIHTC) Program	15
Housing Connections of Connecticut	
Affirmative Fair Housing	
Promotion of Fair Housing Choice and Racial and Economic Choice	
CHFA Housing Portfolio Overview	
State Sponsored Housing Portfolio Overview	
Developments Placed-in-Service	
Brook Hill Village (Suffield) – Family Housing	
Shepherd Home (Middletown) – Supportive Housing	20
Lawnhill Terrace Phase II (Stamford) – Family Housing	
Access Housing at Parker Place (Tolland) – Elderly Housing	
Cherry Apartments (Waterbury) – Family/Supportive Housing	
616 New Park (West Hartford) – Family/Supportive Housing	
Meriden Commons Phase II (Meriden) – Family Housing	
Teachers Corner (Hartford) – Family Housing	
HANH RAD Group 1 (New Haven) – Elderly Housing	
Willow Creek Apartments Phase I (Hartford) – Family/Supportive Housing	25
Appendix	26
Glossary	
Single Family First Mortgage Lending by Town & Census Tract	
Downpayment Assistance Program Lending by Town & Census Tract	44

Multifamily: CHFA Portfolio of Persons Entering Residence	. 56
Multifamily: CHFA Portfolio of Persons in Residence	. 62
Multifamily: CHFA Portfolio of Persons on a Wait List	. 69
Multifamily: State-Sponsored Housing Portfolio of Persons Entering Residence	. 76
Multifamily: State-Sponsored Housing Portfolio of Persons in Residence	. 82
Multifamily: State-Sponsored Housing Portfolio of Persons on a Wait List	. 88

About Us

Connecticut Housing Finance Authority

The Connecticut Housing Finance Authority (CHFA) is a self-funded, quasi-public agency whose mission is to alleviate the shortage of housing for low- to moderate-income families and persons in Connecticut. We achieve our mission by offering financial resources to strengthen homeownership opportunities, financing for affordable multifamily rental housing, and by promoting and/or maintaining economic development through employer assisted housing efforts.

During 2020, CHFA worked in consultation with Leadership Greater Hartford, to develop a new strategic plan. The strategic plan provides a blueprint for how CHFA intends to fulfill its mission and work towards its vision over the next three years starting in 2021. The plan is a dynamic guide that will be reviewed quarterly and amended as needed to reflect the insights gained during the execution and changes occurring in the environment.

The strategic plan is guided by five key policy priorities that will underpin all of CHFA's work:

- 1. Work with partnership with others, identify new and existing funds and services that both enhance and leverage CHFA's ability to finance more affordable housing
- 2. Use the Qualified Allocation Plan and other tools to:
 - Expand high quality housing choices for low- and moderate-income households in both urban and non-urban areas as part of overall neighborhood revitalization efforts and as a means of reducing racial and economic segregation
 - b. Finance the creation of high quality and environmentally sustainable housing in areas that have ready access to public transportation and to good quality educational and employment opportunities
- 3. Help low- and moderate-income households build wealth through homeownership
- 4. Determine cost and merit of taking more risk in financing activities
- 5. Go beyond business as usual to advance the mission, vision, and values of CHFA

Connecticut General Statute Section 8-37bb requires the Connecticut Housing Finance Authority to report to the Legislature its

"Annual report re fair housing choice and racial and economic integration"

for activity occurring between October 1st to September 30th.

The report herein provides such lending and investment data on all CHFA housing programs compiled for the reporting period of October 1, 2019 through September 30, 2020. The following report provides demographic information on households and borrowers served.

Since 1969, CHFA has issued over 145,000 single family mortgages and provided downpayment assistance loans to first-time homebuyers, allowing them the funds to purchase their first home. We also offer loan programs customized to meet the needs of veterans, active-duty services members, teachers, and police officers.

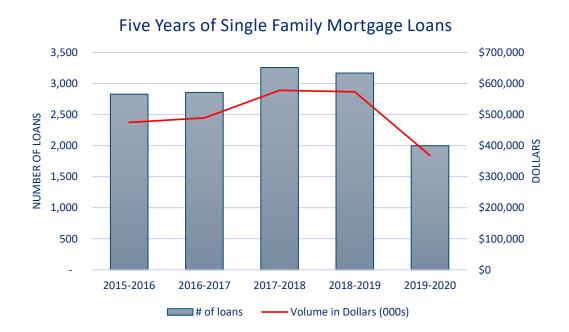
For over 50 years, CHFA has financed the development of over 55,000 affordable rental homes. We aspire to help create and preserve sustainable communities across Connecticut.

Homeownership Programs

Single Family Homebuyer Mortgage Lending

CHFA's homebuyer mortgage program provides below market interest rate mortgages to first-time homebuyers or buyers who have not owned a home in the last three years. This is achievable through the issuance of federal private activity bonds to support single family home purchases. Proceeds from the sales of tax-exempt bonds allow CHFA to offer an interest rate that is lower than conventional mortgage products.

During the reporting period, CHFA originated \$368 million in home purchase loans¹, helping 1,998 Connecticut residents become first-time homebuyers in 149 of Connecticut's 169 municipalities. Over 727 loans or 36.4% of CHFA's Single Family Homebuyer Mortgages were made to minority borrowers, above the percent of minority residents in Connecticut (34.4%)².



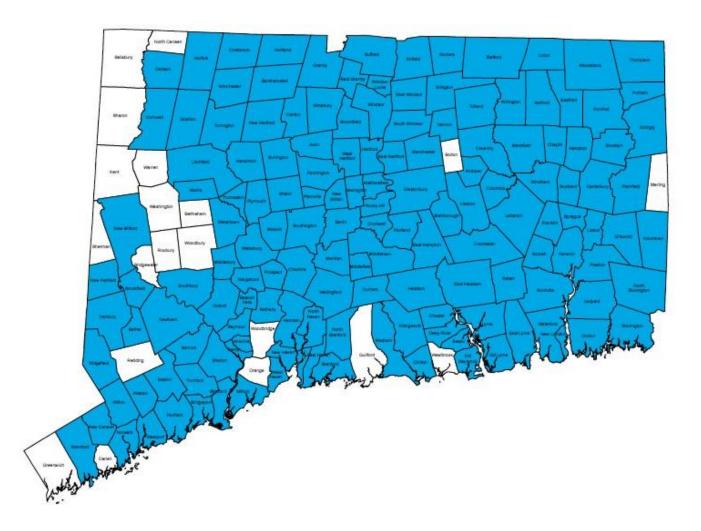
¹ Includes: Regular, Home-of-Your Own, Homeownership, Military, and Teacher

² U.S. Census – Non-white or Hispanic/Latino population 2019 American Community Survey 1-Year Estimates

First-Time Homebuyer Profile

- Average loan size is \$184,091
- Average home sale among CHFA borrowers is \$195,032
- Median annual household income is \$73,116
- Average age of a borrower is 36 years old
- 30.3% of borrowers are female single heads of households
- 17.2% of borrowers purchased a condominium
- 22.2% of homes were purchased in a federally targeted area

Municipalities Where a Home Was Purchased Using A CHFA Mortgage³



³ Home purchase loan using a CHFA mortgage product between October 1, 2019 and September 30, 2020

Teacher Homeownership Loans

A Connecticut teacher looking to purchase a home in a priority or alliance school district, or teach in a State Identified Subject Matter Shortage Area, may be eligible for a CHFA below market interest rate mortgage. Teachers are eligible for a 0.125% rate discount. Teachers who qualify under the Recruit & Retain eligibility or teachers purchasing in a Targeted Area will receive a 0.250% rate discount. There are no asset limitations, and the Teacher Program loan may be combined with a Downpayment Assistance Program loan. During the reporting period, 19 Teacher Mortgage Program loans were originated in 18 communities across Connecticut.

Eligibility Requirements

- Teach in a Priority School District
- Employed by the State of Connecticut in a Technical High School that is located in a Priority School District
- Teach in your respective endorsement area(s) in one of the following stateidentified Subject Matter Shortage Areas or eligible Alliance District subject
- To help Recruit & Retain (R&R) minority teachers in our communities, additional incentives are available for teachers who:
 - Graduated from a public high school in a Educational Reform District
 - Graduated from a Historically Black College or University or a Hispanic-Serving Institution

Subject Matter Shortage Area⁴

Teachers certified and teaching in these subjects may qualify for a Teachers Mortgage Assistance Program loan:

Bilingual Education, Pre-K thru 12	Science, 4 thru 12
School Library & Media Specialist, Pre-K	School & Language Pathologist, Pre-K thru
thru 12	12
Mathematics, 4 thru 12	Technology Education, Pre-K thru 12
Special Education, Pre-K thru 12	TESOL, Pre-K thru 12
School Psychologist, Pre-K thru 12	World Language, 7 thru 12

⁴ Determined annually by the State of Connecticut Commissioner of Education

Priority School District⁵

Ansonia	Hartford	New Haven	Stamford
Bridgeport	Manchester	New London	Waterbury
Danbury	Meriden	Norwalk	Windham
East Hartford	New Britain	Norwich	

Teachers in a Priority School District, or in a Technical High School located in a Priority School District, the dwelling they are looking to purchase must be located in the district in which the school is located. This requirement is waived for teachers who qualify under the R&R eligibility.

Alliance School District⁶

Ansonia	East Haven	Meriden	Norwich	West Haven
Bloomfield	East Windsor	Middletown	Putnam	Winchester
Bridgeport	Groton	Naugatuck	Stamford	Windham
Bristol	Hamden	New Britain	Thompson	Windsor
Danbury	Hartford	New Haven	Torrington	Windsor Locks
Derby	Killingly	New London	Vernon	
East Hartford	Manchester	Norwalk	Waterbury	

Teacher Borrower Profile

- Average borrower age is 31 years old
- 15.8% are male / 73.7% are female
- 31.6% are married
- \$203,208 average loan amount
- \$67,090 median annual household income

Military Homeownership Program

CHFA offers 0.125% discount on its interest rate for the Military Homeownership Program. Members and veterans of the U.S. military are encouraged to apply for a home mortgage under this program. Unmarried surviving spouses or civil union partners of

⁵ Determined annually by the State of Connecticut Commissioner of Education

⁶ Alliance District – Targeted for investment in Connecticut's 33 lowest-performing districts (CGS Section 10-262u)

eligible veterans who died as a result of military service or has a service-connected disability may also be eligible.

During this reporting period, 19 mortgages were originated under this program in 17 communities across the state.

Military Borrower Profile

- Average borrower age is 36
- 84.2% are male / 10.5% are female
- 47.4% are married
- \$212,506 average loan amount
- \$83,809 median annual household income

Home of Your Own Program

The Home of Your Own (HOYO) program is designed to assist borrowers with disabilities to purchase their first home. Individuals who have a documented disability and plan to live in their home may be eligible to apply for a below market interest rate loan through this program. During this reporting period, nine loans were issued in the following communities: Barkhamsted, East Hartford, Fairfield, Manchester, Meriden, Monroe, Plymouth, West Haven, and Windsor Locks.

HOYO Borrower Profile

- Average borrower age is 41
- 44.4% are male / 44.4% are female
- 44.4% are married
- \$204,637 average loan amount
- \$69,468 median annual household income

Single Family New Construction Loans

During the reporting period, there were five loans originated for the construction of new single-family homes. The following tables identify mortgage loans approved for new construction by municipality, census tract, and race/ethnicity of the borrower.

Town	Census Tract	Loan Amount
Bethel	2002.00	\$385,000.00
East Hartford	5013.00	\$97,727.78
Hartford	5244.00	\$206,196.00
Ledyard	7012.00	\$120,000.00
Manchester	5141.02	\$204,000.00
	Total	\$1,012,923.78

Race/Ethnicity	Number of Loans	Percent of Loans
Asian	1	20.0%
Black or African American	2	40.0%
Hispanic or Latino	0	0.0%
Multi-Race	0	0.0%
Native Hawaiian or Other Pacific Islander	0	0.0%
White	2	40.0%
Rather not disclose	0	0.0%
Tota	5	

Borrower Income & Ethnic Distribution: First Mortgage Loans

During the reporting period, there were a total of 1,998 home purchase loans originated. The following table identifies first mortgage loans by AMI band and race/ethnicity of the borrower.

Income Group		Number of Loans	Percent of Loans
Less than 25% of AMI		1	0.1%
26% to 50% of AMI		76	3.8%
51% to 80% of AMI		562	28.1%
81% to 100% of AMI		572	28.6%
101% to 120% of AMI		461	23.1%
Greater than 120% of AMI		326	16.3%
	Total	1,998	

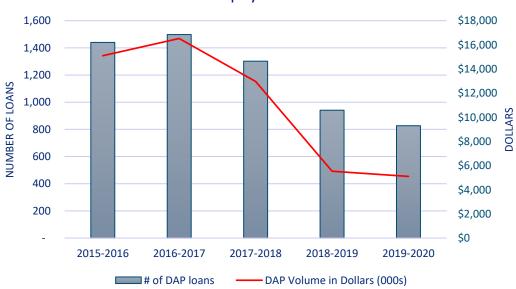
Race/Ethnicity	Number of Loans	Percent of Loans
Asian	69	3.5%
Black or African American	249	12.5%
Hispanic or Latino	367	18.4%
Multi-Race	41	2.1%
Native Hawaiian or Other Pacific Islander	1	0.1%
White	1,089	54.5%
Rather not disclose	182	9.1%
Total	1,998	

Most recent 2019 Home Mortgage Disclosure Act (HMDA) data reports that owneroccupied home purchase lending in Connecticut represented:

- 7.5% Black or African American
- 11.1 % Hispanic or Latino
- 71.6% White

Downpayment Assistance Program

The single family Downpayment Assistance Program (DAP) is available to borrowers that lack the necessary funds to purchase a home. During the reporting period, 827 DAP loans were originated in 108 of Connecticut's 169 municipalities. Some 42.5%, or 351 DAP loans, were made to minority borrowers.





First-Time Homebuyer Profile

- Average DAP loan size is \$6,173
- Average home sale among CHFA borrowers using DAP \$186,353
- Median annual household income is \$73,821
- Average age of a borrower is 36 years old
- 29.0% of borrowers are female single heads of households
- 9.6% of borrowers purchased a condominium
- 24.7% of homes were purchased in a federally targeted area

Borrower Income & Ethnic Distribution: Downpayment Assistance Program

During the reporting period, there were 827 DAP loans originated. The following table identifies DAP loans by AMI band and race/ethnicity of the borrower.

Income Group		Number of Loans	Percent of Loans
Less than 25% of AMI		0	0%
26% to 50% of AMI		19	2.3%
51% to 80% of AMI		252	30.5%
81% to 100% of AMI		232	28.1%
101% to 120% of AMI		203	24.5%
Greater than 120% of AMI		121	14.6%
	Total	827	

Race/Ethnicity	Number of Loans	Percent of Loans
Asian	12	1.5%
Black or African American	123	14.9%
Hispanic or Latino	202	24.4%
Multi-Race	14	1.7%
Native Hawaiian or Other Pacific Islander	0	0%
White	398	48.1%
Rather not disclose	78	9.4%
Tota	l 827	

Homebuyer Education

CHFA understands that counseling education can help individuals make sound and informed decisions about the home buying process, avoiding problems down the road. On an annual basis, the CHFA Board of Directors authorizes supplemental funds dedicated for pre-purchase counseling. During the 2020 calendar year, \$730,000 was dedicated to this effort. Among classes offered are an on-line homebuyer education class, as well as financial fitness and pre-purchase counseling at no cost and with no contingency on purchasing a home. All CHFA borrowers are required to attend a pre-purchase counseling class. Financial fitness classes cover a wide range of topics that include repairing your credit, how to budget your money and how to make sound financial decisions.

Additionally, CHFA applies annually for funds from the U.S. Department of Housing and Urban Development (HUD) to support homebuyer counseling and additionally authorizes supplemental funds each year for pre-purchase counseling. In 2020 CHFA was awarded a \$140,723 Comprehensive Housing Counseling Grant to support counseling services to help individuals and families navigate their way on a path to homeownership.

Homebuyer Education Services	Но	ouseholds Served
Pre-purchase Homebuyer Education		673
Landlord Education		295
Financial Fitness Education		148
On-line (eHome) Homebuyer Education		1,785
Pre-Closing Homebuyer Education		44
	Total	2,945
One-on-One Counseling Services		Client Sessions
Pre-purchase Individual Financial Counseling		585
Foreclosure Prevention Counseling		241
	Total	826

Multifamily Rental Housing

The multifamily rental housing portfolio is made up of two different portfolios totaling 602 developments and 36,120 apartments located in 110 communities across the state.

The CHFA multifamily portfolio encompasses 314 developments and 24,970 apartments while the State-Sponsored multifamily housing portfolio (SSHP) is comprised of 288 developments and 11,150 apartments.

Developments in the CHFA multifamily portfolio are financed with a combination of CHFA financing, Federal 4% and 9% Low-Income Housing Tax Credits (LIHTCs), State and Federal Historic Tax Credits, State Housing Tax Credit Contributions (HTCCs), and private and/or public funds. Developments in the SSHP were originally funded and built using money appropriated through State statutory programs.

Low-Income Housing Tax Credit (LIHTC) Program

CHFA, the allocating agency for the Low-Income Housing Tax Credit (LIHTC) program, provides tax credits to developers who best identify and execute a plan to provide affordable housing to Connecticut's residents. In exchange for the tax credits, investors provide equity that is used to acquire, rehabilitate, or construct new affordable housing.

The allocation of LIHTCs is established by the Qualified Allocation Plan (QAP). Projects are rated and ranked and awarded points according to guidelines in the QAP. Among the categories ranked are:

- Rental Affordability Developments with identified supportive housing units, that will serve households @ or below 25% of the area median income (AMI), having mixed-income housing units, and housing preserved due to expiring use restrictions.
- Financial Efficiency & Sustainability Having cost-effective square foot costs.
- Local Impact Points awarded if a development is non-age restricted, located in a Priority Funding or Transit-Oriented Area, is an adaptive re-use of a brownfield, or located in a qualified census tract.

• Opportunity Characteristics – Points are given to developments located in a municipality where less than 10% of existing housing is deed-restricted or located in an Area of Opportunity.

Developments located in an Area of Opportunity will have non-age restricted units of which 50% or more (of total development count) will have 2 or more bedrooms. Points are given for development located in a municipality having below average poverty levels (State's average), an average to above average school performance rating, above average "Jobs to Population" ratio, and/or access to community/technical colleges.

During this reporting period the following 2020 Tax Credit Awardees were in a highly rated CHFA-described Area of Opportunity:

- 1. 540 New Park Avenue (West Hartford) 52 units
- 2. Armstrong Court Phase 3 (Greenwich) 42 units
- 3. Pequot Apartments (Waterford) 40 units
- Qualifications & Experience Applicants have successful past LIHTC developments
- State Sponsored Housing Portfolio (SSHP) Developments Includes projects in the existing portfolio with a goal of expansion of net new units of non-age restricted housing containing two or more bedrooms.

The QAP can be modified periodically to ensure that scoring and competitive ranking of LIHTC developments meet affordable housing needs and the priorities of the State. CHFA holds a public hearing to receive views and comments with respect to its LIHTC Program, its QAP, and its current priorities and policy goals.

Housing Connections of Connecticut

The Housing Connections of Connecticut program, a.k.a. the "Rural & Suburban Affordable Housing Technical Assistance Program," is jointly supported by the Local Initiatives Support Corporation (LISC) and assists local developers by providing an array of technical assistance ranging from the early stages of planning through project development and occupancy. For the last 14 years, CHFA has provided \$3.8 million in

program support, resulting in technical assistance to over 101 organizations, resulting in 622 new housing units, representing over \$115 million dollars of development investment in new affordable housing in Connecticut.

Affirmative Fair Housing

Applicants seeking CHFA investment or multifamily financing are required to complete a Fair Housing Marketing Plan. The Plan should include an outlined marketing strategy and outreach effort that identifies the market area, the group least likely to apply for housing, the method of marketing to be used, and the expected outcome of this marketing.

Affirmative Fair Marketing criteria is also included in CHFA Management Agreements. The Fair Housing Policy Statement of the Consolidated Application for Housing Development, administered between CHFA and DOH, requires that applicants complete a Fair Housing Impacts form. This form collects information such as:

- How will the project address fair housing i.e.: type of tenure
- How the project will serve income ranges that are under-represented in the located census tract
- How will the location of the project promote diversity

Once approved for financing, owners and property managers of CHFA financed properties are required to adhere to these fair marketing practices under the general operations and maintenance of properties. CHFA's Asset Management staff assures that all property owners in existing portfolios remain in compliance with regulatory agreements that include Fair Marketing laws and guidelines.

Monitoring and Compliance

CHFA monitors its multifamily portfolios for compliance and makes recommendations to property owners on how to more effectively meet their obligation to guarantee that fair marketing policies are established.

CHFA advises property owners to review their property's waiting lists to ensure the selection process remains fair and open; they are required to submit an Affirmatively Furthering Fair Housing Marketing Plan when a project obtains a CHFA investment.

CHFA tracks the household income of persons moving into as well as persons currently residing in a CHFA development to ensure compliance measures are met.

Promotion of Fair Housing Choice and Racial and Economic Choice

In accordance with C.G.S. 8-37bb, CHFA is required to document the effort of the agency in promoting fair housing choice and racial and economic integration. This data includes the racial composition of the occupants and persons on the waiting list of housing projects supervised by the agency.

A complete list of CHFA supervised developments may be found in the appendix summarizing household demographic info for those moving into a development. A similar summary by development can be found on persons on a waiting list.

CHFA Housing Portfolio Overview

Developments – 314

Total Apartments – 24,970

	< 25%	26%-50%	51%-80%	81%-100%	> 100%
Entering Residency	44.1%	33.4%	15.5%	3.3%	3.7%
In Residency	61.9%	27.0%	8.0%	1.7%	1.5%

	Entering Residency	In Residency	Waiting List
Asian	2.1%	1.5%	1.1%
African American	18.5%	20.1%	25.2%
Hispanic/Latino	21.2%	23.8%	26.3%
Other	3.5%	2.8%	1.5%
Unknown	16.0%	10.6%	18.3%
White/Non-Minority	38.7%	41.1%	27.7%

State Sponsored Housing Portfolio Overview

Developments – 288

Total Apartments – 11,150

	< 25%	25%-50%	51%-80%	81%-100%	> 100%
Entering Residency	62.4%	35.2%	2.5%	0.0%	0.0%
In Residency	70.7%	26.0%	3.1%	0.2%	0.0%

	Entering Residency	In Residency	Waiting List
Asian	1.5%	1.6%	1.7%
African American	14.2%	13.9%	16.3%
Hispanic/Latino	15.4%	12.8%	19.2%
Other	0.6%	1.0%	1.7%
Unknown	3.2%	0.9%	14.5%
White/Non-Minority	65.1%	69.8%	46.5%

Developments Placed-in-Service

Brook Hill Village (Suffield) – Family Housing

Rental Structure	Number of Units
6% at or below 25% AMI	3
21% at or below 50% AMI	10
73% at or below 60% AMI	35
Total	48
Funding Sources	Funding Sources
DOH CHAMP	\$6,423,012.00
4% LIHTC Net Proceeds	\$3,198,246.00
Deferred Development Fee	\$441,000.00
Energy Rebates	\$67,500.00
Column Financing Debt	\$895,323.00
Private Bank Loan	\$2,925,000.00

Shepherd Home (Middletown) – Supportive Housing



Rental Structure	Number of Units
41% at or below 25% AMI	13
59% at or below 50% AMI	19
Total	32
Funding Sources	Funding Sources
CHFA TEB Construction Loan	\$5,000,000.00
DOH CHAMP	\$3,427,034.00
4% LIHTC Net Proceeds	\$2,162,546.00
Federal Historic Tax Credit Net Proceeds	\$1,579,947.00
State Historic Tax Credit Net Proceeds	\$1,819,169.00
Deferred Development Fee	\$129,841.00
Solar Panel Equity	\$61,237.00
Columbus House Loan (Home Depot Grant)	\$150,000.00

Lawnhill Terrace Phase II (Stamford) – Family Housing



Rental Structure	Number of Units
100% at or below 60% AMI	60
Total	60
Funding Sources	Funding Sources
Energy Rebates	\$95,626.00
Reserves	\$1,200,000.00
4% LIHTC Net Proceeds	\$8,562,182.00
Deferred Developer Fee	\$725,000.00
DOH SSHP Loan	\$4,600,000.00
JP Morgan Chase Mortgage	\$1,225,000.00
Charter Oak Communities	\$3,690,000.00
HACS Capital City Funds	\$1,500,000.00
Rippowam Accrued Interest	\$1,686,545.00

Access Housing at Parker Place (Tolland) – Elderly Housing



Savings Institute


Cherry Apartments (Waterbury) – Family/Supportive Housing



Rental Structure	Number of Units
20% at or below 25% AMI	8
33% at or below 50% AMI	13
27% at or below 60% AMI	11
20% at or below 100% AMI	8
Total	40
Funding Sources	Funding Sources
Funding Sources DOH Affordable Housing	
	Funding Sources \$3,200,000.00
DOH Affordable Housing	
DOH Affordable Housing Program – FLEX	\$3,200,000.00 \$6,903,795.00
DOH Affordable Housing Program – FLEX 9% LIHTC Net Proceeds	\$3,200,000.00

\$1,838,628.00

616 New Park (West Hartford) – Family/Supportive Housing



Rental Structure		Number of Units
26% at or below 25% AMI		14
34% at or below 50% AMI		18
20% at or below 60% AMI		11
20% at Market Rate		11
	Total	54
Funding Sources		Funding Sources
DOH Affordable Housing		ŚĘ 000 000 00
Program – FLEX		\$5,000,000.00
9% LIHTC Net Proceeds		\$10,783,467.00
Deferred Developer Fee		\$589,652.00
Energy Rebates		\$112,500.00
Farmington Savings Bank		\$2,400,000.00
DECD Brownfield Loan		\$2,100,000.00
Owner/Sponsor Equity	_	\$1,104,002.00
Loan/Capital Contributions	5	

Proceeds

Meriden Commons Phase II (Meriden) – Family Housing



Rental Structure	Number of Units
19% at or below 25% AMI	15
32% at or below 50% AMI	24
28% at or below 60% AMI	21
21% at Market Rate	16
Т	otal 76
Funding Sources	Funding Sources
Funding Sources DOH Affordable Housing	v
	Funding Sources \$6,000,000.00
DOH Affordable Housing	v
DOH Affordable Housing Program – FLEX	\$6,000,000.00
DOH Affordable Housing Program – FLEX 9% LIHTC Net Proceeds	\$6,000,000.00 \$15,872,825.00

Teachers Corner (Hartford) – Family Housing



Rental Structure	Number of Units
3% at or below 25% AMI	2
17% at or below 50% AMI	10
10% at or below 190% AMI	6
70% at Market Rate	42
Total	60

Funding Sources	Funding Sources
CHFA TEB Construction Loan	\$11,000,000.00
DOH CHAMP	\$4,199,961.00
4% LIHTC Net Proceeds	\$1,208,381.00
DECD Brownfields Funds	\$560,000.00
Developer/Investor Cash Equity	\$1,290,481.00
Deferred Developer Fee	\$450,985.00
Eversource Grant	\$132,500.00
Capital Region Development Authority	\$4,000,000.00
Prudential 1 st Mortgage Loan	\$5,445,000.00
City of Hartford 3 rd Mortgage Loan	\$665,000.00

The Lofts at Ponemah Mills Phase II (Norwich) – Family Housing



Rental Structur	e	Number of Units
1% at or below	25% AMI	2
21% at or below	v 50% AMI	25
39% at or below	v 60% AMI	47
39% at or below	v 120% AMI	47
	Total	121

Funding Sources	Funding Sources
CHFA TEB Construction Loan	\$8,600,000.00
DOH CHAMP	\$6,100,000.00
4% LIHTC Net Proceeds	\$4,268,553.00
Federal Historic Tax Credit Net Proceeds	\$5,216,830.00
State Historic Tax Credit Net Proceeds	\$4,185,000.00
Developer/Investor Cash Equity	\$93,907.00
Deferred Developer Fee	\$908,000.00
CHFA TEB Funds	\$7,900,000.00
Sponsor Financing	\$4,050,000.00
Sponsor/Developer Financing	\$650,903.00

HANH RAD Group 1 (New Haven) – Elderly Housing



Rental Structure	Number of Units
32% at or below 50% AMI	46
68% at or below 60% AMI	98
Total	141
Funding Sources	Funding Sources
CHFA TEB Construction Loan	\$7,350,000.00
4% LIHTC Net Proceeds	\$7,124,000.00
CHFA TED Funds	\$4,825,000.00
HANH MTW Funds	\$5,269,197.00
CT Green Bank	\$1,080,000.00
Seller Note	\$10,400,000.00

Willow Creek Apartments Phase I (Hartford) – Family/Supportive Housing



Rental Structure	Number of Units
26% at or below 25% AMI	16
40% at or below 50% AMI	25
34% at or below 60% AMI	21
Total	62

Funding Sources	Funding Sources
DOH Affordable Housing	\$6,000,000.00
Program – Flex	\$0,000,000.00
Energy Rebate	\$145,700.00
9% LIHTC Net Proceeds	\$18,687,237.00
State Historic Tax Credit Net	\$500,000.00
Proceeds	\$500,000.00
Developer/Investor Cash Equity	\$62,462.00
Deferred Developer Fee	\$387,850.00
Bank of America	\$1,650,000.00
FHLB AHP	\$1,650,000.00
CHFA FAF Funds	\$574,000.00

Appendix

Glossary

АНР	Affordable Housing Program
AMI	Area Median Income
CDBG	Community Development Block Grant
СНАМР	Competitive Housing Assistance for Multifamily Properties
CHFA	Connecticut Housing Finance Authority
CRDA	Capital Region Development Authority
DAP	Downpayment Assistance Program
DECD	Department of Economic and Community Development
DOH	Department of Housing
FAF	Financial Adjustment Factor
FHLBB	Federal Home Loan Bank of Boston
FLEX	'Flexible Program' a.k.a. the 'Affordable Housing Program'
HANH	Housing Authority City of New Haven
HDF	Housing Development Fund
HOME	Home Investment Partnership Program
ΗΟΥΟ	Home of Your Own Program
HTCC	Housing Tax Credit Contribution
HUD	U.S. Department of Housing and Urban Development
ITA	Investment Trust Account
LIHTC	Low-Income Housing Tax Credit
MTW	Move to Work
NOI	Net Operating Income
QAP	Qualified Allocation Plan
R&R	Recruit and Retain
SSHP	State-Sponsored Housing Portfolio
TEB	Tax Exempt Bond

TOWN	CENSUS TRACT		LOAN COUNT	LOAN AMOUNT
ANDOVER	5281.00		3	621,192.00
		Sub Total	3	621,192.00
ANSONIA	1251.00		4	704,559.00
	1252.00		2	430,225.00
	1254.00		4	684,466.00
		Sub Total	10	1,819,250.00
ASHFORD	8301.00		1	109,125.00
		Sub Total	1	109,125.00
AVON	4621.01		1	210,000.00
	4621.02		1	196,377.00
		Sub Total	2	406,377.00
BARKHAMSTED	2901.00		4	817,059.00
		Sub Total	4	817,059.00
BEACON FALLS	3411.00		2	348,850.00
		Sub Total	2	348,850.00
BERLIN	4001.00		3	654,373.00
	4002.00		2	370,250.00
	4003.00		5	1,051,630.00
		Sub Total	10	2,076,253.00
BETHANY	1611.00		1	204,250.00
		Sub Total	1	204,250.00
BETHEL	2001.00		3	900,210.00
	2002.00		4	1,189,481.00
	2003.01		4	1,186,121.00
	2003.02		1	170,000.00
		Sub Total	12	3,445,812.00
BLOOMFIELD	4711.00		6	889,625.60
	4712.00		3	495,449.00
	4713.00		1	225,834.00
	4714.00		6	1,165,865.00
	4715.00		4	777,017.00
		Sub Total	20	3,553,790.60
BOZRAH	7131.00		1	205,640.00
		Sub Total	1	205,640.00
BRANFORD	1842.00		7	1,146,918.00
	1844.00		1	256,953.00
	1845.00		1	108,000.00
	1847.00		1	132,000.00
	1017.00	Sub Total	10	1,643,871.00
BRIDGEPORT	701.00	545 10(4)	3	552,196.00
	702.00		1	77,400.00
	705.00		1	79,297.00

Single Family First Mortgage Lending by Town & Census Tract

TOWN	CENSUS TRACT		LOAN COUNT	LOAN AMOUNT
	706.00		1	78,570.00
	711.00		2	419,417.00
	716.00		3	477,154.19
	719.00		1	288,000.00
	721.00		5	924,251.58
	722.00		1	164,900.00
	723.00		2	480,250.00
	724.00		1	266,750.00
	725.00		2	381,750.00
	726.00		1	89,000.00
	728.00		4	829,693.00
	729.00		5	1,031,570.00
	731.00		3	612,530.00
	734.00		1	234,671.00
	735.00		2	121,666.96
	738.00		4	411,445.78
	743.00		2	439,885.00
	744.00		3	419,082.50
		Sub Total	48	8,379,480.01
BRISTOL	4051.00		3	598,950.00
	4052.00		12	2,148,831.00
	4053.00		6	1,113,468.00
	4054.00		1	153,174.00
	4054.01		5	839,372.00
	4054.02		7	905,725.00
	4055.00		9	1,528,307.00
	4056.00		14	2,323,784.00
	4057.00		3	441,497.00
	4058.00		12	1,859,114.00
	4059.00		3	542,519.00
	4060.01		4	774,039.00
	4060.02		3	613,585.00
	4061.00		4	851,294.00
		Sub Total	86	14,693,659.00
BROOKFIELD	2051.00		2	513,500.00
	2052.00		1	255,290.00
	2053.00		2	327,610.00
		Sub Total	5	1,096,400.00
BROOKLYN	9051.00		4	980,904.00
		Sub Total	4	980,904.00
BURLINGTON	4101.01		3	648,411.00
	4101.02		1	228,960.00
		Sub Total	4	877,371.00
CANAAN	4256.00		2	325,593.00
		Sub Total	2	325,593.00

TOWN	CENSUS TRACT		LOAN COUNT	LOAN AMOUNT
CANTERBURY	9061.00		4	903,851.00
		Sub Total	4	903,851.00
CANTON	4641.01		2	441,350.00
	4641.02		3	410,760.00
		Sub Total	5	852,110.00
CHAPLIN	8150.00		4	871,786.00
		Sub Total	4	871,786.00
CHESHIRE	3431.02		1	162,960.00
	3432.00		2	447,164.00
	3433.00		1	274,845.00
	3434.00		4	808,082.00
		Sub Total	8	1,693,051.00
CHESTER	6001.00		1	217,600.00
		Sub Total	1	217,600.00
CLINTON	6101.00		4	933,175.00
	6102.00		3	440,263.00
	6103.00		2	494,871.00
		Sub Total	9	1,868,309.00
COLCHESTER	7141.01		3	490,605.00
	7141.03		4	806,962.00
	7141.04		5	1,001,610.00
		Sub Total	12	2,299,177.00
COLEBROOK	2931.00		1	216,015.00
		Sub Total	1	216,015.00
COLUMBIA	8601.00		3	537,897.00
		Sub Total	3	537,897.00
CORNWALL	2632.00		2	463,226.00
	2651.00		1	208,000.00
		Sub Total	3	671,226.00
COVENTRY	8501.00		3	687,487.00
	8502.00		3	447,928.00
		Sub Total	6	1,135,415.00
CROMWELL	5701.00		3	530,059.00
	5702.00		4	754,892.00
	5703.00		6	1,326,862.00
		Sub Total	13	2,611,813.00
DANBURY	2103.00		3	819,281.00
	2104.00		6	1,152,930.00
	2105.00		3	869,015.00
	2106.00		4	792,659.00
	2107.01		1	320,000.00
	2108.00		2	656,690.00
	2109.00		4	917,310.00
	2110.00		1	235,200.00
	2112.00		4	895,010.00

TOWN	CENSUS TRACT		LOAN COUNT	LOAN AMOUNT
	2113.00		4	1,160,180.00
	2114.00		2	470,450.00
		Sub Total	34	8,288,725.00
DEEP RIVER	6201.00		4	759,563.00
		Sub Total	4	759,563.00
DERBY	1201.00		5	743,775.00
	1202.00		1	182,692.00
		Sub Total	6	926,467.00
DURHAM	5851.00		4	889,623.00
		Sub Total	4	889,623.00
EASTFORD	9022.00		1	201,000.00
		Sub Total	1	201,000.00
EAST GRANBY	4701.00		6	1,027,157.00
		Sub Total	6	1,027,157.00
EAST HADDAM	5951.01		4	941,350.00
	5951.02		2	458,218.00
		Sub Total	6	1,399,568.00
EAST HAMPTON	5501.00		1	106,320.00
	5502.01		7	1,578,608.00
	5502.02		1	198,850.00
		Sub Total	9	1,883,778.00
EAST HARTFORD	5013.00		1	97,727.78
	5101.00		4	778,135.00
	5102.00		1	252,345.00
	5103.00		4	641,071.00
	5104.00		2	207,464.00
	5106.00		3	423,192.00
	5107.00		7	1,110,341.00
	5108.00		8	1,324,527.00
	5109.00		5	775,146.00
	5110.00		8	1,409,492.00
	5111.00		10	1,904,527.00
	5112.00		9	1,486,094.00
	5113.00		5	814,383.00
	5114.00		3	529,028.00
	5114.00	Sub Total	70	11,753,472.78
EAST HAVEN	1428.00	545 10141	1	176,199.00
LAST HAVEN	1801.00		2	422,211.00
	1802.00		1	181,778.00
	1802.00		1	216,000.00
	1805.00		2	334,553.00
	1805.00			
			3	546,951.00
	1806.02	Sub Tatal	2	292,100.00
EAST LYME	7161.01	Sub Total	12	2,169,792.00 300,762.00

TOWN	CENSUS TRACT		LOAN COUNT	LOAN AMOUNT
	7161.02		2	448,286.00
	8707.03		1	239,285.00
	8707.04		4	940,359.00
		Sub Total	8	1,928,692.00
EASTON	1051.00		1	373,117.00
		Sub Total	1	373,117.00
EAST WINDSOR	4841.00		9	1,526,381.00
	4842.00		6	1,013,980.00
		Sub Total	15	2,540,361.00
ELLINGTON	5351.00		7	1,434,835.00
	5352.00		9	1,788,436.00
		Sub Total	16	3,223,271.00
ENFIELD	4083.00		1	171,830.00
	4084.00		1	170,848.00
	4803.00		2	331,877.00
	4804.00		6	1,042,603.00
	4805.00		5	1,016,209.00
	4806.00		1	147,347.00
	4807.00		2	409,943.00
	4808.00		10	1,879,222.00
	4809.00		3	473,887.00
	4810.00		1	242,500.00
	4811.00		8	1,615,945.00
	4812.00		3	607,786.00
	4813.00		7	1,256,245.00
	5243.00		1	131,081.00
		Sub Total	51	9,497,323.00
ESSEX	6301.00		3	690,383.00
		Sub Total	3	690,383.00
FAIRFIELD	601.00		1	195,395.00
	602.00		1	412,250.00
	607.00		1	232,000.00
	608.00		1	323,000.00
	611.00		1	370,540.00
	612.00		1	400,000.00
	613.00		1	332,500.00
	614.00		1	213,750.00
	615.00		1	259,475.00
		Sub Total	9	2,738,910.00
FARMINGTON	4602.03		1	74,690.00
	4602.04		3	480,793.00
	4603.02		4	795,096.00
		Sub Total	8	1,350,579.00
FRANKLIN	7121.00		4	857,804.00
		Sub Total	4	857,804.00

TOWN	CENSUS TRACT		LOAN COUNT	LOAN AMOUNT
GLASTONBURY	5201.00		1	291,000.00
	5203.01		2	325,920.00
	5204.00		2	278,000.00
		Sub Total	5	894,920.00
GOSHEN	2961.00		1	227,950.00
		Sub Total	1	227,950.00
GRANBY	4681.01		2	447,411.00
	4681.02		6	1,259,806.00
		Sub Total	8	1,707,217.00
GRISWOLD	7091.00		2	442,805.00
	7092.00		6	1,042,391.00
		Sub Total	8	1,485,196.00
GROTON	7021.00		4	765,476.00
	7023.00		3	580,683.00
	7024.00		5	924,451.00
	7025.00		9	1,470,656.00
	7027.00		2	191,852.00
	7028.00		5	841,012.00
	7054.00		1	257,050.00
	8702.00		4	657,996.00
		Sub Total	33	5,689,176.00
HADDAM	5901.00		4	886,794.00
		Sub Total	4	886,794.00
HAMDEN	1651.00		4	673,308.00
	1654.00		1	200,000.00
	1655.00		2	425,894.00
	1656.00		6	939,679.00
	1657.00		4	735,521.00
	1658.01		2	328,780.00
	1658.02		5	1,042,524.00
	1659.00		2	502,461.00
	1660.01		3	695,567.00
	1660.02		4	662,877.00
		Sub Total	33	6,206,611.00
HAMPTON	8200.00		3	534,782.00
		Sub Total	3	534,782.00
HARTFORD	5001.00		2	392,754.00
	5002.00		3	387,518.00
	5005.00		1	142,500.00
	5013.00		1	109,804.14
	5014.00		1	220,924.00
	5015.00		1	200,720.00
	5018.00		1	216,015.00
	5023.00		10	1,774,020.17
	5024.00		5	849,962.00

TOWN	CENSUS TRACT		LOAN COUNT	LOAN AMOUNT
	5025.00		2	364,156.00
	5026.00		3	664,737.00
	5027.00		2	502,726.00
	5028.00		1	227,797.00
	5031.00		1	68,800.00
	5039.00		4	645,520.00
	5040.00		2	437,353.00
	5041.00		1	210,123.00
	5043.00		3	536,915.00
	5045.00		1	162,011.00
	5048.00		12	2,174,179.00
	5049.00		4	595,450.00
	5244.00		4	630,529.30
	5247.00		5	773,467.00
		Sub Total	70	12,287,980.61
HARTLAND	3301.00		1	129,980.00
		Sub Total	1	129,980.00
HARWINTON	2983.00		2	343,380.00
	2984.00		2	335,840.00
		Sub Total	4	679,220.00
HEBRON	5261.01		1	270,019.00
	5261.02		3	655,235.00
		Sub Total	4	925,254.00
KILLINGLY	9041.00		3	521,357.00
	9044.00		3	608,755.00
	9045.00		3	466,385.00
		Sub Total	9	1,596,497.00
KILLINGWORTH	6401.00		1	305,550.00
		Sub Total	1	305,550.00
LEBANON	8701.00		6	972,502.00
		Sub Total	6	972,502.00
LEDYARD	7011.00		9	1,595,074.00
	7012.00		5	897,331.00
		Sub Total	14	2,492,405.00
LISBON	7101.00		2	240,610.00
		Sub Total	2	240,610.00
LITCHFIELD	3005.00		3	658,325.00
		Sub Total	3	658,325.00
LYME	6501.00		1	208,695.00
		Sub Total	1	208,695.00
MADISON	1942.02		1	132,055.00
		Sub Total	1	132,055.00
MANCHESTER	5141.00		1	118,808.00
	5141.01		3	593,920.00
	5141.02		5	886,764.00

TOWN	CENSUS TRACT		LOAN COUNT	LOAN AMOUNT
	5142.00		4	486,964.00
	5143.00		12	2,057,933.00
	5144.00		6	857,642.00
	5145.00		10	1,722,385.00
	5146.00		7	1,056,687.94
	5147.00		4	753,850.00
	5148.00		2	307,450.00
	5149.00		5	908,645.00
	5150.00		5	862,306.00
	5151.01		1	141,200.00
	5151.02		1	259,650.00
	5152.00		4	837,067.00
		Sub Total	70	11,851,271.94
MANSFIELD	8815.00		1	145,500.00
		Sub Total	1	145,500.00
MARLBOROUGH	5241.00		1	211,105.00
		Sub Total	1	211,105.00
MERIDEN	1702.00		1	168,884.00
	1703.00		2	358,388.00
	1704.00		2	394,105.00
	1705.00		8	1,383,382.00
	1706.00		4	583,610.00
	1707.00		2	328,931.00
	1708.00		5	924,150.00
	1709.00		1	198,850.00
	1710.00		1	164,957.00
	1711.00		4	661,716.00
	1712.00		10	1,908,841.00
	1713.00		4	501,715.00
	1714.00		2	349,619.00
	1715.00		1	181,649.00
	1716.00		6	817,239.00
	1717.00		4	650,575.00
		Sub Total	57	9,576,611.00
MIDDLEBURY	3441.00		1	210,000.00
		Sub Total	1	210,000.00
MIDDLEFIELD	5801.00		4	754,522.00
		Sub Total	4	754,522.00
MIDDLETOWN	5411.00		3	574,681.00
	5412.00		7	1,316,610.00
	5413.00		6	789,457.00
	5414.01		3	644,785.00
	5414.02		2	282,270.00
	5416.00		1	116,850.00
	5417.00		5	840,643.00

TOWN	CENSUS TRACT		LOAN COUNT	LOAN AMOUNT
	5420.00		7	1,209,942.00
	5421.00		4	684,736.00
	5422.00		1	199,820.00
	6802.00		4	724,845.00
		Sub Total	43	7,384,639.00
MILFORD	1502.00		3	690,074.00
	1503.00		2	448,896.00
	1510.00		2	253,400.00
	1511.00		2	357,980.00
		Sub Total	9	1,750,350.00
MONROE	1003.00		1	246,905.00
		Sub Total	1	246,905.00
MONTVILLE	6952.01		4	730,960.00
	6952.02		7	1,287,905.00
	8705.01		9	1,600,584.00
	8705.02		3	583,065.00
		Sub Total	23	4,202,514.00
MORRIS	3031.00		1	122,500.00
		Sub Total	1	122,500.00
NAUGATUCK	3451.00		5	695,991.00
	3452.01		10	1,779,679.00
	3452.02		4	724,916.00
	3453.00		2	259,450.00
	3454.00		7	1,080,780.00
		Sub Total	28	4,540,816.00
NEW BRITAIN	4153.00		2	360,351.00
	4154.00		10	1,492,188.00
	4155.00		2	301,439.00
	4156.00		6	947,819.00
	4157.00		2	288,674.00
	4158.00		3	502,907.00
	4160.00		1	216,015.00
	4161.00		6	1,101,086.00
	4162.00		1	167,902.00
	4163.00		2	310,275.00
	4164.00		2	277,597.00
	4165.00		13	2,114,819.00
	4166.00		2	352,496.00
	4167.00		9	1,425,010.00
	4168.00		3	552,428.00
	4171.00		2	407,482.00
	4172.00		1	116,400.00
	4175.00		6	957,159.00
		Sub Total	73	11,892,047.00
NEW CANAAN	351.00		1	380,000.00

TOWN	CENSUS TRACT		LOAN COUNT	LOAN AMOUNT
		Sub Total	1	380,000.00
NEW FAIRFIELD	2201.00		2	388,640.00
	2202.00		1	382,837.00
	2203.00		4	952,515.00
		Sub Total	7	1,723,992.00
NEW HARTFORD	3061.00		3	646,716.00
		Sub Total	3	646,716.00
NEW HAVEN	1401.00		2	290,150.00
	1406.00		1	152,192.00
	1409.00		2	630,492.00
	1410.00		2	532,975.00
	1411.00		1	245,471.00
	1412.00		2	286,583.00
	1413.00		1	211,300.00
	1414.00		3	675,340.00
	1415.00		3	550,739.00
	1416.00		1	165,445.00
	1423.00		2	384,605.00
	1424.00		1	160,047.00
	1425.00		1	220,924.00
	1426.01		2	204,400.00
	1426.04		5	645,133.00
	1427.00		3	587,500.00
	1428.00		4	798,971.00
	1805.00		1	157,102.00
		Sub Total	37	6,899,369.00
NEWINGTON	4941.00		12	1,827,662.00
	4942.01		3	713,830.00
	4942.02		2	384,737.00
	4943.00		4	671,904.00
	4944.00		6	1,147,953.00
	4945.00		4	664,054.00
	4946.00		4	779,863.00
		Sub Total	35	6,190,003.00
NEW LONDON	6903.00		11	1,899,876.00
	6904.00		6	876,891.00
	6905.00		3	385,656.00
	6907.00		4	594,121.00
	6908.00		4	719,445.00
	6909.00		8	1,539,574.00
	8703.00		1	139,195.00
		Sub Total	37	6,154,758.00
NEW MILFORD	2531.00		4	759,350.00
	2532.00		2	437,250.00
	2533.00		3	540,233.00

TOWN	CENSUS TRACT		LOAN COUNT	LOAN AMOUNT
	2534.00		3	683,622.00
	2535.00		3	648,412.00
		Sub Total	15	3,068,867.00
NEWTOWN	2304.00		1	211,000.00
	2305.02		1	207,000.00
		Sub Total	2	418,000.00
NORFOLK	4256.00		1	116,400.00
		Sub Total	1	116,400.00
NORTH BRANFORD	1861.00		1	154,660.00
	1862.00		1	146,357.00
		Sub Total	2	301,017.00
NORTH HAVEN	1672.01		1	206,196.00
	1672.02		2	442,830.00
	1673.00		3	595,743.00
		Sub Total	6	1,244,769.00
NORTH STONINGTON	7071.00		2	381,034.00
		Sub Total	2	381,034.00
NORWALK	425.00		1	168,000.00
	426.00		3	850,428.00
	427.00		7	1,813,251.00
	428.00		1	319,500.00
	431.00		3	639,138.00
	433.00		2	681,200.00
	434.00		3	833,600.00
	435.00		1	390,594.00
	437.00		1	101,000.00
	438.00		4	1,422,578.00
	439.00		3	1,049,160.00
	440.00		1	144,000.00
	441.00		1	203,400.00
	442.00		1	210,000.00
	446.00		1	392,000.00
		Sub Total	33	9,217,849.00
NORWICH	6961.00		4	625,951.00
	6962.00		4	494,275.00
	6963.00		5	741,552.00
	6964.00		6	881,356.00
	6965.00		3	311,466.00
	6966.00		10	1,534,609.00
	6967.00		4	654,818.00
	6968.00		2	277,142.00
	6970.00		4	502,791.00
		Sub Total	42	6,023,960.00
OLD LYME	6601.02		1	157,102.00
		Sub Total	1	157,102.00

TOWN	CENSUS TRACT		LOAN COUNT	LOAN AMOUNT
OLD SAYBROOK	6701.00		2	514,055.00
		Sub Total	2	514,055.00
OXFORD	3461.01		1	166,250.00
	3461.02		1	200,000.00
		Sub Total	2	366,250.00
PLAINFIELD	9071.00		2	297,750.00
	9072.00		4	735,480.00
	9073.00		3	487,313.00
		Sub Total	9	1,520,543.00
PLAINVILLE	4204.00		4	683,205.00
	4205.00		4	563,396.00
	4206.00		9	1,264,522.00
	4207.00		5	990,194.00
		Sub Total	22	3,501,317.00
PLYMOUTH	4253.00		7	1,036,224.00
	4254.00		1	149,600.00
	4255.00		1	183,330.00
		Sub Total	9	1,369,154.00
POMFRET	9025.00		1	207,070.00
		Sub Total	1	207,070.00
PORTLAND	5601.00		4	753,531.00
	5602.00		2	366,477.00
		Sub Total	6	1,120,008.00
PRESTON	7001.00		2	442,945.00
		Sub Total	2	442,945.00
PROSPECT	3471.00		3	679,057.00
		Sub Total	3	679,057.00
PUTNAM	9031.00		1	227,272.00
	9032.00		1	135,600.00
		Sub Total	2	362,872.00
RIDGEFIELD	2452.00		1	310,400.00
		Sub Total	1	310,400.00
ROCKY HILL	4901.00		1	116,000.00
	5242.00		7	1,437,622.00
		Sub Total	8	1,553,622.00
SALEM	7151.00		3	644,581.00
		Sub Total	3	644,581.00
SCOTLAND	8250.00		3	529,843.00
		Sub Total	3	529,843.00
SEYMOUR	1301.01		3	657,686.00
	1301.02		1	218,862.00
	1302.00		3	447,414.00
		Sub Total	7	1,323,962.00
SHELTON	1101.00		2	288,900.00
	1102.01		5	1,215,149.00

TOWN	CENSUS TRACT		LOAN COUNT	LOAN AMOUNT
	1102.02		4	1,067,960.00
	1103.01		2	436,050.00
	1105.00		3	831,080.00
	1106.00		1	223,100.00
		Sub Total	17	4,062,239.00
SIMSBURY	4661.01		1	159,953.00
	4662.01		1	268,690.00
	4662.02		2	439,291.00
	4663.00		2	348,396.00
	4664.00		3	518,804.00
		Sub Total	9	1,735,134.00
SOMERS	5382.01		2	397,402.00
	5382.02		1	203,850.00
		Sub Total	3	601,252.00
SOUTHBURY	3481.25		1	133,600.00
		Sub Total	1	133,600.00
SOUTHINGTON	4301.00		4	726,280.00
	4302.01		3	594,675.00
	4302.02		2	494,130.00
	4302.03		2	398,256.00
	4303.01		2	479,393.00
	4303.02		2	318,400.00
	4304.00		4	746,964.00
	4305.00		4	936,530.00
	4306.01		3	502,578.00
	4306.02		3	571,050.00
		Sub Total	29	5,768,256.00
SOUTH WINDSOR	4871.00		1	213,600.00
	4872.01		4	899,258.00
	4872.02		1	206,196.00
	4874.00		6	1,163,709.00
	4875.00		6	706,676.00
		Sub Total	18	3,189,439.00
SPRAGUE	7111.00		2	463,891.00
		Sub Total	2	463,891.00
STAFFORD	8901.00		2	207,040.00
	8902.01		3	492,641.00
	8902.02		2	471,565.00
		Sub Total	7	1,171,246.00
STAMFORD	206.00		2	771,200.00
	208.00		1	453,960.00
	209.00		3	578,671.00
	210.00		2	734,450.00
	211.00		4	1,034,130.00
	212.00		3	704,225.00

TOWN	CENSUS TRACT		LOAN COUNT	LOAN AMOUNT
	213.00		1	392,850.00
	214.00		1	291,000.00
	215.00		1	210,000.00
	216.00		2	553,850.00
	217.00		9	1,999,090.00
	218.00		1	150,000.00
	218.02		1	279,360.00
	221.00		3	988,400.00
		Sub Total	34	9,141,186.00
STONINGTON	7021.00		1	221,160.00
	7051.01		1	233,394.00
	7051.02		1	168,780.00
	7052.00		2	447,888.00
	7054.00		2	434,300.00
		Sub Total	7	1,505,522.00
STRATFORD	801.00		2	375,768.00
	802.00		3	580,562.00
	804.00		3	522,860.00
	805.00		2	578,331.00
	808.00		4	978,646.00
	809.00		5	1,231,136.00
	811.00		2	546,750.00
	812.00		2	611,224.00
	813.00		2	422,091.00
		Sub Total	25	5,847,368.00
SUFFIELD	4771.01		1	196,425.00
	4771.02		4	640,660.00
	4772.00		2	469,394.00
		Sub Total	7	1,306,479.00
THOMASTON	3491.00		12	1,715,559.00
	3492.00		1	165,938.00
		Sub Total	13	1,881,497.00
THOMPSON	9002.00		1	132,890.00
		Sub Total	1	132,890.00
TOLLAND	5331.01		5	766,460.00
	5331.02		6	1,151,517.00
		Sub Total	11	1,917,977.00
TORRINGTON	3101.00		6	912,896.00
	3103.00		2	264,127.00
	3104.00		2	330,796.00
	3106.01		8	1,284,350.00
	3106.02		7	953,314.00
	3107.00		2	166,519.00
	3108.01		6	707,499.00
	3108.03		6	847,258.00

TOWN	CENSUS TRACT		LOAN COUNT	LOAN AMOUNT
	3108.04		5	563,920.08
		Sub Total	44	6,030,679.08
TRUMBULL	902.00		2	545,420.00
	903.00		2	536,300.00
	906.00		1	407,400.00
	907.00		1	435,000.00
		Sub Total	6	1,924,120.00
UNION	8902.01		1	159,065.00
		Sub Total	1	159,065.00
VERNON	5301.00		4	689,280.00
	5302.00		5	629,365.00
	5303.01		9	1,396,662.00
	5303.02		6	1,011,229.00
	5304.00		3	586,185.00
	5305.00		3	608,000.00
	5306.00		1	173,900.00
		Sub Total	31	5,094,621.00
VOLUNTOWN	7081.00		2	239,489.00
		Sub Total	2	239,489.00
WALLINGFORD	1751.00		1	181,002.00
	1752.00		1	104,220.00
	1753.00		3	631,065.00
	1754.00		1	152,192.00
	1755.00		13	2,338,699.00
	1756.00		5	1,006,080.00
	1757.00		1	193,030.00
	1759.00		3	490,685.00
	1760.00		1	221,260.00
		Sub Total	29	5,318,233.00
WATERBURY	3502.00		2	279,426.00
	3503.00		1	114,880.00
	3508.00		1	180,667.00
	3509.00		3	676,771.00
	3510.00		6	733,576.00
	3511.00		2	191,090.00
	3512.00		1	69,937.00
	3513.00		4	490,823.00
	3514.00		1	116,991.0
	3515.00		6	767,858.00
	3516.00		1	166,528.00
	3516.01		7	1,012,627.00
	3516.02		6	851,259.00
	3517.00		1	122,735.00
	3518.00		11	1,522,643.00
	3519.00		1	92,070.00

TOWN	CENSUS TRACT		LOAN COUNT	LOAN AMOUNT
	3520.00		7	1,145,813.00
	3521.00		8	1,104,014.00
	3523.00		1	235,653.00
	3524.00		4	610,875.00
	3525.00		2	314,203.00
	3526.00		10	1,408,784.00
	3527.01		6	662,400.00
	3527.02		7	988,757.00
	3528.00		6	891,744.00
		Sub Total	105	14,752,124.00
WATERFORD	6933.00		8	1,477,510.00
	6934.00		7	1,276,191.00
	6935.00		1	228,999.00
	6936.00		4	690,050.00
	6937.00		2	408,160.00
		Sub Total	22	4,080,910.00
WATERTOWN	3601.00		7	1,041,183.00
	3602.00		6	1,202,340.00
	3603.00		4	765,083.00
	3604.00		10	1,777,078.00
		Sub Total	27	4,785,684.00
WEST HARTFORD	4962.00		6	1,151,225.00
	4963.00		2	465,590.00
	4967.00		3	571,088.00
	4968.00		7	1,363,687.00
	4969.00		3	577,125.00
	4971.00		1	88,000.00
	4972.00		1	237,553.00
	4973.00		1	232,800.00
		Sub Total	24	4,687,068.00
WEST HAVEN	1542.00		2	272,579.00
	1546.00		1	169,866.00
	1547.00		4	789,859.00
	1548.00		3	514,547.00
	1549.00		1	148,410.00
	1550.00		3	647,133.00
	3615.00		1	158,100.00
		Sub Total	15	2,700,494.00
WESTON	552.00		1	424,500.00
		Sub Total	1	424,500.00
WESTPORT	506.00		1	334,400.00
		Sub Total	1	334,400.00
WETHERSFIELD	4922.00		8	1,839,735.00
	4923.00		11	1,922,679.00
	4924.00		4	850,108.00

TOWN	CENSUS TRACT		LOAN COUNT	LOAN AMOUNT
	4925.00		1	247,000.00
		Sub Total	24	4,859,522.00
WILLINGTON	8401.00		3	591,687.00
		Sub Total	3	591,687.00
WILTON	452.00		1	127,500.00
		Sub Total	1	127,500.00
WINCHESTER	3201.00		2	276,030.00
	3202.00		2	222,464.00
		Sub Total	4	498,494.00
WINDHAM	8003.00		4	622,001.00
	8004.00		2	266,954.00
	8005.00		5	1,026,734.00
	8006.00		2	353,479.00
	8007.00		3	444,660.00
		Sub Total	16	2,713,828.00
WINDSOR	4731.00		7	1,446,751.00
	4734.00		3	653,978.00
	4735.01		2	467,540.00
	4735.02		2	507,250.00
	4736.01		2	399,804.00
	4736.02		2	444,797.00
	4737.00		13	2,339,033.00
	4738.00		3	489,979.00
		Sub Total	34	6,749,132.00
WINDSOR LOCKS	4761.00		9	1,512,227.00
	4762.00		3	569,705.00
	4763.00		6	907,478.00
		Sub Total	18	2,989,410.00
WOLCOTT	3611.00		7	1,432,937.00
	3612.00		4	678,123.00
	3613.00		5	930,549.00
		Sub Total	16	3,041,609.00
WOODSTOCK	9011.00		2	349,550.00
		Sub Total	2	349,550.00
		Grand Total	1,998	367,812,823.02

Downpayment Assistance Program Lending by Town & Census Tract

TOWN	CENSUS TRACT		LOAN COUNT	LOAN AMOUNT
ANDOVER	5281.00		1	6,475.00
		Sub Total	1	6,475.00
ANSONIA	1251.00		1	7,035.00
	1252.00		2	12,275.00
	1254.00		3	19,187.00
		Sub Total	6	38,497.00
BARKHAMSTED	2901.00		3	18,929.00
		Sub Total	3	18,929.00
BERLIN	4003.00		1	9,495.00
		Sub Total	1	9,495.00
BETHEL	2002.00		1	10,325.00
	2003.01		1	12,250.00
		Sub Total	2	22,575.00
BLOOMFIELD	4711.00		2	10,713.00
	4712.00		2	11,585.00
	4713.00		1	8,050.00
	4714.00		2	11,735.00
	4715.00		2	13,877.00
		Sub Total	9	55,960.00
BRANFORD	1842.00		3	16,362.00
		Sub Total	3	16,362.00
BRIDGEPORT	702.00		1	8,880.00
	705.00		1	3,000.00
	721.00		2	11,000.00
	723.00		1	10,780.00
	728.00		3	21,525.00
	729.00		2	11,496.00
	743.00		1	9,205.00
	744.00		1	5,950.00
		Sub Total	12	81,836.00
BRISTOL	4051.00		1	5,775.00
	4052.00		3	16,422.00
	4053.00		6	35,271.00
	4054.01		2	13,142.00
	4054.02		2	7,530.00
	4055.00		6	35,940.00
	4056.00		11	65,320.00
	4057.00		2	10,150.00
	4058.00		6	31,492.00
	4060.01		2	10,628.00
	4060.02		1	7,700.00
	4061.00		3	21,498.00

TOWN	CENSUS TRACT		LOAN COUNT	LOAN AMOUNT
		Sub Total	45	260,868.00
BROOKLYN	9051.00		1	9,625.00
		Sub Total	1	9,625.00
BURLINGTON	4101.01		3	18,640.00
		Sub Total	3	18,640.00
CANAAN	4256.00		1	6,930.00
		Sub Total	1	6,930.00
CANTERBURY	9061.00		1	6,860.00
		Sub Total	1	6,860.00
CANTON	4641.02		1	3,840.00
		Sub Total	1	3,840.00
CHAPLIN	8150.00		2	18,127.00
		Sub Total	2	18,127.00
CHESHIRE	3431.02		1	5,040.00
	3432.00		2	14,642.00
		Sub Total	3	19,682.00
CLINTON	6102.00		1	3,897.00
	6103.00		1	8,960.00
		Sub Total	2	12,857.00
COLEBROOK	2931.00		1	7,700.00
		Sub Total	1	7,700.00
COLUMBIA	8601.00		2	12,950.00
		Sub Total	2	12,950.00
CORNWALL	2632.00		1	9,765.00
		Sub Total	1	9,765.00
COVENTRY	8501.00		2	14,998.00
	8502.00		3	14,366.00
		Sub Total	5	29,364.00
CROMWELL	5701.00		3	16,451.00
	5702.00		4	23,732.00
	5703.00		3	23,290.00
		Sub Total	10	63,473.00
DANBURY	2103.00		2	12,748.00
	2106.00		1	10,937.00
	2108.00		1	9,395.00
	2112.00		1	4,890.00
	2113.00		1	9,570.00
		Sub Total	6	47,540.00
DEEP RIVER	6201.00		1	3,990.00
		Sub Total	1	3,990.00
DERBY	1201.00		1	6,270.00
		Sub Total	1	6,270.00
DURHAM	5851.00		2	16,100.00
		Sub Total	2	16,100.00
EAST GRANBY	4701.00		1	6,188.00

TOWN	CENSUS TRACT		LOAN COUNT	LOAN AMOUNT
		Sub Total	1	6,188.00
EAST HADDAM	5951.02		2	14,077.00
		Sub Total	2	14,077.00
EAST HAMPTON	5501.00		1	9,975.00
	5502.01		2	15,987.00
	5502.02		1	6,150.00
		Sub Total	4	32,112.00
EAST HARTFORD	5101.00		3	20,885.00
	5102.00		1	6,322.00
	5103.00		3	17,500.00
	5104.00		1	4,200.00
	5107.00		5	26,529.00
	5108.00		5	27,662.00
	5109.00		4	22,817.00
	5110.00		5	29,942.00
	5111.00		5	33,990.00
	5112.00		7	43,703.00
	5113.00		2	10,007.00
	5114.00		1	5,250.00
		Sub Total	42	248,807.00
EAST HAVEN	1428.00		1	6,280.00
	1801.00		2	11,483.00
	1802.00		1	5,622.00
	1805.00		1	5,847.00
	1806.01		1	4,988.00
	1806.02		1	3,000.00
		Sub Total	7	37,220.00
EAST LYME	7161.01		1	8,050.00
	7161.02		1	7,175.00
	8707.03		1	8,529.00
		Sub Total	3	23,754.00
EASTON	1051.00		1	13,300.00
		Sub Total	1	13,300.00
EAST WINDSOR	4841.00		3	18,490.00
	4842.00		3	17,167.00
		Sub Total	6	35,657.00
ELLINGTON	5351.00		4	29,377.00
	5352.00		3	20,885.00
		Sub Total	7	50,262.00
ENFIELD	4083.00		1	6,125.00
	4084.00		1	6,090.00
	4803.00		1	5,810.00
	4804.00		4	23,759.00
	4805.00		3	21,963.00
	4806.00		1	8,085.00

TOWN	CENSUS TRACT		LOAN COUNT	LOAN AMOUN
	4807.00		2	13,670.00
	4808.00		5	35,035.00
	4809.00		2	9,745.00
	4810.00		1	7,500.00
	4811.00		5	31,197.00
	4812.00		3	21,665.00
	4813.00		4	21,499.00
	5243.00		1	4,672.00
		Sub Total	34	216,815.00
FARMINGTON	4603.02		2	12,696.00
		Sub Total	2	12,696.00
FRANKLIN	7121.00		2	14,900.00
		Sub Total	2	14,900.00
GLASTONBURY	5203.01		1	4,830.00
		Sub Total	1	4,830.00
GRANBY	4681.02		1	5,023.00
		Sub Total	1	5,023.00
GRISWOLD	7091.00		1	8,046.00
	7092.00		2	12,477.00
		Sub Total	3	20,523.00
GROTON	7021.00		1	7,420.00
	7023.00		3	16,581.00
	7024.00		1	8,960.00
	7025.00		6	35,429.00
	7027.00		1	3,000.00
	7028.00		1	4,620.00
	8702.00		2	10,757.00
		Sub Total	15	86,767.00
HADDAM	5901.00		3	20,696.00
		Sub Total	3	20,696.00
HAMDEN	1651.00		2	11,975.00
	1655.00		1	6,930.00
	1656.00		3	17,846.00
	1657.00		1	5,880.00
	1658.01		1	4,020.00
	1658.02		2	17,955.00
	1660.01		2	16,047.00
	1660.02		2	14,379.00
		Sub Total	14	95,032.00
HAMPTON	8200.00		2	11,780.00
-		Sub Total	2	11,780.00
HARTFORD	5001.00		1	7,875.00
	5002.00		1	5,320.00
	5015.00		1	7,280.00
	5018.00		1	7,700.00

TOWN	CENSUS TRACT		LOAN COUNT	LOAN AMOUNT
	5023.00		4	23,730.00
	5024.00		6	39,742.00
	5025.00		1	5,495.00
	5026.00		2	15,015.00
	5027.00		1	9,275.00
	5039.00		1	5,249.00
	5040.00		1	8,400.00
	5041.00		1	6,624.00
	5043.00		3	18,315.00
	5045.00		1	7,700.00
	5048.00		4	26,366.00
	5049.00		2	11,550.00
	5244.00		1	6,510.00
	5247.00		3	17,234.00
		Sub Total	35	229,380.00
HARWINTON	2983.00		1	4,170.00
		Sub Total	1	4,170.00
HEBRON	5261.02		1	3,506.00
		Sub Total	1	3,506.00
KILLINGLY	9044.00		1	5,880.00
	9045.00		3	15,746.00
		Sub Total	4	21,626.00
LEBANON	8701.00		2	7,905.00
		Sub Total	2	7,905.00
LEDYARD	7011.00		6	33,637.00
	7012.00		2	14,441.00
		Sub Total	8	48,078.00
LITCHFIELD	3005.00		1	7,395.00
		Sub Total	1	7,395.00
MANCHESTER	5141.00		1	4,235.00
	5141.02		3	18,762.00
	5142.00		2	10,560.00
	5143.00		5	30,550.00
	5144.00		3	15,995.00
	5145.00		3	17,048.00
	5146.00		5	25,732.00
	5147.00		2	13,143.00
	5149.00		2	10,326.00
	5150.00		2	12,270.00
	5152.00		1	9,975.00
		Sub Total	29	168,596.00
MARLBOROUGH	5241.00		1	7,525.00
		Sub Total	1	7,525.00
MERIDEN	1702.00		1	6,020.00
	1703.00		2	12,775.00

TOWN	CENSUS TRACT		LOAN COUNT	LOAN AMOUNT
	1704.00		2	12,025.00
	1705.00		5	32,458.00
	1706.00		3	14,867.00
	1707.00		1	5,950.00
	1708.00		5	32,942.00
	1710.00		1	5,880.00
	1711.00		1	5,337.00
	1712.00		5	29,657.00
	1713.00		2	10,115.00
	1714.00		1	5,940.00
	1715.00		1	6,475.00
	1716.00		3	15,665.00
	1717.00		4	27,839.00
		Sub Total	37	223,945.00
MIDDLEFIELD	5801.00		2	12,120.00
		Sub Total	2	12,120.00
MIDDLETOWN	5411.00		2	13,272.00
	5412.00		2	11,555.00
	5413.00		2	7,650.00
	5414.02		1	5,610.00
	5417.00		2	13,756.00
	5420.00		4	25,680.00
	5422.00		2	10,037.00
	6802.00		1	6,475.00
		Sub Total	16	94,035.00
MILFORD	1503.00		1	6,747.00
		Sub Total	1	6,747.00
MONTVILLE	6952.01		2	11,040.00
	6952.02		4	21,403.00
	8705.01		2	12,460.00
	8705.02		1	7,000.00
		Sub Total	9	51,903.00
NAUGATUCK	3451.00		1	7,525.00
	3452.01		5	30,316.00
	3454.00		3	17,113.00
		Sub Total	9	54,954.00
NEW BRITAIN	4153.00		2	12,231.00
	4154.00		9	50,302.00
	4155.00		1	4,780.00
	4156.00		7	41,195.00
	4157.00		2	10,290.00
	4158.00		2	11,640.00
	4159.00		1	4,445.00
	4160.00		1	7,700.00
	4161.00		3	21,609.00

TOWN	CENSUS TRACT		LOAN COUNT	LOAN AMOUNT
	4163.00		2	11,060.00
	4164.00		1	6,042.00
	4165.00		5	26,987.00
	4167.00		4	22,575.00
	4168.00		4	24,493.00
	4171.00		2	13,930.00
	4175.00		4	25,855.00
		Sub Total	50	295,134.00
NEW FAIRFIELD	2202.00		1	12,755.00
	2203.00		2	15,430.00
		Sub Total	3	28,185.00
NEW HARTFORD	3061.00		1	9,222.00
		Sub Total	1	9,222.00
NEW HAVEN	1406.00		1	5,425.00
	1410.00		1	9,525.00
	1415.00		2	12,180.00
	1424.00		1	5,705.00
	1425.00		1	7,875.00
	1426.04		1	4,935.00
	1427.00		2	12,000.00
	1428.00		1	6,825.00
		Sub Total	10	64,470.00
NEWINGTON	4941.00		2	8,611.00
	4942.01		2	18,358.00
	4942.02		1	5,337.00
	4943.00		1	7,840.00
	4944.00		3	21,365.00
	4945.00		2	11,725.00
		Sub Total	11	73,236.00
NEW LONDON	6903.00		4	26,336.00
	6904.00		2	8,585.00
	6905.00		1	4,690.00
	6907.00		3	16,187.00
	6908.00		1	4,800.00
	6909.00		1	5,685.00
		Sub Total	12	66,283.00
NEW MILFORD	2531.00		3	21,462.00
	2533.00		3	17,820.00
	2535.00		1	9,150.00
		Sub Total	7	48,432.00
NORTH BRANFORD	1862.00		1	5,217.00
		Sub Total	1	5,217.00
NORTH HAVEN	1672.01		1	7,350.00
	1672.02		1	8,785.00
		Sub Total	2	16,135.00

TOWN	CENSUS TRACT		LOAN COUNT	LOAN AMOUNT
NORTH STONINGTON	7071.00		2	12,850.00
		Sub Total	2	12,850.00
NORWALK	434.00		1	6,450.00
	435.00		1	13,923.00
	438.00		1	14,700.00
	439.00		1	12,240.00
		Sub Total	4	47,313.00
NORWICH	6961.00		4	22,312.00
	6962.00		2	9,907.00
	6963.00		3	15,085.00
	6964.00		4	19,026.00
	6965.00		1	3,780.00
	6966.00		3	15,028.00
	6967.00		3	17,742.00
	6968.00		1	4,635.00
	6970.00		2	9,385.00
		Sub Total	23	116,900.00
OLD SAYBROOK	6701.00		1	8,350.00
		Sub Total	1	8,350.00
PLAINFIELD	9071.00		1	5,250.00
	9072.00		1	3,298.00
		Sub Total	2	8,548.00
PLAINVILLE	4204.00		1	5,565.00
	4205.00		2	11,392.00
	4206.00		4	20,900.00
	4207.00		3	23,205.00
		Sub Total	10	61,062.00
PLYMOUTH	4253.00		6	32,495.00
	4255.00		1	5,670.00
		Sub Total	7	38,165.00
PORTLAND	5601.00		1	4,480.00
		Sub Total	1	4,480.00
PRESTON	7001.00		1	6,770.00
		Sub Total	1	6,770.00
ROCKY HILL	5242.00		2	14,727.00
		Sub Total	2	14,727.00
SEYMOUR	1301.01		1	8,645.00
	1301.02		1	7,801.00
	1302.00		2	12,145.00
		Sub Total	4	28,591.00
SHELTON	1102.01		3	30,266.00
	1105.00		1	9,720.00
		Sub Total	4	39,986.00
SIMSBURY	4661.01		1	4,947.00
	4662.01		1	8,310.00

TOWN	CENSUS TRACT		LOAN COUNT	LOAN AMOUNT
	4662.02		1	8,663.00
	4664.00		2	11,627.00
		Sub Total	5	33,547.00
SOUTHINGTON	4301.00		1	8,225.00
	4302.02		1	5,949.00
	4304.00		2	13,420.00
	4305.00		1	6,750.00
	4306.01		2	9,894.00
		Sub Total	7	44,238.00
SOUTH WINDSOR	4872.01		2	14,460.00
	4874.00		2	13,125.00
		Sub Total	4	27,585.00
STAFFORD	8901.00		3	14,095.00
	8902.01		1	5,530.00
	8902.02		1	7,700.00
		Sub Total	5	27,325.00
STONINGTON	7051.01		1	8,319.00
	7054.00		1	5,700.00
		Sub Total	2	14,019.00
STRATFORD	802.00		1	8,575.00
	804.00		2	11,515.00
	805.00		1	10,815.00
	809.00		2	15,325.00
	811.00		1	8,250.00
	812.00		1	11,287.00
	813.00		1	10,412.00
		Sub Total	9	76,179.00
SUFFIELD	4772.00		1	8,607.00
		Sub Total	1	8,607.00
THOMASTON	3491.00		5	26,825.00
	3492.00		1	5,915.00
		Sub Total	6	32,740.00
TOLLAND	5331.01		2	13,475.00
	5331.02		4	25,636.00
		Sub Total	6	39,111.00
TORRINGTON	3101.00		4	17,712.00
	3103.00		1	5,390.00
	3104.00		2	11,721.00
	3106.01		3	14,346.00
	3106.02		5	24,391.00
	3107.00		1	3,343.00
	3108.01		2	7,170.00
	3108.03		4	20,615.00
	3108.04		3	12,073.00
		Sub Total	25	116,761.00

TOWN	CENSUS TRACT		LOAN COUNT	LOAN AMOUN
TRUMBULL	902.00		1	8,580.00
		Sub Total	1	8,580.00
UNION	8902.01		1	5,670.00
		Sub Total	1	5,670.00
VERNON	5301.00		3	17,904.00
	5302.00		3	16,038.00
	5303.01		5	25,942.00
	5303.02		1	5,460.00
	5304.00		3	20,895.00
	5305.00		1	7,050.00
	5352.00		1	4,140.00
		Sub Total	17	97,429.00
WALLINGFORD	1753.00		1	7,175.00
	1754.00		1	5,425.00
	1755.00		1	6,821.00
	1756.00		2	13,533.00
	1759.00		1	7,696.00
		Sub Total	6	40,650.00
WATERBURY	3502.00		1	4,480.00
	3503.00		1	4,095.00
	3508.00		1	6,440.00
	3509.00		2	6,813.00
	3510.00		3	13,685.00
	3511.00		1	3,600.00
	3513.00		3	12,865.00
	3514.00		2	9,140.00
	3515.00		4	19,345.00
	3516.00		1	5,936.00
	3516.01		3	14,910.00
	3516.02		4	23,810.00
	3517.00		1	4,375.00
	3518.00		3	14,210.00
	3520.00		4	20,362.00
	3521.00		2	12,390.00
	3523.00		1	8,400.00
	3524.00		2	12,320.00
	3525.00		2	11,200.00
	3526.00		7	35,042.00
	3527.01		1	4,091.00
	3527.02		6	30,695.00
	3528.00		4	20,062.00
	0020.00	Sub Total	59	298,266.00
WATERFORD	6933.00	545 10(4)	2	15,225.00
	6934.00		5	32,385.00
	6935.00		1	7,082.00

TOWN	CENSUS TRACT		LOAN COUNT	LOAN AMOUNT
	6936.00		1	4,800.00
		Sub Total	9	59,492.00
WATERTOWN	3602.00		1	10,080.00
	3604.00		5	30,800.00
		Sub Total	6	40,880.00
WESTBROOK	6801.00		1	4,500.00
		Sub Total	1	4,500.00
WEST HARTFORD	4963.00		1	8,326.00
	4967.00		1	5,100.00
	4968.00		5	32,916.00
	4969.00		2	12,425.00
		Sub Total	9	58,767.00
WEST HAVEN	1541.00		1	5,950.00
	1542.00		1	3,450.00
	1547.00		1	7,035.00
	1548.00		2	8,697.00
	1549.00		1	4,590.00
	1550.00		1	7,500.00
		Sub Total	7	37,222.00
WETHERSFIELD	4922.00		5	38,759.00
	4923.00		1	6,825.00
	4924.00		2	12,696.00
		Sub Total	8	58,280.00
WILLINGTON	8401.00		1	7,000.00
		Sub Total	1	7,000.00
WINCHESTER	3201.00		1	4,546.00
		Sub Total	1	4,546.00
WINDHAM	8003.00		2	7,949.00
	8004.00		2	9,555.00
	8005.00		1	7,123.00
	8006.00		2	12,600.00
	8007.00		1	4,725.00
		Sub Total	8	41,952.00
WINDSOR	4731.00		1	9,625.00
	4734.00		2	17,237.00
	4736.01		1	6,195.00
	4736.02		2	17,500.00
	4737.00		8	50,059.00
	4738.00		1	4,935.00
		Sub Total	15	105,551.00
WINDSOR LOCKS	4761.00		5	31,323.00
	4762.00		3	21,148.00
	4763.00		1	7,700.00
		Sub Total	9	60,171.00
WOLCOTT	3611.00		6	39,356.00

TOWN	CENSUS TRACT		LOAN COUNT	LOAN AMOUNT
WOLCOTT	3612.00		2	11,885.00
	3613.00		2	13,274.00
		Sub Total	10	64,515.00
		Grand Total	827	5,104,673.00

Multifamily: CHFA Portfolio of Persons Entering Residence

				Income as a Percent of AMI				Race/Ethnic Type							
			# of						Non-	African	Hispanic	,			Total # of
Development	Municipality	Housing Type	UNITS	<25%	25%-50%	51%-80%	81%-100%	>100%	Minority	American	Latino	Othe	r Asiar	n Unknown	reported units
11 Erwin Place (fka Don B. Oquendo Co-Op)	New Britain	Family	6	Not Required	to Report										
117 Wells (fka First Church Village)	Wethersfield	Elderly	75	4	1	0	0	C) 4	1	() (D (0 C	5
213 Buckingham Street	Hartford	Family	24	Not Required	to Report										
24 Colony Street	Meriden	Family	63												
272 Cleveland Ave (fka Cleve. Ave Coop REO)	Hartford	Family	10	Not Required	to Report										
323 Fairfield Ave. at Bijou Square	Bridgeport	Family	84	Not Required	to Report										
333 State Street	Bridgeport	Family	65	Not Required	to Report										
451 Putnam Ave.(fka Shai LeVA)	Hamden	Supportive	17	2		0	0	0) 0	1	() '	1 (0 0	2
54 Grand Street	Middletown	Family	3												
Alfred E. Plant Elderly Housing	West Hartford	Elderly	137	10	0	0	0	0) 8	2	() (0 (0 0	10
American Legion Housing	Griswold	Supportive	18	2		0	0	0		1) (0	1 0	
Amston Village	Colchester	Elderly	32	0		-	0	0		0	() (0 (0 1	
Anvil Place (fka New Royal Bride)	New Britain	Elderly	28	2	-	-	0	0		2				0 0	
Arch Street Housing (aka Friendship Service Ctr)	New Britain	Supportive	21	-						-				<u> </u>	
Areyto Apts. (fka Casa Bridgeport)	Bridgeport	Supportive	20	3	1	0	0	0	0 0	4	() (0 0	4
Armstrong Court Phase 1	Greenwich	Family	18	Under Const	-	0	•		, <u> </u>			, ·	· ·	0 0	
ArtLoftWest	New Haven	Family	18	Not Required											
Artspace Norwich	Norwich	Family	58	Not Required			0	C) 6	2	(0 0	0 3	11
Artspace Windham	Windham	Family	48	7		-	0	0	-	2				0 0 0 0	
Atlantic Park Apts.	Stamford		27	· · ·	0		0		, ,	2			, ,	0 0	10
Augustus Manor		Supportive												0 0	3
•	Stamford	Elderly	105	3	-	-	0	0		2			-	0 0	
Avery Heights	Groton	Elderly	105	6		÷	0	0		0		-		0 0	
Bamum House	Bridgeport	Elderly	84	11	-	-	0	0		5				0 0	
Bayview Towers	Stamford	Family	200	9	-	-	0	0	, <u> </u>	10				0 0	
Beechwood Gardens	New Haven	Family	82	5			0	C	- -	10				0 0	
Berry Patch I	South Windsor	Elderly	102	4	_	-	0	C		0			-	0 0	-
Berry Patch II	South Windsor	Elderly	94	4	6	0	0	0	8 (2	() (0 (0 0	10
Bethel A M E	Norwalk	Family	10												
Beth-El Mutual Housing (aka Liberty Pointe)	Milford	Supportive	5												
Bigelow Commons	Enfield	Family	471	13	27	87	17	46	5 131	11	7	2	3	2 11	190
Billings Forge Apartments	Hartford	Family	112												
Birch Meadow	Manchester	Elderly	100	2	8	0	0	C) 7	3	() (0 (0 C	10
Bloomfield Specialty Housing	Bloomfield	Family	38												
Boulder Ridge	Canton	Elderly	98	4	4	0	0	0) 7	0	() () (0 1	8
Bradley Estates I	Meriden	Family	74	2	0	0	0	0) 1	0	1	() (0 0	2
Bradley Estates II	Meriden	Family	42	3	2	0	0	C) 2	2	1	1 () (0 C	5
Brick Row	Windham	Supportive	30	2	0	0	0	C) 1	0	1	(0 (0 0	2
Bridgeport Elderly (fka 2400 North Avenue)	Bridgeport	Elderly	85	3	1	0	0	C) 1	0	3	3 () (0 0	
Brookfield Village	Brookfield	Family	48	4	10	1	0	0) 10	1	3	3 (0	1 0	15
Brookside Commons Apartments	East Hartford	Family	258	15	26	12	0	0		0	() (0 (0 53	
Brookside Phase I (fka West Rock Phase I)	New Haven	Family	101									-	-		
Brookside Village Apts.	Stonington	Elderly	160	15	1	0	0	0) 15	1	() (0 0	16
Brytania Square (fka Pinnacle Heights Ext.)	New Britain	Family	66	4		-	0			0				0 4	
Burritt House	New Britain	Elderly	65	7			0			0				0 0	
Byam Village	Waterbury	Family	46	5	-	÷	0			3			-	0 0	
Canterbury Gardens	New Haven	Supportive	34			0	0		/ -					0 0	0
Canton Specialty Housing	Canton	Family	40												
Capitol Towers Apartments				40		0				2				0 0	40
	Hartford	Elderly	144	12		-	0	0							
Carmen Romano (fka Parnell Place)	North Haven	Elderly	103	3	-	-	0	0		2				0 0	
Casa De Francisco	Hartford	Supportive	50	7	0	0	0	0) 1	4	2	2	0 (0 C	7
Casa Familia	New Haven	Family	30										_		
Casa Nueva	Hartford	Family	79	11		0	0	0		0				0 0	
Cathedral Green	Hartford	Supportive	28	4	0	0	0	C	0 0	0	1)	30	4

				Income as a Percent of AMI				Race/Ethnic Type							
			# of						Non-	African	Hispanic	,			Total # of
Development	Municipality	Housing Type		<25%	25%-50%	51%-80%	81%-100%	>100%	Minority				Asian	Unknown	reported units
Cedar Hill	New Haven	Supportive	25	5	0	0	0	() 1	0	() () () 4	5
Cedarwoods Apartments	Windham	Family	60	5	C	0	0	() 2	0	3	3 C) () 0	5
Center Street Apartments	Manchester	Supportive	20	1	0	0	0	() 0	0	1	0) () 0	1
Center Street Apartments II	Manchester	Supportive	20	2	3	0	0	0) 0	2	3	s () () 0	5
Center Village	Glastonbury	Elderly	72	0	1	C	0	() 1	0	() () () 0	1
Chamberlain Heights	Meriden	Family	124												
Charles Street Apts. (fka Charles St. Place)	Meriden	Family	80	1	3	4	0	() 2	3	2	2 1	0) 0	8
Cherry Street Lofts	Bridgeport	Family	157	5	92	11	0	0) 9	68	() 3	1	27	108
Cheshire Hillside Vil. I	Cheshire	Elderly	50	4	2	0	0	0) 3	0	0) () () 3	6
Cheshire Village II	Cheshire	Elderly	50	2	1	C	0	() 1	0	() () () 2	3
Chestnut Grove	New Milford	Elderly	40	1	1	1	0	() 3	0	() () () 0	3
Cityscape Apts.	Hartford	Family	74	2	7	0	0	() 3	0	2	2 0) () 4	9
Clifford House	Bridgeport	Elderly	101	10	0	0	0	() 1	2	3	3 4	0) 0	10
Clinton Commons	Bridgeport	Family	33												
Clocktower Mill	Manchester	Family	185	0	22	30	9	3	3 37	15	ç) 1	0) 2	64
Colony (The)	Stamford	Supportive	29												
Comfield Apartments	Ellington	Family	216	3	18	18	5	6	3 0	0	() () () 50	50
Cosgrove Commons	Hartford	Supportive	24	6	0	0	0	() 3	2	1	0) () 0	6
Country Place	Colchester	Family	112	3	13	2	0	0) 17	0	() () 1	0	18
Country Place II	Colchester	Family	82	0	0	0	0	0) 0	0	() () () 0	
Country Village Apartments	Waterbury	Family	232												
Countrywood at Enfield	Enfield	Family	208	Not Required	to Report										
Countrywood at Vernon	Vemon	Family	148	4	11		4	1	0	0	() () () 30	30
Courtland Arms	New Britain	Family	24	Under Const						-			-		
Crescent Apts. (fka Crescent Bldg.)	Bridgeport	Supportive	38	6	0	0	0	() 1	3	2	2 0) () ()	6
Crescent Crossings Phase 1-A	Bridgeport	Family	93				-								
Crestwood Co-operative	Norwalk	Family	19	0	1	0	0	() 0	0	1	0) 0) 0	1
Crossroads of Enfield	Enfield	Family	90	Not Required		-									<u> </u>
Danbury Commons	Danbury	Elderly	188	11	1		0	() 3	0	5	i 3	0) 1	12
Danbury Tower	Danbury	Elderly	81	5	0	-	-			0			-		
Deer Meadow	Bloomfield	Family	48				-								
Deerfield Apartments	Windsor	Family	176	6	6	10	3	3	3 0	0) () 0) 28	28
Deerfield Village	East Lyme	Family	100	1	12		-			-	-) 1		
Diamond Court (fka Diamond Court-REO)	Waterbury	Family	80	Not Required										-	
Dillon Place	Hartford	Family	65	0	9		0	() 1	2	8) () 0	11
Dutton Heights	Bristol	Family	84	5	3	0				0) 0) 0	
Dye House Apartments	Manchester	Family	57	0	-	-	-	-		-	-) (-	-	
Eastgate II	Waterbury	Elderly	44	2	-	-	-	-		-			-		-
Easton Place	East Hartford	Family	50	0			-								
Elias Howe Elderly Housing	Bridgeport	Elderly	37												
Elizabeth Square	Norwich	Family	29												L
Ella Grasso	Putnam	Elderly	72	2	4	- C	0	() 6	0	() () () 0	6
Eno Farms (REO)	Simsbury	Family	50	0		-				-					-
Enterprise Abbott Apts.	Waterbury	Elderly	187	Under Const	-		•		-						· · ·
Executive Square House	Wethersfield	Elderly	240	18		0	0	() 5	2	9) 1	0) 1	18
Fair Street Apartments	Norwalk	Family	57	4		-	0			_					
Fairfield Apts. (fka Fairfield Avenue)	Bridgeport	Supportive	34	3	-		-			_					
Fairfield Ridge Apartments	Danbury	Family	58	0	-	-	-		-				-		
Fairgate (fka Fairfield Court Revitalization)	Stamford	Family	90	3			-			-			-	-	
Fellowship Commons Westville	New Haven	Supportive	18	0			-								-
Ferry Street	New Haven	Supportive	24	0			0		0	0		, (, (, 0	
First Step / Sound Community Service	Groton & New London		13										_		
Fitch Court	Windsor	Supportive Elderly	40	Not Poquired	to Poner										
ritor oodit	WINGSON	Eldeny	40	Not Required	to Report										

				Income as a Percent of AMI				Race/Ethnic Type							
									l						
Development	Municipality	Housing Type	# of UNITS	<25%	25%-50%	51%_90%	81%-100%	>100%	Non- Minority		Hispanic/ Latino		r Aciar	Inknown	Total # of reported units
Florence Mill	Vemon	Elderly	114	10	1	0	01/0-100 /0	0		1	1			0 1	11
Florence Virtue	New Haven	Family	129	10		•	0						<u> </u>	<u> </u>	
Foote Commons	Cheshire	Family	20	1	2	0	0	0	2	1	0) (0 0	3
Francis Xavier Plaza	Waterbury	Supportive	20	2	0	÷	-	-		-	Ŷ			0 0	
Franklin, The (fka Park City Apts.)	Bridgeport	Supportive	48	4	0	0	+	-	-	1	-			0 0	
Freshwater Pond	Enfield	Family	75	6	1	0		-					-	0 0	
Friendship House	Stamford	Family	121	0		0	0	0		0	0		5	4	
Frog Hollow Homes	Hartford	Family	26												
Frost Homestead		Family	63	0	0	0	0	0	0 0	0	0) (0 0	0
Full Circle (fka Carter Court)	Waterbury		20	0	1	0	-	-	-	-	-			0 0	-
Gateway at 570 (fka 570 State Street)	Glastonbury	Family	30	0	1	0	0	0	0	0	1		, ,	0 0	1
Geller Commons (fka Sanford Commons)	Bridgeport	Supportive	30	4	1	1	0	0	0 0	5				0 0	6
Glen (The)	Hamden	Supportive					-	-		2			-		-
	Winsted	Elderly	49	3	9	0				-				0 10	
Glenbrook Manor	Stamford	Elderly	44	0	0	0	0	0	0	0	0		0 (0 0	0
Green Court	Middletown	Family	14												
Greenbriar Hills Apartments	Watertown	Family	182												
Griswold Hills	Newington	Family	128												
Groton Estates	Groton	Family	340	6	28	38								0 86	
Groton Pilots	Groton	Supportive	6	2	0	-	-	-		0				0 0	
Hamden Specialty Housing	Hamden	Family	77	2	1	0		-						0 0	
Hamilton Park Apartments	Norwich	Elderly	120	11	4	0	0	0	8	3	3) (1 0	15
HANH RAD Group 1 (aka Katherine Harvey Terrace, Newhall															
Gdns, Prescott Bush Mall & Constance B. Motley)	New Haven	Elderly	144	5	0	0	0	0	0	5	0			0 0	5
HANH RAD Group 2 (aka Fulton Park, Waverly Townhouses &															
Stanley Justice)	New Haven	Family	70	Under Redev											
Hanover Towers	Meriden	Elderly	100	8	0	0	-	-	-	1	-			0 0	
Harbor Towers	Meriden	Elderly	202	23	3	-		-						0 0	
Harrison Apartments	Bridgeport	Supportive	102	13	0	-	-	-				·		0 2	
Hart Street Gardens	New Britain	Family	20	0	2	-	-	-	_		-			0 0	
Hedgewood Apts.	Norwich	Family	100	7	7	4	0	2			6		0 (0 1	
Herbert T. Clark	Glastonbury	Elderly	25	4	0	0	0	0	2	0	1	(0 (0 1	-
Heritage Commons	Middletown	Elderly	89	2	6	4	0	1	0	0	0		0 (0 13	13
Heritage Glen Apartments	Farmington	Family	68	14	1	1	0	0	9	0	0		6 '	10	16
Highwood Gardens	Hamden	Family	16	1	0	0	0	0	0	1	0) () (0 0	1
Highwood Square	Hamden	Family	27												
Hill to Downtown	New Haven	Family	30	Under Constr	uction										
Hillcrest (fka Hillstead/Kelly Farm)	South Windsor	Elderly	88	4	5	0	0	0	8	1	0) () (0 0	9
Historic Asylum Hill	Hartford	Family	24	Not Required	to Report										
Hollander Building	Hartford	Family	70	10	. 6	0	0	0) 1	6	5) (0 4	16
Homes at Pride Point (fka Bates Woods Apts.)	New London	Family	126	10	12	4		0						0 0	
Homes at Progress Point (fka Briarcliff Apts.)	New London	Family	106	3	8	1								0 0	
Howard Apartments	New Haven	Family	13	Not Required	-			-			-				
Hudson View Commons	Hartford	Supportive	28	5	1	0	0	0	0	3	1		2 (0 0	6
Hunter's Ridge	Farmington	Elderly	51	2	4	-	-	-	-	-	-			0 0	
Huntington Place	Trumbull	Elderly	40	3	1	0		-	-	-				0 0	
Huntington Woods	Bristol	Family	280	5		0	0						-	- 0	-
Indian Field Apartments	New Milford	Family	40	1	3	1	0	0) 4	1	0) (0 0	5
Industria Commons (fka Corbin Heights)	New Britain	Family	235	13	6	-	-	-			-		-	0 0	
Ives Manor/DHA HOUSING		,	235 98	13	3	-	-	-	-	-				0 3	
Jarvis Court	Danbury	Elderly	98	/	3	0	0	0	4	1	5		, (u 0	10
Jefferson Commons	Fairfield	Supportive				•	^			-				0 0	
	New London	Supportive	12	3	1	0	0	0	1	2	1		0 (0 0	4
John B. Sliney House	Branford	Elderly	38	-		-	-							0 0	
Josephine Towers	Waterbury	Elderly	125	8	2	0	0	0) 1	2	6		I (0 0	10

				Income as a Percent of AMI Race/Ethnic Type											
			# of						Non-	African	Hispanic/				Total # of
Development	Municipality	Housing Type		<25% 2	25%-50%	51%-80%	81%-100%	>100%		American			Asian	Unknown	
Kensington Square I Apts.	New Haven	Family	120												
Kimberly Place	Danbury	Elderly	117	7	0	0	0	0) 2	0	3	1	1	0	7
King George	New Haven	Family	58												
Kingswood Apts.	Windham	Family	110	3	8	7	0	0) 3	0	15	0	0	0	18
Laurel Commons	Winsted	Elderly	44	2	1	0	0	0) 2	0	0	0	0	1	3
Laurel Estates	Waterbury	Family	276	8	2	0	0	0) 0	0	g	1	0	0	10
Laurelwood Place Apartments	Bridgeport	Elderly	102	3	1	0	0	0) 1	1	2	0	0	0	4
Leeway Scattered Sites (fka Leeway/CIL Properties)	New Haven & West Haven		5	1	0	0	0	0) 0	0	0	1	0	0	1
Leeway Welton Apartments	New Haven	Supportive	10	1	0	-	0	0		1	0	0	0	-	
Legion Avenue Court	New Haven	Family	27	3	1	0	0	0) 0	2	2	0	0	0	4
Liberty Commons	Middletown	Supportive	40	2	0	0	0	0) 1	1	0	0	0	0	2
Liberty Gardens	Hartford	Supportive	10	3	0	0	0	0) 0	1	1	0	0	1	3
Liberty Place	Clinton	Family	21		-							-			
Lofts at Ponemah Mills (The)	Norwich	Family	116	3	19	19	6	8	3 36	8	7	0	3	1	55
Lofts at Ponemah Mills Phase 2 (The)	Norwich	Family	121	6	64		11	11		11	11	-			120
Lofts at Ponemah Mills Phase 3 (The)	Norwich	Family	77	Under Constru									-		
Loom City Lofts	Vemon	Family	68	1	7	0	0	C) 4	2	1	0	0	1	8
Luther Ridge	Middletown	Elderly	45	4	5	-	0	0		0		-	-		9
M.D. Fox School	Hartford	Elderly	90	20	0	-	0	0	-	0	-			-	20
Maple Hill Apartments	Meriden	Family	32	3	0	-	0	0	-	0		-	-		3
Mapleview Towers	Stamford	Elderly	101	5	0	-	0	0	-	1	2			•	
Maplewood Court	Bridgeport	Family	32	3	1	0	0	0	-	3					4
Market Square	Newington	Elderly	75	3	0	-	0	0		-		-	-		
Marshall Commons (fka Ludlow Place)	Stamford	Family	50	4	1	0	0	0		2	-			0	5
Mary Seymour Place Apts.	Hartford	Supportive	30	2	0	-	0	0		0		-		-	2
Meridian Tower	Bristol	Elderly	173	9	2	-	0		-	0	-		-	-	11
Metro Green Residences (fka Metro Green Apts. II)	Stamford	Family	50	1	2	-	0	0		1	2	-	-		3
Middlesex Pilots	Middletown	Supportive	21	1	0	-	0	-		0			÷	-	
Milestone Apts. (fka Milestone at Stratford Avenue)	Bridgeport	Supportive	30		0	0	0					0		0	
Mill at Killingly (The)	Killingly	Family	32	1	0	0	0	0) 1	0	0	0	0	0	1
Naubuc Green	Glastonbury	Elderly	110	8	3	-	0	0		0	-	-	0	-	
New Algiers	Stamford	Family	12	0	0	-	0	0		0		-			0
Ninth Square Apts. (fka Residences at Ninth Square (The))	New Haven	Family	335	63	0	-	0	0		13	-		•	-	
North End Gateway	Hartford	Family	57	4	1	2	0	0		2				-	
Norwalk Elderly Apts.	Norwalk	Elderly	52	4	0	_	0			2			-	-	-
Oak Knoll	Norwalk	Family	42	Not Required t		0	0		, 0	0		0	0	0	0
Oaks at Manchester Apartments			200				13	1	I 0	•		0	0	07	37
Ojakian Commons (fka Simsbury Spolty. Hsng.)	Manchester	Family		2	<u>10</u> 0		0	1		0	0		-		
Old Farms Crossing	Simsbury	Family	48 45	6	5	-	0	0	-	0		-	-	-	9
Old Middletown High School Apts.	Avon	Family	45 65	8	-	0	0	-				-		-	
Old Talcott Mill (The)	Middletown	Elderly	83	4	1	-	0	0		1	0			-	13
Orchard Ridge	Vemon	Family				-	-	0	-			-	-		
•	Berlin	Elderly	120	2	7		0	0		0	-	-	-		10
Palmer Square (fka Palmers Hill Apartments) Parish Court	Stamford	Family	76	10	1	Ŷ	0		-	1	0		1		11
	Fairfield	Elderly	100	4	0	-	0	0		0	-			-	4
Park Ridge Towers II	New Haven	Elderly	28	1	0	-	0	0	-	0				+	
Park Ridge Twrs II-ITA	New Haven	Elderly	60	1	0	-	0	0		0			•		1
Park West Apartments	Vemon	Family	189	22	2	-	0	0		8	-	-	-	-	
Peachtree Village	Avon	Elderly	103	9	4	-	0	0		0	-				13
Pine Tree Apartments	Fairfield	Family	50	1	0	-	0	0	· ·	0	-			÷	1
Plaza on the Green	Waterbury	Elderly	157	20	2	-	0	0	-	2	-				22
Poquonnock Village	Groton	Elderly	114	9	0	0	0	0) 4	1	3	1	0	0	9
Putnam Park	Hartford	Family	18												
Quarry Knoll II	Greenwich	Elderly	40	2	0	0	0	0) 2	0	0	0	0	0	2

				Income as a Percent of AMI			Race/Ethnic Type								
			# of						Non-	African	Hispanic	,			Total # of
Development	Municipality	Housing Type		<25%	25%-50%	51%-80%	81%-100%	>100%	Minority				Asian	Unknown	
Quebec Square	Brooklyn	Family	57	2				(2	0	1	0	0) 0	3
Quinnipiac Terrace Phase 3 Rental (QT3)	New Haven	Family	33												
Quintard Manor	Stamford	Elderly	60	5	0	0	0	(2	1	2	2 0	0) 0	5
Redstone Gardens	Bristol	Family	132	3	7	2	2	(7	1	5	i 1	0) 0	14
Reliance House at Avery	Norwich	Supportive	4												
Renaissance Hill	New Haven	Family	43	Not Required	to Report										
Renaissance Plaza	Bridgeport	Family	81	2	. 3	0	0	(0 0	3	2	2 0	0) 0	5
Retreat, The	Hartford	Elderly	100	15	3	0	0	(12	0	3	0	3	0	18
Rippowam Manor	Stamford	Elderly	82	Not Required	to Report					-					
River Commons Apartments	Norwalk	Family	34												
River Hollow	East Windsor	Family	120	1	12	15	4	4	17	7	9) 3	; C) 0	36
River Ridge	Hamden	Family	62	1	3	3	0	(1	6	0) (0	0	7
River Run	New Haven	Elderly	140	12	1	0	0	() 0	2	11	0	0) 0	
Robert Giaimo House	Branford	Elderly	44	7		-	-		_	_					
Robeson Elderly Housing	New Haven	Elderly	22	5		-	-								5
Rocky Neck Village	East Lyme	Family	56	Under Const	-	•							-		
Rolling Ridge Apartments	West Haven	Family	180												
Sage Pond	Berlin	Elderly	84	2	3	0	0		5	0	0	0 0	0) 0	5
Samuels Court	Danbury	Supportive	28	5	-	+	+		-	-				-	
Saranor Apartments	Milford	Elderly	120	6		*	-		-						
Sasco Creek Village	Westport	Family	54	3		+	+			-				-	
Saye Brooke Village West	Old Saybrook	Elderly	14							•				· · · ·	
School Apts.	New Britain	Elderly	226	26	1	0	0	() 5	6	15	0	1	0	27
Schoolhouse Apartments	Waterbury	Elderly	213	18		-				-				-	20
Shepherd Park	Hartford	Elderly	373	20		-	-						0	-	
Sigourney Square	Hartford	Elderly	42	3		-	-		-	-					
Silver Pond Apts.	Wallingford	Elderly	160	6	-	÷	-		-	-	-			-	_
Sleeping Giant Apts.	Vemon	Family	106	5										•	16
Smithfield Gardens	Seymour	Elderly	56	8											
Soromundi Commons	Hartford	Supportive	48	5	0					-	-		-	-	-
Soundview Landing (fka Washington Vlg-Ph 2 - 4%)	Norwalk	Family	42	Under Const	-		•			-				· ·	
Soundview Landing (ka Washington Vlg-Ph 2 - 9%)	Norwalk	Family	43	Under Const											
Soundview Landing (fka Washington Vlg-Ph 3 - 4%)	Norwalk	Family	58	Under Const											
South Green	Middletown	Elderly	125	9		0	0	(0	3	0) (0) 6	9
Southford Park	Waterbury	Family	212	6	2	-	-	1	3	-				-	16
Southwood Square I	Stamford	Family	149	10		-	-		-	-					
Southwood Square-Ph 2	Stamford	Family	110	8			0		-		-		-		14
Southwood Square-Ph 3	Stamford	Family	56	3	-		-		-						
Spencer Village I and II	Manchester	Elderly	80	0	-	-	-		-	-				-	
St. Mary's Elderly	East Hartford	Elderly	56	7	0	-	-		, ,					-	7
St. Mary's Residence	New Britain	Family	51	Not Required	-	÷	0		· ·					· ·	· · ·
St. Maurice	Stamford	Elderly	30	Not Required											
St. Paul's Flax Hill Co-op	Norwalk	Family	86	1 1		0	0	0	0 0	1	0) (0) 0	1
St. Stephen's Townhouse	Branford	Family	7		0	0	0			•				0	
Station Place			37	4	1	0	0	(5	0	0) (0	0	5
Station Flace Steele Berger Apts. (fka Berger Building)	North Canaan New Haven	Family Elderly	144	4	-	÷	-		-	0				-	
Steele Berger Apis. (ika Berger Building) Sterling Market Lofts		,	61			-	-			-			-		
Stonebridge Apts.	Bridgeport	Family		0	-	-	-				-			Ŧ	
Stonebridge Apts.	Berlin	Elderly	110 84	6	-	÷	-	-	-	-					
Sue Ann Shay Place Apts. (fka My Sister's Place)	Berlin	Elderly	34	3	-	*	-		, ,	-				· ·	
	Hartford	Supportive			-	+	+	-		-				_	
Summer Brook Apts. Summitwoods	Southington	Family	180	6		-	-	0	, ,	-					
	Norwich	Family	120	5										-	÷.
Summitwoods II	Norwich	Family	22	6	3	0	0	(4	4	1	0	0) 0	9

					Income	as a Percen	t of AMI			I	Race/Ethni	c Type			
			# of						Non-	African	Hispanic/				Total # of
Development	Municipality	Housing Type		<25%	25%-50%	51%-80%	81%-100%	>100%		American			Asiar	Unknown	reported units
Sunrise Terrace	Danbury	Supportive	8	1	6	0	0	(7	0	0				
Sunset Ridge	New Haven	Family	312	2	54	3	0	() 2	31	26	. () (0 0	59
Sycamore Place	Bridgeport	Elderly	118			-									
Taftville	Norwich	Family	17												
Temple Street	Hartford	Family	120												
Theresa A. Rook	Cromwell	Elderly	64	2	6	3	0	() 9	2	0) () 0	11
Thomas Merton Homes	Bridgeport	Supportive	22	2			0			2) (0 0	
Threadmill Apartments	Stonington	Family	58	Not Require	-	-	-				-				
Torrant House	Plainville	Family	44	1		0	0	() 1	0	1	() () 0	2
Torringford West Apartments	Torrington	Elderly	79	7	3		0			0) 1	
Torrington Pilots (part of McCall Foundation, The)	Torrington	Supportive	4				-		-						
Tower II	Bridgeport	Elderly	137	11	0	0	0	() 0	3	8	. () () 0	11
Treadwell Commons	Hamden	Supportive	10	2	-	-	0		-	2) 0	
Trinity Park Apts.	Stamford	Family	48	3	-	-	0		-	4	-) 0	
Trinity Rowe Apts. (fka Wm. T. Rowe Apts.)	New Haven	Family	104	6		-	0		-	2	-			2 1	
Union Street Co-op.	Manchester	Family	25	1	3	0	0		0	2) 0	
Val Macri Supportive Housing	New Haven	Supportive	17	0	-	-	0		· -	0	_) 0	
Valley Park Apartments	Torrington	Supportive	13						/ 0				· · ·	<u>, , , , , , , , , , , , , , , , , , , </u>	
Valley Supportive Housing	Ansonia & Derby	Supportive	20	1	0	0	0	() 0	1	0) () (0 0	1
Velvet Mill	Manchester	Family	210	1	-	42	6			12					
Victoria Gardens	Waterford	Elderly	90	6			0			4				0 0	
Village Apts.	Meriden	Family	22	4	-		0			0	-) 1	
Village at Hales Court (The)	Westport	Family	78	2	-	-	0			0) I) 0	
Village at Killingly, The (fka Robinwood)	Dayville	Family	116	20	-	-	1		-	2	-			2 1	
Village at Yorkshire	Farmington	Elderly	91	7		+	0			0) 0	
Village Court	Norwich	Elderly	75	12	-	0	0			2	-) 0) 0	
Watertown Crossing Village	Waterbury	Family	108	3			0	-		6) 0) 0	
Watson Farm	South Windsor	Elderly	72	5	-	0	0			2) ()) ()	
Wauregan Hotel (The)	Norwich	Family	70	8		0	0			4) ()) ()	
Webster St. Mutual Housing	Hartford	Family	30	2		-	0			4	-) ()) ()	
Weguonnoc Village	Norwich	Elderly	98	7	_	0	0		, <u>,</u>	4	-) ()) ()	
Wescott, The (fka Newbury Commons)	Stamford	Family	261	Not Require	• •	0	0		4	0	2			, ₀	· · · ·
West Village Apartments			127												<u> </u>
West Village Apartments Westport Rotary Centennial House	New Haven Westport	Family	6	Not Require 0		0	0	(0 0	0	0	0		0 0	0
Westwood (fka 58 Progress Dr. or Vidal Court)	Stamford	Supportive Family	95	8	-		0		-	1) ()) ()	
Westwoods Apartments			34	0	_	-	0	-		0) ()) ()	
Whalley Terrace Supportive Housing	Farmington	Family		1	-	-	÷			-	-				-
Whispering Pines Phase II	New Haven	Supportive	22	0	-	-	0			0				0 0	
William H. Warner	Avon	Elderly	53	1	-	÷	0			1	-				
Willow Arms	Woodbridge	Elderly	30 96	1		0	0			0	Ý			0 0	
Willow Creek Apartments Phase I	East Hartford	Elderly		• •	•	0	0	(0 0	0	0		, ,) 0	0
	Hartford	Family	62	Under Const											<u> </u>
Willow Creek Apartments Phase II	Hartford	Family	43	Under Const											
Willowcrest Apts	Middletown	Family	151	10		4	1	(10				0 0	
Wilton Commons	Wilton	Elderly	51	2	2	0	0	(2	0	0	0 0) () 2	4
Womens Center / CIL Properties	New London & Norwich	Supportive	4	-											
Woodland Hills Apts.	Torrington	Family	176	7	-	-	0			0	-			0 0	
Woodside Village	Bloomfield	Elderly	177	6	-	÷	0			6	_			0 0	
Woodview Apartments	Watertown	Elderly	80	5		-	0			0	-			0 0	
Woodward Cliffs	Norwalk	Family	6	2	-	+	0		-	2	-			0 0	
Yale Street Commons	Bridgeport	Family	44	1	-	-	0		-	1	-			0 0	
Zbikowski Park	Bristol	Family	90	4	1	0	0	() 3	0	2	. () () ()	5

= Did not report

Multifamily: CHFA Portfolio of Persons in Residence

					Income as a P	ercent of A	мі			F	ace/Ethnic	Туре			
			# of						Non-	African	Hispanic/				Total # of
Development	Municipality	Housing Type	UNITS	<25% 25%	6-50% 51%-	80% 81%-	-100% >1	00%	Minority	American	Latino	Other	Asian	Unknown	reported units
11 Erwin Place (fka Don B. Oquendo Co-Op)	New Britain	Family	6	Not Required	to Report										-
117 Wells (fka First Church Village)	Wethersfield	Elderly	75	58	17	0	0	0	64	2	2	4	3	0	75
213 Buckingham Street	Hartford	Family	24	Not Required	to Report										
24 Colony Street	Meriden	Family	63												
272 Cleveland Ave (fka Cleve. Ave Coop REO)	Hartford	Family	10	Not Required	to Report										
323 Fairfield Ave. at Bijou Square	Bridgeport	Family	84	Not Required	to Report										
333 State Street	Bridgeport	Family	65	Not Required	to Report										
451 Putnam Ave.(fka Shai LeVA)	Hamden	Supportive	17	16	0	0	0	0	4	8	3	1	0	0	16
54 Grand Street	Middletown	Family	3												
Alfred E. Plant Elderly Housing	West Hartford	Elderly	137	119	10	0	0	0	111	13	0	1	4	0	129
American Legion Housing	Griswold	Supportive	18	13	3	0	0	0	14	1	0	0	1	0	16
Amston Village	Colchester	Elderly	32	16	15	1	0	0	30	1	0	0	0	1	32
Anvil Place (fka New Royal Bride)	New Britain	Elderly	28	22	4	0	0	0	8	9	9	0	0	0	26
Arch Street Housing (aka Friendship Service Ctr)	New Britain	Supportive	21												
Areyto Apts. (fka Casa Bridgeport)	Bridgeport	Supportive	20	18	1	0	0	0	1	9	9	0	0	0	19
Armstrong Court Phase 1	Greenwich	Family	18	Under Const	ruction										
ArtLoftWest	New Haven	Family	18	Not Required	to Report										
Artspace Norwich	Norwich	Family	58	40	15	2	0	0	28	8	1	5	0	15	57
Artspace Windham	Windham	Family	48	22	18	7	0	0	15	6	26	0	0	0	47
Atlantic Park Apts.	Stamford	Supportive	27												
Augustus Manor	Stamford	Elderly	105	103	1	0	0	0	35	36	29	1	2	1	104
Avery Heights	Groton	Elderly	105	88	14	1	0	0	70	13	17	1	0	2	103
Bamum House	Bridgeport	Elderly	84	80	3	0	0	0	10	25	46	2	0	0	83
Bayview Towers	Stamford	Family	200	131	60	3	0	1	40	114	35	2	2	2	195
Beechwood Gardens	New Haven	Family	82	37	32	5	0	0	4	66	4	0	0	0	74
Berry Patch I	South Windsor	Elderly	102	54	47	0	0	0	89	9	3	0	0	0	101
Berry Patch II	South Windsor	Elderly	94	46	47	0	0	0	80	12	1	0	0	0	93
Bethel A M E	Norwalk	Family	10												
Beth-El Mutual Housing (aka Liberty Pointe)	Milford	Supportive	5												
Bigelow Commons	Enfield	Family	471	26	88	192	45	99	319	34	14	48	8	27	450
Billings Forge Apartments	Hartford	Family	112												
Birch Meadow	Manchester	Elderly	100	38	54	6	0	0	79	15	4	0	0	0	98
Bloomfield Specialty Housing	Bloomfield	Family	38												
Boulder Ridge	Canton	Elderly	98	46	47	3	0	0	91	2	2	0	0	1	96
Bradley Estates I	Meriden	Family	74	57	15	2	0	0	40	5	29	0	0	0	74
Bradley Estates II	Meriden	Family	42	28	14	0	0	0	19	2	18	1	0	2	42
Brick Row	Windham	Supportive	30	30	0	0	0	0	20	4	6	0	0	0	30
Bridgeport Elderly (fka 2400 North Avenue)	Bridgeport	Elderly	85	80	4	0	0	0	26	18	33	4	1	2	84
Brookfield Village	Brookfield	Family	48	18	24	2	0	0	30	6	7	0	1	0	44
Brookside Commons Apartments	East Hartford	Family	258	97	102	49	3	1	0	0	0	0	0	252	252
Brookside Phase I (fka West Rock Phase I)	New Haven	Family	101												
Brookside Village Apts.	Stonington	Elderly	160	139	17	0	0	1	133	10	7	7	0	0	157
Brytania Square (fka Pinnacle Heights Ext.)	New Britain	Family	66	24	31	7	1	1	5	10	42	2	1	4	64
Burritt House	New Britain	Elderly	65	64	1	0	0	0	16	3	46	0	0	0	65
Byam Village	Waterbury	Family	46	35	9	0	0	0	20	8	15	0	0	1	44
Canterbury Gardens	New Haven	Supportive	34												
Canton Specialty Housing	Canton	Family	40												
Capitol Towers Apartments	Hartford	Elderly	144	131	7	0	0	0	100	18	9	10	1	0	
Carmen Romano (fka Parnell Place)	North Haven	Elderly	103	38	61	2	0	0	86	10	5	0	0	0	101
Casa De Francisco	Hartford	Supportive	50	46	4	0	0	0	7	23	20	0	0	0	50
Casa Familia	New Haven	Family	30												
Casa Nueva	Hartford	Family	79	68	10	0	0	0	2	5	67	4	0	0	78

					Income	e as a Percer	t of AMI			R	ace/Ethnic	Туре			
			# of						Non-	African	Hispanic/				Total # of
Development	Municipality	Housing Type	UNITS	<25%	25%-50%	51%-80%	81%-100%	>100%	Minority	American	Latino	Other	Asian	Unknown	reported units
Cathedral Green	Hartford	Supportive	28	19	8	0	0	0	1	5	8	1	11	1	27
Cedar Hill	New Haven	Supportive	25	23	0	0	0	0	5	10	3	0	0	5	23
Cedarwoods Apartments	Windham	Family	60	38	17	0	0	0	23	2	21	0	8	1	55
Center Street Apartments	Manchester	Supportive	20	19	1	0	0	0	14	4	1	0	1	0	
Center Street Apartments II	Manchester	Supportive	20	16		0	0	0	8	3	8	0	0	1	20
Center Village	Glastonbury	Elderly	72	48	24	0	0	0	61	5	4	0	1	1	72
Chamberlain Heights	Meriden	Family	124			-	-	-							
Charles Street Apts. (fka Charles St. Place)	Meriden	Family	80	24	32	19	2	1	22	28	24	3	0	1	78
Cherry Street Lofts	Bridgeport	Family	157	8		16	0	-	10		1	4		-	
Cheshire Hillside Vil. I	Cheshire	Elderly	50	37		0	0		32		0				
Cheshire Village II	Cheshire	Elderly	50	43		0	0		40	-	0	-			
Chestnut Grove	New Milford	Elderly	40	12		4	0		32	-	0	-		-	
Cityscape Apts.	Hartford	Family	74	28		2	1		5	-	41	0	-	-	67
Clifford House	Bridgeport	Elderly	101	94		0	0		20		27	5	-		
Clinton Commons	Bridgeport	Family	33	34	0	U	U	U	20	33	21	5	U	10	100
Clocktower Mill	Manchester	Family	185	3	55	63	25	11	97	31	15	6	3	5	157
Colony (The)	Stamford	Supportive	29	3	55	63	25	11	97	31	15	6	3	5	157
					70	00		04			0	0		040	040
Comfield Apartments	Ellington	Family	216	14		86	22	1	0	-	0	-			213
Cosgrove Commons	Hartford	Supportive	24	18	-	0	0	-	9	-	3	-	-	-	21
Country Place	Colchester	Family	112	21		16	1	-	88	-	8	0		-	
Country Place II	Colchester	Family	82	13	50	12	2	4	67	6	8	0	0	0	81
Country Village Apartments	Waterbury	Family	232												
Countrywood at Enfield	Enfield	Family	208		uired to Rep										
Countrywood at Vernon	Vernon	Family	148	16	66	49	8	4	0	0	0	0	0	143	143
Courtland Arms	New Britain	Family	24	Under C	Construction										
Crescent Apts. (fka Crescent Bldg.)	Bridgeport	Supportive	38	36	0	0	0	0	13	11	9	3	0	0	36
Crescent Crossings Phase 1-A	Bridgeport	Family	93												
Crestwood Co-operative	Norwalk	Family	19	9	9	1	0	0	0	17	1	0	1	0	19
Crossroads of Enfield	Enfield	Family	90	Not Rec	uired to Rep	oort									
Danbury Commons	Danbury	Elderly	188	172	13	0	0	0	60	24	78	19	3	1	185
Danbury Tower	Danbury	Elderly	81	76	1	0	0	0	45	8	22	0	2	0	77
Deer Meadow	Bloomfield	Family	48												
Deerfield Apartments	Windsor	Family	176	42	71	39	9	9	0	0	0	0	0	170	170
Deerfield Village	East Lyme	Family	100	12	60	23	4	0	76	3	14	5	1	0	99
Diamond Court (fka Diamond Court-REO)	Waterbury	Family	80		uired to Rep										
Dillon Place	Hartford	Family	65	15		13	0	0	2	20	42	0	0	1	65
Dutton Heights	Bristol	Family	84	48		0	0	-	29		45	0		-	82
Dye House Apartments	Manchester	Family	57	26		2	1	-	7	-	21	1	2	-	
Eastgate II	Waterbury	Elderly	44	33		0	0	Ý	20		9		0		44
Easton Place	East Hartford	Family	50	16		5	0	-	1	26	21	0		-	49
Elias Howe Elderly Housing	Bridgeport	Elderly	37	10	20	5		0		20	21	0			43
Elizabeth Square	Norwich	,	29												
Ella Grasso	Putnam	Family Elderly	72	54	16	0	0	0	65	0	3	1	0	1	70
				- 54		-	-			-					
Eno Farms (REO) Enterprise Abbott Apts.	Simsbury	Family	50 187		÷ :	15	0	0	20	27	0	3	0	0	50
	Waterbury	Elderly			Construction	^		_	400			~			000
Executive Square House	Wethersfield	Elderly	240	201	31	0	0	-	138		57	2			232
Fair Street Apartments	Norwalk	Family	57	45		1	1	-	20		8	1	0	-	
Fairfield Apts. (fka Fairfield Avenue)	Bridgeport	Supportive	34	33		0	0	-	9		7	1	2	-	34
Fairfield Ridge Apartments	Danbury	Family	58	25		6	1		30		0			-	
Fairgate (fka Fairfield Court Revitalization)	Stamford	Family	90	53		8	1	0	7	55	20	5			
Fellowship Commons Westville	New Haven	Supportive	18	17	0	0	0	0	8	2	7	0	0	0	17
Ferry Street	New Haven	Supportive	24												

					Income as a	Percent o	fAMI			R	ace/Ethnic	Туре			
			# of						Non-	African	Hispanic/				Total # of
Development	Municipality	Housing Type	UNITS	<25% 25	· %-50% 51%	-80% 81	%-100% >100)% M	linority	American	Latino	Other	Asian	Unknown	reported units
First Step / Sound Community Service	Groton & New London	Supportive	13												
Fitch Court	Windsor	Elderly	40	Not Require	ed to Report										
Florence Mill	Vernon	Elderly	114	95	16	1	0	0	85	6	9	1	3	8	112
Florence Virtue	New Haven	Family	129												
Foote Commons	Cheshire	Family	20	4	10	2	2	0	12	3	2	1	0	0	18
Francis Xavier Plaza	Waterbury	Supportive	20	17	0	0	0	0	3	11	3	0	0	0	17
Franklin, The (fka Park City Apts.)	Bridgeport	Supportive	48	48	0	0	0	0	4	25	19	0	0	0	48
Freshwater Pond	Enfield	Family	75	56	17	2	0	0	0	3	0	17	3	52	75
Friendship House	Stamford	Family	121												
Frog Hollow Homes	Hartford	Family	26												
Frost Homestead	Waterbury	Family	63	33	21	8	0	0	8	20	34	0	0	0	
Full Circle (fka Carter Court)	Glastonbury	Family	20	7	8	4	1	0	6	5	8	0	1	0	20
Gateway at 570 (fka 570 State Street)	Bridgeport	Supportive	30												
Geller Commons (fka Sanford Commons)	Hamden	Supportive	33	26	5	2	0	0	6	22	5	0	0	0	33
Glen (The)	Winsted	Elderly	49	28	18	1	0	0	28	0	0	0	0	19	47
Glenbrook Manor	Stamford	Elderly	44	33	2	0	0	0	16	9	7	0	1	2	35
Green Court	Middletown	Family	14												
Greenbriar Hills Apartments	Watertown	Family	182												
Griswold Hills	Newington	Family	128												
Groton Estates	Groton	Family	340	24	129	111	34	30	0	0	0	0	0	328	328
Groton Pilots	Groton	Supportive	6	4	2	0	0	0	3	1	2	0	0	0	6
Hamden Specialty Housing	Hamden	Family	77	38	22	10	1	0	16	44	9	1	0	1	71
Hamilton Park Apartments	Norwich	Elderly	120	98	16	0	0	0	64	29	14	4	3	0	
HANH RAD Group 1 (aka Katherine Harvey Terrace,													-		
Newhall Gdns, Prescott Bush Mall & Constance B.															
Motley)	New Haven	Elderly	144	26	4	0	0	0	1	23	6	0	0	0	30
HANH RAD Group 2 (aka Fulton Park, Waverly		•													
Townhouses & Stanley Justice)	New Haven	Family	70	Under Rede	evelopment										
Hanover Towers	Meriden	Elderly	100	96	3	0	0	0	25	7	62	0	0	5	99
Harbor Towers	Meriden	Elderly	202	189	11	0	0	0	70	12	105	1	0	12	200
Harrison Apartments	Bridgeport	Supportive	102	99	0	0	0	0	10	40	43	3	0	3	99
Hart Street Gardens	New Britain	Family	20	9	9	1	0	0	0	4	14	1	0	0	
Hedgewood Apts.	Norwich	Family	100	30	40	22	3	2	29	23	37	3	0	5	97
Herbert T. Clark	Glastonbury	Elderly	25	12	7	0	0	0	16	0	1	0	0	2	19
Heritage Commons	Middletown	Elderly	89	11	31	17	5	1	0	0	0	0	0	65	65
Heritage Glen Apartments	Farmington	Family	68	43	16	3	2	0	39	6	5	10	4	0	
Highwood Gardens	Hamden	Family	16	15	1	0	0	0	0	11	0	0	0	5	16
Highwood Square	Hamden	Family	27						-			-	-	-	
Hill to Downtown	New Haven	Family	30	Under Cons	struction										
Hillcrest (fka Hillstead/Kelly Farm)	South Windsor	Elderly	88	36	49	0	0	0	76	7	2	0	0	0	85
Historic Asylum Hill	Hartford	Family	24	Not Require	ed to Report			_							
Hollander Building	Hartford	Family	70	32	21	7	2	0	13	29	14	0	0	6	62
Homes at Pride Point (fka Bates Woods Apts.)	New London	Family	126	46	58	15	1	1	19	37	57	8	-	0	
Homes at Progress Point (fka Briarcliff Apts.)	New London	Family	106	50	49	4	0	0	21	23	54	5	-		
Howard Apartments	New Haven	Family	13		ed to Report		-	-							
Hudson View Commons	Hartford	Supportive	28	27	1	0	0	0	4	6	14	4	0	0	28
Hunter's Ridge	Farmington	Elderly	51	23	24	0	0	0	42	0	4			-	
Huntington Place	Trumbull	Elderly	40	32	7	0	0	0	16	10	13		-	÷	
Huntington Woods	Bristol	Family	280			~	·	-			.0			0	
Indian Field Apartments	New Milford	Family	40	16	15	3	3	1	23	8	3	1	3	0	38
Industria Commons (fka Corbin Heights)	New Britain	Family	235	124	83	18	1	2	- 23	19	155	5	-	-	
Ives Manor/DHA HOUSING	Danbury	Elderly	98	87	5	0	0	0	43	9	36	2			
Jarvis Court	Fairfield	Supportive	8	01	5	v	0	-	40	ð	50	2	2	0	32
		Supportive	0												

Development Municipality Name / Legame / Lega						Income	as a Percer	t of AMI			F	Race/Ethnic	Туре			
Development betweint of the stand of				# of						Non-	African	Hispanic/				Total # of
Inflement New Londoin Sloppotte 12 10 1 0 0 1 1 0 0 1 0 0 1 0 0 1 0 0 10 0 0 10 10 0 10 10 10	Development	Municipality	Housing Type		<25%	25%-50%	51%-80%	81%-100%	>100%				Other	Asian	Unknown	
John B. BankordElsary30UU <th< td=""><td></td><td></td><td></td><td></td><td></td><td></td><td></td><td></td><td></td><td></td><td></td><td></td><td></td><td></td><td></td><td>11</td></th<>																11
Josephine Towers Watewan Funky 120 101 10 10 0 0 22 12 16 2 3 3 Kending Gaugua Markann Fanky 100 5 0 0 54 11 45 1 2 0 Kindorf Price Markann Fanky 110 47 67 10 0	John B. Sliney House								-							
Kningbing Square I Apts. New Haven Fandy 120 U	Josephine Towers				101	18	1	0	0	32	. 12	68	2	3	3	120
Kinbelory Banbury Elies/y 117 108 9 0 54 11 45 1 2 0 King Geogn Mere Haven Farný 110 47 50 13 0 0 60 0		,							-							
King George New Heven Family 58 Sector Sec	· · · ·				108	5	0	0	0	54	11	45	1	2	2 0	113
Kingswood Apin. Windham Fanly 110 47 50 13 0 0 40 0 <t< td=""><td></td><td>,</td><td>,</td><td></td><td></td><td></td><td></td><td></td><td>-</td><td>-</td><td></td><td></td><td></td><td></td><td></td><td></td></t<>		,	,						-	-						
Lunie Clamons Wested Elsing 44 24 17 0 0 10 1 1 Laure Estates Westedvy Fanity 276 197 67 12 0 0 18 30 214 0 1 3 214 0 1 3 214 0 1 0 0 1 0 0 1 0 0 0 1 0 0 0 1 0<	J				47	50	13	0	0	40	0	69	1	0) 0	110
Laureles Watebury Fang's 270 197 07 12 0 14 29 14 10 11 2 Laverkood Pikee Apartmenta New Haven A West Haven Supportive 5 4 1 0 0 14 29 51 4 1 0 0 14 29 21 0 1 0 0 14 29 21 0 1 0 0 0 1 0			,						-						-	41
Lumewood Place Apartments Bitsgepont Eiden/ 102 93 6 0 0 14 29 61 4 1 0 Leeway Scatterid Stee file Leeway/ClL Properties New Haven Supportive 5 4 1 0 0 0 8 1 0 0 0 8 1 0 0 0 8 1 0 0 0 8 1 0 0 0 8 1 0 0 0 1 16 0 0 1 1 6 0 0 1 1 6 0 0 1 1 0 0 0 1 1 0 0 0 1 1 0 0 1 1 0 0 1 1 0 0 1 1 0 0 1 1 0 0 0 1 1 1 1 0 0 0								-	-					-		276
Leeway Scattered Stes (fia Leeway/CLL Properties) New Haven Supportive 5 4 1 0 0 2 2 0 1 0 0 Leeway Vettor Apartments New Haven Supportive 10 8 1 0 0 0 8 1 0 0 0 1 0 0 1 0 0 1 1 0 0 1 1 0 0 1 0 0 1 1 0 0 1 1 0 0 1 1 0 0 1 0 0 0 2 1 1 1 0 0 0 1 1 1 1 0 0 0 1 1 1 0 1 1 1 0 0 0 1 1 1 0 0 1 1 1 0 0 1 1 1 0 0 0								-	-							
Leeway Welon Apartments New Haven Supportive 10 8 1 0 0 8 1 0 0 0 Legrin Avanue Court New Haven Supportive 40 38 0 0 0 22 13 3 0 0 0 Lebry Gardens Hartford Supportive 10 9 1 0 0 22 5 2 0 0 1 Lebry Gardens Hartford Supportive 10 9 1 10 0 0 15 10 0 3 3 0 0 1 Lors at Ponemah Mills Thes 2 They Norwch Family 71 10 6 4 2 1 0 0 6 1 1 35 17 12 0 1 2 1 0 0 6 1 1 0 0 1 4 0 0 1 Mark at the anote anot an an a		Bildgepoit	Lideny	102	35	0	0	0		19	- 25	51			v	55
Leeway Welon Apartments New Haven Supportive 10 8 1 0 0 8 1 0 0 0 Legrin Avanue Court New Haven Supportive 40 38 0 0 0 22 13 3 0 0 0 Lebry Gardens Hartford Supportive 10 9 1 0 0 22 5 2 0 0 1 Lebry Gardens Hartford Supportive 10 9 1 10 0 0 15 10 0 3 3 0 0 1 Lors at Ponemah Mills Thes 2 They Norwch Family 71 10 6 4 2 1 0 0 6 1 1 35 17 12 0 1 2 1 0 0 6 1 1 0 0 1 4 0 0 1 Mark at the anote anot an an a	Leeway Scattered Sites (fka Leeway/CIL Properties)	New Haven & West Haven	Supportive	5	4	1	0	0	0		2	0	1	0		5
Legin Annue Court New Hwan Farmy 27 22 4 1 0 1 1 9 6 0 0 1 Lberty Clariders Harford Supportive 10 9 1 0 0 2 13 3 0 0 0 Lberty Garders Clinton Farmity 11 17 46 28 10 9 71 15 16 0 3 3 0 Lofts at Ponemah Mills Phase 3 (The) Norwich Farmity 77 Under Contrant Network Ventor Ventor 1 1 10 0 1 2 1 2 Lofts At Ponemah Mills Phase 3 (The) Norwich Farmity 77 Under Contrant 1 14 46 5 1 1 35 17 12 0 0 0 1 2 1 0 0 0 1 11 0 0 0 0 0							-	-	-			-		-		
Lberty Commons Mddelavon Supportive 40 38 0 0 22 13 3 0 0 0 Lberty Gardens Harford Supportive 10 9 1 0 0 2 5 2 0 1 Lberty Gardens Marton Family 11 1 0 0 3 0 <t< td=""><td></td><td></td><td></td><td></td><td>-</td><td></td><td></td><td>-</td><td></td><td>-</td><td>-</td><td></td><td>-</td><td></td><td></td><td>27</td></t<>					-			-		-	-		-			27
Lberky Piaco Chiton Family 1 0 0 0 2 5 2 0 0 1 Lofts 1 Ponemah Mils (The) Nowch Family 11 16 0 3 3 3 Lofts 1 Ponemah Mils Phase 3 (The) Nowch Family 121 6 64 28 10 9 71 15 16 0 3 3 0 Lofts 1 Ponemah Mils Phase 3 (The) Nowch Family 77 Under Yonshutdon -									-			-	-	-		
Liberty Place Chicon Family 21 2 1 <td></td> <td>· •</td> <td>10</td>															· •	10
Lofts af Ponemah Mile (Phase 2 (The) Norwich Famby 116 17 46 28 10 9 71 15 16 0 3 3 Lofts af Ponemah Mile Phase 2 (The) Norwich Famby 77 Under Construction					9		0		0		. 5	2	0	0	<u>, 1</u>	10
Lofts at Ponemah Mile Phase 2 (The) Norwich Family 121 6 6.4 28 11 11 0 8 0 Loom City Lofts Veron n Family 71 Under Construction 7 1 0 6 0 1 35 17 12 0 1 2 Loom City Lofts Wernin Mile Phase 3 (The) Middlehoum Elderly 45 27 5 0 0 356 2 1 0 0 6 1 1 44 0 0 1 1 1 0 1 1 0 0 0 1 1 1 0 1 0 0 0 1 1 1 0 0 0 1 1 1 0 0 0 1 1 1 0 0 0 1 1 0 0 0 1 1 1 0 0 0 1 1 <td></td> <td></td> <td></td> <td></td> <td>47</td> <td>10</td> <td>00</td> <td>40</td> <td></td> <td>74</td> <td>45</td> <td>40</td> <td></td> <td></td> <td></td> <td>400</td>					47	10	00	40		74	45	40				400
Loffs at Ponemah Mile Phase 3 (The) Norwich Family 77 Under Construction Vertoon Family 68 14 46 5 1 35 17 12 0 0 6 Luiber RRige Middlebown Eidenly 90 89 1 0 0 4 1 84 0 0 1 Maple Hill Apartments Mindeen Family 32 27 5 0 0 11 2 10 0 6 Mapleword Court Bridgeport Family 32 10 7 0 0 1 12 4 0 0 0 Market Square Newhyfton Eiderly 76 54 18 0 0 0 15 5 2 0 2 0 0 14 9 0 4 Market Square Newhyfton Eiderly 713 151 20 0 0 15 5 <td< td=""><td></td><td></td><td></td><td></td><td></td><td></td><td></td><td></td><td>-</td><td></td><td></td><td></td><td>-</td><td>-</td><td></td><td>108</td></td<>									-				-	-		108
Loom Oily Lofts Vernon Family 68 14 46 5 1 35 17 12 0 1 2 MLD, Fox School Hardford Elderly 90 86 1 0 0 4 1 84 0 0 1 Maple Hill Apartments Merden Family 32 27 5 0 0 1 1 2 11 0 6 Maplewiser Toores Stamford Elderly 101 96 3 0 0 1 12 4 0 0 0 Maplewood Court Bridgeport Family 32 10 7 0 0 1 12 4 0 0 0 Market Square Newington Elderly 73 151 20 0 0 3 14 9 0 4 16 1 0 0 0 16 10 0 0					-		28	11	11	90	11	11	0	8	0	120
Luther Ridge Middletown Elderly 45 27 15 0 0 36 2 1 0 0 6 Maple Hill Apartments Meriden Family 32 27 5 0 0 11 2 11 0 0 6 Mapleview Stamford Elderly 101 66 3 0 0 32 29 0 7 2 Market Square Newington Elderly 76 54 18 0 0 59 5 6 1 0 0 Market Square Newington Elderly 76 54 18 0 0 59 5 6 1 0 0 4 0 0 0 4 0 0 0 0 0 11 0 0 0 0 0 0 0 0 0 0 0 0 0 0 0												40				
IND. Fox School Harford Elden/y 90 89 1 0 0 1 1 84 0 0 1 Maple Hill Apple Hill Ap															-	67
Maple Hill Apatrments Menden Family 32 27 5 0 0 11 2 11 0 0 8 Mapleview Towers Stamford Eldenly 101 96 3 0 0 32 29 29 0 7 2 Markel Square Newington Eldenly 76 54 18 0 0 1 12 4 0 0 1 0 Markel Square Newington Eldenly 76 54 18 0 0 7 25 6 1 1 0 0 4 0 0 1 0 0 0 1 0 0 0 1 1 0 0 0 1 0 0 0 1 0 0 0 1 0 0 0 1 0 0 0 0 0 0 0 0 0 0 0							-	-	-				-	-	-	45
Integretew Towers Stamford Elderly 101 96 3 0 0 32 29 0 7 2 Maplewood Court Bridgeport Family 32 10 7 0 0 1 12 4 0 0 0 Market Square Newington Elderly 76 54 18 0 0 0 5 6 1 1 0 0 0 14 12 4 0 0 0 Mars Seymour Place Apts. Hartford Supportive 30 28 2 0 0 3 14 9 0 0 4 10 3 0 0 157 5 5 2 0 2 0 0 0 16 3 0 0 0 0 0 0 0 0 0 0 0 0 0 0 0 0 0 0							-				-					90
Naplewood Court Bridgeport Family 32 10 7 0 0 1 12 4 0 0 0 Market Square Newington Elderly 76 54 18 0 0 59 5 6 1 1 0 Marshal Commons (lka Ludiow Place) Stamford Family 50 26 17 6 0 0 7 25 16 0 1 0 Mary Seymour Place Apts. Hartford Supportive 30 28 2 0 0 0 157 5 5 2 0 2 0 0 0 157 5 5 2 0 2 0 0 0 8 13 0 <td></td> <td></td> <td></td> <td></td> <td></td> <td>-</td> <td>-</td> <td>-</td> <td></td> <td></td> <td></td> <td></td> <td>-</td> <td>-</td> <td></td> <td>32</td>						-	-	-					-	-		32
Market Square Newfor Elderly 76 54 18 0 0 59 5 6 1 1 0 Marshall Commons (Ra Ludiow Place) Stamford Family 50 26 17 6 0 0 7 25 16 0 1 0 Mary Seymour Place Apts. Hartford Supportive 30 28 2 0 0 0 3 14 9 0 4 Meridian Tower Bristol Elderly 173 151 20 0 0 157 5 2 0 2 Metro Green Residences (Ka Metro Green Apts. II) Stamford Family 50 26 13 5 1 1 4 18 21 0 3 0 </td <td></td> <td></td> <td></td> <td></td> <td></td> <td>-</td> <td>-</td> <td></td> <td></td> <td></td> <td></td> <td></td> <td>-</td> <td></td> <td>-</td> <td></td>						-	-						-		-	
Marshall Commons (fka Ludiow Piace) Stamford Family 50 26 17 6 0 7 25 16 0 1 0 Mary Seymour Piace Apts. Hartford Supportive 30 28 2 0 0 3 14 9 0 4 Meridian Tower Bristol Elderly 173 151 20 0 0 157 5 2 0 2 Metro Green Residences (fka Metro Green Apts. II) Stamford Family 50 26 13 5 1 1 4 18 21 0 3 0							-	-	-			-	-			
Mary Seymour Place Apts. Hartford Supportive 30 28 2 0 0 3 14 9 0 0 4 Meridian Tower Britsol Eldeny 173 151 20 0 0 0 157 5 5 2 0 2 Metro Green Residences (Ka Metro Green Apts. II) Stamford Family 50 26 13 5 1 1 4 18 21 0 3 0 <td></td> <td></td> <td>,</td> <td></td> <td></td> <td></td> <td>-</td> <td>-</td> <td>-</td> <td></td> <td></td> <td></td> <td></td> <td></td> <td>•</td> <td></td>			,				-	-	-						•	
Meridian Tower Bristol Eldeny 173 151 20 0 0 157 5 5 2 0 2 Metro Green Residences (ika Metro Green Apts. II) Stamford Family 50 26 13 5 1 1 4 18 21 0 3 0 Mididlesex Pilots Middletown Supportive 21 18 3 0 0 8 13 0 0 0 0 Milestone Apts. (ika Milestone at Stratford Avenue) Bridgeport Supportive 30 0 0 0 11 2 1 0 0 9 Mulbuc Green Glastonbury Elderly 110 85 23 0 0 0 15 2 0 4 173 151 20 0 0 15 2 0 4 173 151 20 0 0 11 2 1 0 0 18 13								-	-				-		-	
Anton Antony No							-			-		-	-	-		30
Middlesex Pilots Middletown Supportive 21 18 3 0 0 8 13 0 0 0 0 Milestone Apts. (fka Milestone at Stratford Avenue) Bridgeport Supportive 30 0 0 0 11 2 1 0 0 9 Mill at Killingly (The) Kallingly Family 32 20 3 0 0 0 11 2 1 0 0 9 New Algiers Stamford Family 12 12 0 0 0 1 5 2 0 0 4 North End Gateway Hardford Family 57 36 15 5 1 0 11 27 1 40 3 Nortwalk Eiderly 52 49 1 0 0 0 14 13 21 0 0 2 Oak st Manchester Apartments Manchester Family	Meridian Tower	Bristol	Elderly	173	151	20	0	0	0	157	5	5	2	0) 2	171
Middlesex Pilots Middletown Supportive 21 18 3 0 0 8 13 0 0 0 0 Milestone Apts. (fka Milestone at Stratford Avenue) Bridgeport Supportive 30 0 0 0 11 2 1 0 0 9 Mill at Killingly (The) Kallingly Family 32 20 3 0 0 0 11 2 1 0 0 9 New Algiers Stamford Family 12 12 0 0 0 1 5 2 0 0 4 North End Gateway Hardford Family 57 36 15 5 1 0 11 27 1 40 3 Nortwalk Eiderly 52 49 1 0 0 0 14 13 21 0 0 2 Oak st Manchester Apartments Manchester Family																
Milestone Apts. (fka Milestone at Stratford Avenue) Bridgeport Supportive 30 Milestone Apts. (fka Milestone at Stratford Avenue) Bridgeport Supportive 30 Mile at Killingly (The) Killingly Family 32 20 3 0 0 0 11 2 1 0 0 9 Naubuc Green Glastonbury Elderfy 110 85 23 0 0 0 13 2 5 1 6 1 New Aglers Stamford Family 32 287 0 0 0 1 5 2 0 0 4 Noth End Gateway Hartford Family 57 36 15 5 1 0 11 27 18 0 0 North End Gateway Hartford Family 42 Not Required to Report							-			-				-	-	46
Mill at Killingly (The) Killingly Family 32 20 3 0 0 11 2 1 0 0 9 Naubuc Green Glastonbury Elderly 110 85 23 0 0 0 93 2 5 1 6 1 New Algiers Stamford Family 12 12 0 0 0 0 1 5 2 0 4 Ninth Square Apts. (fka Residences at Ninth Square (The)) New Haven Family 335 287 0 0 0 61 130 52 1 40 3 North End Gateway Hartford Family 57 36 15 5 1 0 11 27 18 0 0 2 0 2 0 2 2 49 1 0 0 14 13 21 0 2 2 0 2 2 16	Middlesex Pilots	Middletown	Supportive	21	18	3	0	0	0	8	13	0	0	0) 0	21
Mill at Killingly (The) Killingly Family 32 20 3 0 0 11 2 1 0 0 9 Naubuc Green Glastonbury Elderly 110 85 23 0 0 0 93 2 5 1 6 1 New Algiers Stamford Family 12 12 0 0 0 0 1 5 2 0 4 Ninth Square Apts. (fka Residences at Ninth Square (The)) New Haven Family 335 287 0 0 0 61 130 52 1 40 3 North End Gateway Hartford Family 57 36 15 5 1 0 11 27 18 0 0 2 0 2 0 2 2 49 1 0 0 14 13 21 0 2 2 0 2 2 16																
Naubuc Green Glastonbury Elderly 110 85 23 0 0 93 2 5 1 6 1 New Algiers Stamford Family 12 12 0 0 0 1 5 2 0 0 4 Ninth Square Apts. (fka Residences at Ninth Square New Haven Family 335 287 0 0 0 61 130 52 1 40 3 North End Gateway Hartford Family 57 36 15 5 1 0 11 27 18 1 0 0 Norwalk Elderly Apts. Norwalk Elderly 52 49 1 0 0 14 13 21 0 0 2 Oak Knoll Norwalk Family 42 Not Required to Report 7 5 4 0 0 2 0 0 193 0 0 0 2	, , , , , , , , , , , , , , , , , , , ,															
New Algiers Stamford Family 12 12 0 0 0 1 5 2 0 0 0 1 5 2 0 0 0 1 5 2 0 0 0 1 5 2 0 0 0 1 5 2 0 0 0 1 5 2 0 0 0 1 1 0 0 0 1 1 2 1 40 3 North End Gateway Hartford Family 52 49 1 0 0 11 27 18 1 0 0 2 Oak Knoll Norwalk Elderly 52 49 1 0 <td></td> <td>Killingly</td> <td>Family</td> <td></td> <td></td> <td></td> <td>0</td> <td>-</td> <td></td> <td></td> <td></td> <td></td> <td></td> <td></td> <td></td> <td></td>		Killingly	Family				0	-								
Ninth Square Apts. (fka Residences at Ninth Square (The)) New Haven Family 335 287 0 0 61 130 52 1 40 3 North End Gateway Hartford Family 57 36 15 5 1 0 11 27 18 1 0 0 Norwalk Elderly Apts. Norwalk Elderly 52 49 1 0 0 14 13 21 0 0 2 Oak Knoll Norwalk Family 42 Not Required to Report							-		-			-		-		108
(The)) New Haven Family 335 287 0 0 61 130 52 1 40 3 North End Gateway Hartford Family 57 36 15 5 1 0 11 27 18 1 0 0 Norwalk Elderly Apts. Norwalk Elderly 52 49 1 0 0 14 13 21 0 0 2 Oak Knoll Norwalk Family 42 Not Required to Report 7 36 15 23 4 19 0 0 0 193 Oak Knoll Norwalk Family 48 39 9 0 0 0 0 0 193 0 0 0 2 0 0 18 44 78 34 19 0 0 0 0 2 0 0 193 0 193 0 15 15 2	•	Stamford	Family	12	12	0	0	0	0	1	5	2	0	0) 4	12
North End Gateway Hartford Family 57 36 15 5 1 0 11 27 18 1 0 0 Norwalk Elderly Apts. Norwalk Elderly 52 49 1 0 0 0 14 13 21 0 0 2 Oak Knoll Norwalk Family 42 Not Required to Report -																
Norwalk Elderly Apts. Norwalk Elderly 52 49 1 0 0 14 13 21 0 0 2 Oak Knoll Norwalk Family 42 Not Required to Report Vol R						-	-	0	· ·							287
Oak Knoll Norwalk Family 42 Not Required to Report Image: Constraint of the state of the sta	North End Gateway	Hartford	Family	57	36	15	5	1	0	11	27	18	1	0) 0	57
Oaks at Manchester Apartments Manchester Family 200 18 44 78 34 19 0 0 0 0 0 0 193 Ojakian Commons (fka Simsbury Spcity. Hsng.) Simsbury Family 48 39 9 0 0 0 37 5 4 0 0 2 Old Farms Crossing Avon Family 45 15 23 5 0 0 25 6 4 2 6 0 Old Middletown High School Apts. Middletown Elderly 65 56 7 1 0 0 34 24 5 0 0 1 Old Talcott Mill (The) Vernon Family 83 35 37 10 0 0 46 27 8 0 0 1 Orchard Ridge Berlin Elderly 120 63 52 2 0 0 110 3 4 0<	Norwalk Elderly Apts.	Norwalk	Elderly	52	49	1	0	0	0	14	13	21	0	0) 2	50
Ojakian Commons (fka Simsbury Spelty. Hsng.) Simsbury Family 48 39 9 0 0 37 5 4 0 0 2 Old Farms Crossing Avon Family 45 15 23 5 0 0 25 6 4 2 6 0 Old Middletown High School Apts. Middletown Elderly 65 56 7 1 0 0 34 24 5 0 0 1 Old Talcott Mill (The) Vernon Family 83 35 37 10 0 0 46 27 8 0 0 1 Orchard Ridge Berlin Elderly 120 63 52 2 0 0 110 3 4 0 0 0 0 2 32 11 6 1 1 0 0 0 2 32 11 6 1 1 1 1	Oak Knoll	Norwalk	Family	42	Not Reg	uired to Repo	ort									
Old Farms Crossing Avon Family 45 15 23 5 0 0 25 6 4 2 6 0 Old Middletown High School Apts. Middletown Elderly 65 56 7 1 0 0 34 24 5 0 0 1 Old Middletown High School Apts. Middletown Elderly 65 56 7 1 0 0 34 24 5 0 0 1 Old Talcott Mill (The) Vernon Family 83 35 37 10 0 0 46 27 8 0 0 1 Orchard Ridge Berlin Elderly 120 63 52 2 0 0 100 0 <td>Oaks at Manchester Apartments</td> <td>Manchester</td> <td>Family</td> <td>200</td> <td>18</td> <td>44</td> <td>78</td> <td>34</td> <td>19</td> <td>0</td> <td>0</td> <td>0</td> <td>0</td> <td>0</td> <td>) 193</td> <td>193</td>	Oaks at Manchester Apartments	Manchester	Family	200	18	44	78	34	19	0	0	0	0	0) 193	193
Old Middletown High School Apts. Middletown Elderly 65 56 7 1 0 0 34 24 5 0 0 1 Old Middletown High School Apts. Wernon Family 83 35 37 10 0 0 46 27 8 0 0 1 Orchard Ridge Berlin Elderly 120 63 52 2 0 0 110 3 4 0 0 0 Palmer Square (fka Palmers Hill Apartments) Stamford Family 76 57 12 4 0 0 22 32 11 6 1 1 Parks Court * Fairfield Elderly 100 65 11 0 0 0 65 1 3 0 4 3	Ojakian Commons (fka Simsbury Spclty. Hsng.)	Simsbury	Family	48	39	9	0	0	0	37	5	4	0	0) 2	48
Old Talcott Mill (The) Vernon Family 83 35 37 10 0 46 27 8 0 0 1 Orchard Ridge Berlin Elderly 120 63 52 2 0 0 10 3 4 0 0 0 Palmer Square (fka Palmers Hill Apartments) Stamford Family 76 57 12 4 0 0 22 32 11 6 1 1 Parish Court * Fairfield Elderly 100 65 11 0 0 65 1 3 0 4 3	Old Farms Crossing	Avon	Family	45	15	23	5	0	0	25	6	4	2	6	0	43
Old Talcott Mill (The) Vernon Family 83 35 37 10 0 46 27 8 0 0 1 Orchard Ridge Berlin Elderly 120 63 52 2 0 0 110 3 4 0 0 0 0 Palmer Square (fka Palmers Hill Apartments) Stamford Family 76 57 12 4 0 0 22 32 11 6 1 1 Parish Court * Fairfield Elderly 100 65 11 0 0 65 1 3 0 4 3	Old Middletown High School Apts.	Middletown	Elderly	65	56	7	1	0	0	34	24	5	0	0) 1	64
Orchard Ridge Berlin Elderly 120 63 52 2 0 0 100 3 4 0 0 0 0 Palmer Square (fka Palmers Hill Apartments) Stamford Family 76 57 12 4 0 0 22 32 11 6 1 1 Parish Court * Fairfield Elderly 100 65 11 0 0 0 65 1 3 0 4 3	Old Talcott Mill (The)	Vernon	Family	83	35	37	10	0			27	8	0	0) 1	82
Palmer Square (fka Palmers Hill Apartments) Stamford Family 76 57 12 4 0 0 22 32 11 6 1 1 Parish Court * Fairfield Elderly 100 65 11 0 0 0 65 1 3 0 4 3			,					0						-		117
Parish Court * Fairfield Elderly 100 65 11 0 0 0 65 1 3 0 4 3	Palmer Square (fka Palmers Hill Apartments)							0	0	22		11	6	1	1	73
	,						0	-	-				-		3	76
Park Ridge Towers II New Haven Elderly 28 21 7 0 0 0 9 13 2 3 1 0	Park Ridge Towers II	New Haven	Elderly	28	21	7	0	0	-			2	-			
Park Ridge Twrs II-ITA New Haven Elderly 60 48 8 1 0 1 21 18 9 3 0 7							-	-	-						-	

Park Ward Apprint Veron Famely 169 112 31 1 0 0 84 39 80 15 12 4 160 Pres The Apprint Farines Farines 60 33 12 4 0 0 32 2 0 1 1 44 Pres The Apprint Farines 160 10 2 0						Income	as a Percer	nt of AMI			R	ace/Ethnic	Туре			
DevelopmentMuncipationNonceParterUBUTS015401401401400605050512040406Readinas MalgoAxonDisdy10312131000 <th></th> <th></th> <th></th> <th># of</th> <th></th> <th></th> <th></th> <th></th> <th></th> <th>Non-</th> <th>African</th> <th>Hispanic/</th> <th></th> <th></th> <th></th> <th>Total # of</th>				# of						Non-	African	Hispanic/				Total # of
Pachine Yikage Avon Elson/n Dial 43 1 0 0 33 2 0 3 1 4000000000000000000000000000000000000	Development	Municipality	Housing Type	UNITS	<25%	25%-50% 5	51%-80%	81%-100%	>100%	Minority			Other	Asian	Unknown	reported units
Pare Tee Agammenta Pearfeed Pearfeed Pearfeed Pearler 143 0 0 0 0 33 7 0 0 7 1 1 1 4 44 Pearler Marken Pearler	Park West Apartments	Vernon	Family	189	152	31	1	C) 0	68	39	36	15	12	14	184
Piasa onisi Green Waterbury Estery 114 10 0 0 0 0 10 20 1 60 2 70 16 Parkam Pak Hartbod Family 75 5 0 72 1 0	Peachtree Village	Avon	Elderly	103	53	48	1	C) 0	93	3	2	0	3	1	102
Decommon Value Circlion Elseny 114 86 22 2 0 0 72 12 73 2 1 5 100 Courty Anal Park Hardeol Family 40 33 5 0 0 18 3 12 0 6 0 0 40 Courty Anal Park Print Part Part Part Part Part Part Part Par	Pine Tree Apartments	Fairfield	Family	50	33	12	4	C) 0	33	7	0	7	1	1	49
Purson Prist Hartford Family 16 Purson Prist Purson Pris Purson Pris Purso	Plaza on the Green	Waterbury	Elderly	157	143	10	0	C) 0	C	20	1	60	2	70	153
Obury Norl II Greenwich Eddry 40 35 5 0 0 19 3 12 0 6 0 2 9 Outhon Scales Gause Broky 7 46 8 2 0 0 0 2 9 4 0 0 0 8 5 0 1 0 2 9 Outhon Scales Gaude Family 33 5 0 0 0 8 5 0 0	Poquonnock Village	Groton	Elderly	114	85	22	2	C) 0	72	12	17	2	1	5	109
Double Squame Double Squame Panky 97 44 8 2 0 0 0 <th< td=""><td>Putnam Park</td><td>Hartford</td><td>Family</td><td>18</td><td></td><td></td><td></td><td></td><td></td><td></td><td></td><td></td><td></td><td></td><td></td><td></td></th<>	Putnam Park	Hartford	Family	18												
Outming New Henen Family 33 Image: Second Se	Quarry Knoll II	Greenwich	Elderly	40	35	5	0	C) 0	19	3	12	0	6	0	40
Outring Manor Stanford Eterly 60 53 4 0 0 8 55 13 0 1 0 151 Relation Education Minick Nerven Family 41 Norken Support 4 Norken Support 4 Norken Norken Support 4 Norken Norken Support 12 Norken Norken <td>Quebec Square</td> <td>Brooklyn</td> <td>Family</td> <td>57</td> <td>46</td> <td>8</td> <td>2</td> <td>C</td> <td>) 0</td> <td>36</td> <td>2</td> <td>16</td> <td>0</td> <td>0</td> <td>2</td> <td>56</td>	Quebec Square	Brooklyn	Family	57	46	8	2	C) 0	36	2	16	0	0	2	56
Registion Guidens Bittol Family 132 99 40 9 3 1 67 4 31 16 2 1 12 Relations Ausa at Avey Nowsh Supporter 4 No Requestion Segant 1 1 1 2 1	Quinnipiac Terrace Phase 3 Rental (QT3)	New Haven	Family	33												
Reference Place Novekh Supportive 4 No. Required to Report No. Required to Report <th< td=""><td>Quintard Manor</td><td>Stamford</td><td>Elderly</td><td>60</td><td>53</td><td>4</td><td>0</td><td>C</td><td>) 0</td><td>8</td><td>35</td><td>13</td><td>0</td><td>1</td><td>0</td><td>57</td></th<>	Quintard Manor	Stamford	Elderly	60	53	4	0	C) 0	8	35	13	0	1	0	57
New Haven Fanity 43 Not Required in Reguired in Reguired 1. Under State 2. Under S	Redstone Gardens	Bristol	Family	132	59	49	9	3	1	67	· 4	31	16	2	1	121
Bridgeport Family Bit WT Y Zor 7 2 0 5 34 34 2 1 0 77 Represt. The Harford Elderly 100 68 28 0 0 65 21 9 0 0 17 Represt. The Norwalk Family 34 0 0 113 37 9 0 0 0 15 River Kolow East Windsor Family 42 12 29 8 0 1 13 32 1 0 0 0 15 River Kaine Banford Elderly 44 38 8 0 0 0 0 0 16 4 0 0 12 13 14 12 0 12 12 16	Reliance House at Avery	Norwich	Supportive	4												
Represent Inte Henfroid Eldedy 100 66 67 9 0 0 1 96 Reprover Manor Stanford Eds Modeo Family 52 Nr Required to Report Norvals Family 52 Nr Required to Report Norvals Family 120 16 46 41 9 5 73 3 21 10 0 0 111 River Run New Haven Family 62 21 29 8 0 1 1 0 0 0 153 Roler Glainor House Barnford Elderly 44 36 8 0 0 1 1 0 2 44 Roler Glainor House Barnford Elderly 22 0 0 0 1 1 0 2 2 0 2 2 0 2 2 0 2 2 0 2 2 0 0 0 1	Renaissance Hill	New Haven	Family	43	Not Rec	uired to Repo	rt									
Rippown Manor Stamford Elder V 62 Not Requent to Report Not Requent to Report Not Recent to Recent to Report Not Recent to Rec	Renaissance Plaza	Bridgeport	Family	81	47	20	7	2	2 0	5	34	34	2	1	0	76
Niver Gromons Agatments Novwak Family 24 Novmak Family 100 16 46 41 9 5 73 13 21 10 0 0 101 111 River Holow East Windsor Family 62 21 28 8 0 1 13 37 9 0 0 9 163 River Kun Newe Haven Eidery 44 36 8 0 0 0 1 1 0 2 44 Rober Kiedry Houing Newe Haven Eidery 44 36 8 0 0 0 1 6 4 0 0 1 2 0 0 1 2 0 0 1 2 0	Retreat, The	Hartford	Elderly	100	68	28	0	C) 0	65	21	9	0	0	1	96
Niker Holow East Windoor Family 120 16 46 41 9 5 73 13 21 10 0 0 111 Niker Ridge Handen Family 140 130 5 0 0 0 22 12 28 8 0 1 13 37 9 0 0 9 133 River Ridge Banford Etkerly 44 38 8 0 0 1 16 4 0 0 1 2 44 Robeson Elserly Housing Nex Hsiven Family 10 Under Construction 1 10 2 44 3 8 0 0 1 16 4 0 0 1 22 2	Rippowam Manor	Stamford	Elderly	82	Not Rec	uired to Repo	rt									
River Rulge Hander Family 62 21 29 8 0 1 3 37 9 0 <td>River Commons Apartments</td> <td>Norwalk</td> <td>Family</td> <td>34</td> <td></td>	River Commons Apartments	Norwalk	Family	34												
New Flam New Flam Elden/y 140 130 5 0 0 15 79 0 0 9 133 Robeson Elden/ Housing New Haven Elden/y 22 0 0 0 1 16 4 0 0 1 22 Robeson Elden/ Housing New Haven East Lyme Family 56 Under Construction 1 16 4 0 0 1 22 0 0 0 1 16 4 0 0 1 22 0 0 76 36 0 0 76 36 0 0 161 4 0 0 0 11 10 3 3 0 0 25 15 10 4 0 0 11 10 22 2 0 10 3 3 3 0 0 25 15 10 4 0 0 11 10	River Hollow	East Windsor	Family	120	16	46	41	9) 5	73	13	21	10	0	0	117
Robert Glaimor House Branford Eiderly 44 36 8 0 0 1 1 0 2 44 Robers Gledry Housing New Heave Elderly 22 22 0 0 0 1 16 4 0 0 1 22 Robers Gledry Housing New Heave Elderly 22 22 0 0 0 1 16 4 0 0 1 22 Robers Gledry Housing West Haven Elderly 24 2 0 2 44 37 45 2 0 0 1 1 0 0 2 3 8 3 0 0 1 0 0 0 0 1 1 0 2 0 2 0 2 0 2 0 2 0 2 0 2 0 2 0 2 0 2 0 2 2	River Ridge	Hamden	Family	62	21	29	8	C) 1	13	37	9	0	0	0	59
Robeson Elderly Housing New Haven Elderly 22 2 0 0 1 16 4 0 0 1 22 0 0 0 1 16 4 0 0 1 16 4 0 0 1 12 2 0 0 0 1 16 4 0 0 1 12 2 0 0 0 1 16 4 0 0 1 15 6 7 0 0 2 2 8 Same Chapter Million Berlin Elderly 120 76 36 0 0 15 6 7 0 0 0 111 15 5 0 0 0 14 3 0 0 25 15 10 4 0 0 0 111 15 3 20 16 3 3 11 1 0 11 10	River Run	New Haven	Elderly	140	130	5	0	C) 0	32	15	79	0	0	9	135
Rocky Neak Village East Lyme Family 56 Inder Construction Inder Co	Robert Giaimo House	Branford	Elderly	44	36	8	0	C) 0	40	0	1	1	0	2	44
Roling Rolge Apartments West Haven Family 100 Image: Control of the start of the st	Robeson Elderly Housing	New Haven	Elderly	22	22	0	0	C) 0	1	16	4	0	0	1	22
Sage Pond Berlin Elderly 84 37 45 2 0 74 4 2 2 0 2 848 Samuels Court Danbury Supportive 28 27 1 0 0 15 6 7 0 0 0 22 0 2 848 Samor Agarments Milford Elderly 120 76 36 0 0 101 4 6 0 1 0 25 15 10 4 0 0 55 Sage Torke Village West Okt Saybrock Elderly 14 2 2 0 1 0 22 1 1 0 22 1 1 0 22 57 14 1 0 1 1 0 23 57 14 1 0 1 20 1 20 1 20 1 20 1 20 1 20 1 23 12 21 36 3 20 1 20 1 20	Rocky Neck Village	East Lyme	Family	56	Under C	Construction										
Samuels Court Danbury Supportive 28 27 1 0 0 15 6 7 0 0 0 22 Samaro Apartments Milford Elderly 120 76 36 0 0 101 4 6 0 101 14 6 0 101 14 6 0 101 14 6 0 101 14 6 0 101 14 6 0 101 14 6 0 101 14 0 0 55 Save Brook Village West Oki Saybrook Elderly 226 196 25 0 0 0 15 7 7 1 1 0 22 15 50 0 0 0 105 37 77 1 1 0 22 16 20 1 20 0 1 0 1 0 0 10 20 1 20 0 1 20 1 20 1 20 1 20 1	Rolling Ridge Apartments	West Haven	Family	180												
Saranor Apartments Miford Eldeny 120 76 36 0 0 101 4 6 0 1 0 111 Saso Creek Vilage Wetport Family 54 33 18 3 0 0 25 15 10 4 0 0 54 Saso Creek Vilage Wetport Eldeny 14 14 0 112 53 1 0 112 54 0 0 54 53 1 0 54 School Apta New Britain Eldeny 213 199 7 0 0 0 37 17 1 0 221 55 21 2 1 20 1 20 1 20 1 20 1 20 1 20 0 0 0 0 1 20 1 20 1 20 0 1 20 1 20 1 20 1 20 1 20 1 20 1 20 1 20 <	Sage Pond	Berlin	Elderly	84	37	45	2	C) 0	74	4	2	2	0	2	84
Sasco Creek Village Westport Family 54 33 18 3 0 25 15 10 4 0 0 54 Saye Brook Village West Okl Saybrook Elderly 14	Samuels Court	Danbury	Supportive	28	27	1	0	C) 0	15	6	7	0	0	0	28
Saye Brooke Village West Old Saybrook Eldefy 14 Image: Construction Image: Constructi	Saranor Apartments	Milford	Elderly	120	76	36	0	C) 0	101	4	6	0	1	0	112
School Apts. New Britain Elderly 226 196 25 0 0 105 37 77 1 1 0 221 Schoolhouse Apartments Waterbury Elderly 213 199 7 0 0 0 25 37 141 2 0 1 200 Schoolhouse Apartments Waterbury Elderly 373 343 20 0 0 25 37 141 2 0 1 200 Sipourey Square Hartford Elderly 42 40 0 0 0 143 5 3 2 0 0 44 Siber Pond Apis. Vermon Family 106 32 51 8 3 2 45 13 23 12 2 1 96 Step Pind Apis. Vermon Family 42 Under Construction 0 0 12 21 13 0 0 1 45 50 50 36 7 2 39 28 100	Sasco Creek Village	Westport	Family	54	33	18	3	C) 0	25	15	10	4	0	0	54
Schoolhouse Apartments Waterbury Elderly 213 199 7 0 0 25 37 141 2 0 1 200 Shepherd Park Hartford Elderly 373 343 20 0 0 0 37 72 226 5 21 2 365 Sigueme Square Hartford Elderly 42 40 0 0 0 1 10 29 0 0 44 Silver Pond Apts. Walingford Elderly 160 80 72 1 0 0 143 5 3 2 0 0 155 Sileeping Giant Apts. Vernon Family 106 32 51 8 3 2 45 13 23 12 2 1 96 Soromundi Commons Hartford Supportive 48 46 1 0 0 12 21 13 0 0 1 44 Soundview Landing (fka Washington Vig-Ph 2 - 4%) Norwaik Family <td< td=""><td>Saye Brooke Village West</td><td>Old Saybrook</td><td>Elderly</td><td>14</td><td></td><td></td><td></td><td></td><td></td><td></td><td></td><td></td><td></td><td></td><td></td><td></td></td<>	Saye Brooke Village West	Old Saybrook	Elderly	14												
Shepherd Park Hartford Elderly 373 343 20 0 0 37 72 226 5 21 2 363 Sigourey Square Hartford Elderly 42 40 0 0 0 1 10 29 0 0 0 0 1 10 29 0 0 0 0 141 10 29 0 0 0 0 0 141 10 29 0 0 0 0 141 10 29 0 0 0 0 143 5 3 2 0 0 145 5 3 2 0 0 165 33 18 2 0 3 44 1 0 0 0 16 44 44 166 10 0 0 12 13 0 1 44 44 44 10 0 0 12 13 0 0 14 47 Soundview Landing (fka Washington Vlg-Ph 2 - 4%) Norwalk <t< td=""><td>School Apts.</td><td>New Britain</td><td>Elderly</td><td>226</td><td>196</td><td>25</td><td>0</td><td>C</td><td>) 0</td><td>105</td><td>37</td><td>77</td><td>1</td><td>1</td><td>0</td><td>221</td></t<>	School Apts.	New Britain	Elderly	226	196	25	0	C) 0	105	37	77	1	1	0	221
Sigourney Square Hartford Elderly 42 40 0 0 1 10 29 0 0 0 40 Silve Prond Apts. Wallingford Elderly 160 80 72 1 0 143 5 3 2 0 0 155 Sibre Prond Apts. Vermon Family 106 32 51 8 3 2 45 13 23 12 2 1 96 Smithfield Gardens Seymour Elderly 56 33 18 2 0 3 49 1 0 0 6 56 Soromundi Commons Hartford Supportive 48 46 1 0 0 1 47 Soundview Landing (fka Washington Vlg-Ph 2 - 4%) Norwaik Family 42 Under Construction 43 93 125 108 17 0 0 1 24 0 4 3 93 125 Soundview Landing (fka Washi	Schoolhouse Apartments	Waterbury	Elderly	213	199	7	0	C) 0	25	37	141	2	0	1	206
Silver Pond Apts. Wallingford Elderly 160 80 72 1 0 0 143 5 3 2 0 0 153 Silver Pond Apts. Vernon Family 106 32 51 8 3 2 45 13 23 12 2 1 96 Silver Pond Apts. Vernon Family 106 32 51 8 3 2 45 13 23 12 2 1 96 Sindradens Seymour Elderly 56 33 18 2 0 0 0 1 47 Soundview Landing (fka Washington Vlg-Ph 2 - 4%) Norwaik Family 42 Under Construction 43 <	Shepherd Park	Hartford	Elderly	373	343	20	0	C) 0	37	72	226	5	21	2	363
Sleeping Giant Apts. Vernon Family 106 32 51 8 3 2 45 13 23 12 2 1 96 Smithfield Gardens Seymour Elderly 56 33 18 2 0 3 49 1 0 0 0 6 56 Soromundi Commons Hartford Supportive 48 46 1 0 0 0 1 23 12 21 13 0 0 1 47 Soundview Landing (fka Washington Vlg-Ph 2 - 4%) Norwalk Family 42 Under Construction 47 Soundview Landing (fka Washington Vlg-Ph 2 - 9%) Norwalk Family 43 Under Construction 43 93 122 5 108 17 0 0 1 24 0 4 3 93 122 5 108 17 0 0 1 23	Sigoumey Square	Hartford	Elderly	42	40	0	0	C) 0	1	10	29	0	0	0	40
Smithfield Gardens Seymour Elderly 56 33 18 2 0 3 49 1 0 0 0 66 56 Soromundi Commons Hartford Supportive 48 46 1 0 0 12 21 13 0 0 1 47 Soundview Landing (fka Washington Vig-Ph 2 - 9%) Norwalk Family 42 Under Construction	Silver Pond Apts.	Wallingford	Elderly	160	80	72	1	C) 0	143	5	3	2	0	0	153
Sormundi Commons Hartford Supportive 48 46 1 0 0 12 21 13 0 0 1 47 Soundview Landing (fka Washington Vig-Ph 2 - 4%) Norwalk Family 42 Under Construction	Sleeping Giant Apts.	Vernon	Family	106	32	51	8	3	2	45	13	23	12	2	1	96
Soundview Landing (fka Washington Vlg-Ph 2 - 4%) Norwalk Family 42 Under Construction Soundview Landing (fka Washington Vlg-Ph 2 - 9%) Norwalk Family 43 Under Construction Soundview Landing (fka Washington Vlg-Ph 2 - 9%) Norwalk Family 58 Under Construction Soundview Landing (fka Washington Vlg-Ph 3 - 4%) Norwalk Family 58 Under Construction Soundview Landing (fka Washington Vlg-Ph 3 - 4%) Norwalk Family 58 Under Construction Soundview Landing (fka Washington Vlg-Ph 3 - 4%) Norwalk Family 58 Under Construction SouthGreen Middletown Elderly 125 108 17 0 0 1 24 0 4 3 93 125 Southood Square I Stamford Family 149 119 25 1 0 0 4 79 50 3 0 9 144 Southwood Square-Ph 2 Stamford Family 160 33 16 3 0 0 2 29 17 2 0 2 55	Smithfield Gardens	Seymour	Elderly	56	33	18	2	C) 3	49) 1	0	0	0	6	56
Soundview Landing (fka Washington Vlg-Ph 2 - 9%) Norwalk Family 43 Under Construction Soundview Landing (fka Washington Vlg-Ph 3 - 4%) Norwalk Family 58 Under Construction Soundview Landing (fka Washington Vlg-Ph 3 - 4%) Norwalk Family 58 Under Construction South Green Middletown Elderly 125 108 17 0 0 1 24 0 4 3 93 125 South Green Middletown Elderly 125 108 17 0 0 1 24 0 4 3 93 125 Southwood Square I Stamford Family 119 25 1 0 0 4 79 50 3 0 9 145 Southwood Square-Ph 2 Stamford Family 110 83 25 1 0 0 1 70 37 0 0 1 100 Southwood Square-Ph 3 Stamford Family 56 33 16 3 0 0 2 29	Soromundi Commons	Hartford	Supportive	48	46	1	0	C) 0	12	21	13	0	0	1	47
Soundview Landing (fka Washington Vlg-Ph 3 - 4%) Norwalk Family 58 Under Construction South Green Middletown Elderly 125 108 17 0 0 1 24 0 4 3 93 125 South Green Middletown Elderly 125 108 17 0 0 1 24 0 4 3 93 125 Southford Park Waterbury Family 212 92 65 36 7 2 39 28 109 23 0 3 202 Southwood Square I Stamford Family 149 119 25 1 0 0 4 79 50 3 0 9 145 Southwood Square Ph 2 Stamford Family 10 83 25 1 0 0 1 70 37 0 0 1 108 Southwood Square Ph 3 Stamford Family 56 33 16 3 0 0 2 29 17	Soundview Landing (fka Washington Vlg-Ph 2 - 4%)	Norwalk	Family	42	Under C	Construction										
South Green Middletown Elderly 125 108 17 0 0 1 24 0 4 3 93 125 South Green Middletown Elderly 125 108 17 0 0 1 24 0 4 3 93 125 South Green Waterbury Family 212 92 65 36 7 2 39 28 109 23 0 3 202 Southwood Square I Stamford Family 149 119 25 1 0 0 4 79 50 3 0 9 144 Southwood Square-Ph 2 Stamford Family 10 83 25 1 0 0 1 70 37 0 0 1 100 Southwood Square-Ph 3 Stamford Family 56 33 16 3 0 0 2 29 17 2 0 2 52 St. Mary's Elderly Elderly 80 71	Soundview Landing (fka Washington VIg-Ph 2 - 9%)	Norwalk	Family	43	Under C	Construction										
Southford Park Waterbury Family 212 92 65 36 7 2 39 28 10 3 202 30 3 200 3 0 3 200 3 0 3 200 3 0 3 200 3 0 9 144 30 3 0 9 144 30 30 9 144 30 30 9 144 30 0 4 79 50 3 0 9 144 30 30 9 144 30 30 9 144 30 30 9 144 30 30 9 144 30 30 9 144 30 30 9 144 30 30 9 144 30 30 9 30 30 9 31 30 9 31 30 9 31 30 9 31 30 9 31 30 9 31 30 9 31 30 9 31 30	Soundview Landing (fka Washington Vlg-Ph 3 - 4%)															
Southwood Square I Stamford Family 149 119 25 1 0 0 4 79 50 3 0 9 144 Southwood Square-Ph 2 Stamford Family 110 83 25 1 0 0 1 70 37 0 0 1 100 Southwood Square-Ph 2 Stamford Family 56 33 16 3 0 0 1 70 37 0 0 1 100 Southwood Square-Ph 3 Stamford Family 56 33 16 3 0 0 2 29 17 2 0 2 52 Spencer Village I and II Manchester Elderly 80 71 7 0 0 62 8 7 0 1 0 76 St. Mary's Elderly East Hartford Elderly 56 53 1 1 0 0 32 16 5 0 0 2 55 St. Maurice Stamford <t< td=""><td></td><td></td><td></td><td></td><td></td><td></td><td></td><td></td><td></td><td></td><td></td><td></td><td></td><td></td><td></td><td>125</td></t<>																125
Southwood Square-Ph 2 Stamford Family 110 83 25 1 0 0 1 70 37 0 0 1 100 Southwood Square-Ph 3 Stamford Family 56 33 16 3 0 0 2 29 17 2 0 2 52 Spencer Village I and II Manchester Elderly 80 71 7 0 0 62 8 7 0 1 0 76 St. Mary's Elderly East Hartford Elderly 56 53 1 1 0 0 32 16 5 0 0 2 55 St. Mary's Residence New Britain Family 51 Not Required to Report V<														-	•	202
Southwood Square-Ph 3 Stamford Family 56 33 16 3 0 0 2 29 17 2 0 2 52 Spencer Village I and II Manchester Elderly 80 71 7 0 0 0 62 8 7 0 1 0 76 55 53 1 1 0 0 32 16 5 0 0 2 55 St. Mary's Elderly East Hartford Elderly 56 53 1 1 0 0 32 16 5 0 0 2 55 St. Mary's Residence New Britain Family 51 Not Required to Report 51							-	-	-						-	
Spencer Village I and II Manchester Elderly 80 71 7 0 0 0 62 8 7 0 1 0 7 0 0 0 62 8 7 0 1 0 0 62 8 7 0 1 0 0 62 8 7 0 1 0 0 62 8 7 0 1 0 0 32 16 5 0 0 2 55 55 55 55 0 0 2 55 55 55 0 0 2 55 55 55 0 0 2 55 55 55 55 1 1 0 0 32 16 5 0 0 2 55 55 55 55 55 55 1 1 0 0 32 16 5 0 0 2 55								-								109
St. Mary's Elderly East Hartford Elderly 56 53 1 0 0 32 16 5 0 0 2 55 St. Mary's Elderly East Hartford Elderly 56 53 1 1 0 0 32 16 5 0 0 2 55 St. Mary's Residence New Britain Family 51 Not Required to Report 5 0 0 2 55 St. Maurice Stamford Elderly 30 Not Required to Report 5 5 0 0 2 55		Stamford					-	-	-						_	
St. Mary's Residence New Britain Family 51 Not Required to Report St. Maurice Stamford Elderly 30 Not Required to Report							0		-				-			
St. Maurice Stamford Elderly 30 Not Required to Report	St. Mary's Elderly	East Hartford	Elderly		53	1	1	C	0	32	16	5	0	0	2	55
		New Britain	Family													
St. Paul's Flax Hill Co-op Norwalk Family 86 50 25 4 0 0 14 33 30 1 0 1 75	St. Maurice	Stamford	Elderly	30	Not Rec	uired to Repo	rt									
	St. Paul's Flax Hill Co-op	Norwalk	Family	86	50	25	4	C	0	14	33	30	1	0	1	79

Sittle Pipes North Cansan Family 37 27 9 0 0 28 2 4 0 0 Selvel Bager All, Ging Barger Guily Bethern Edelry 44 12 1 1 0 0 23 21 4 4 0 0 0 Selve Bager All, Ging Barger Guily Bethern Edelry 10 96 7 0 1 0 0 0 1 5 0 <td< th=""><th></th><th></th><th></th><th></th><th></th><th>Income</th><th>as a Percer</th><th>nt of AMI</th><th></th><th></th><th>F</th><th>ace/Ethnic</th><th>Туре</th><th></th><th></th><th></th></td<>						Income	as a Percer	nt of AMI			F	ace/Ethnic	Туре			
Develope Barbon Bar				# of						Non-	African	Hispanic/				Total # of
Sittle Pipes North Cansan Family 37 27 9 0 0 28 2 4 0 0 Selvel Bager All, Ging Barger Guily Bethern Edelry 44 12 1 1 0 0 23 21 4 4 0 0 0 Selve Bager All, Ging Barger Guily Bethern Edelry 10 96 7 0 1 0 0 0 1 5 0 <td< th=""><th>Development</th><th>Municipality</th><th>Housing Type</th><th></th><th><25%</th><th>25%-50%</th><th>51%-80%</th><th>81%-100%</th><th>>100%</th><th></th><th></th><th></th><th>Other</th><th>Asian</th><th>Unknown</th><th></th></td<>	Development	Municipality	Housing Type		<25%	25%-50%	51%-80%	81%-100%	>100%				Other	Asian	Unknown	
Sheike Barger Agle, Gha Barger Agle, Cha Barger Agl	St. Stephen's Townhouse	Branford	Family	7												
Stering Markar Lotis Bridgeport Family 61 27 21 6 2 1 31 21 4 1 0 0 Stonebridge Jal Some Aring Markov Berlin Edely 10 50 37 6 0 0 1 2 2 0 1 13 Stonebridge Aring Markov Berlin Edely 10 20 4 33 7 8 0 0 12 2 0 10 13 20 10	Station Place	North Canaan	Family	37	27	9	0	C) 0	28	2	2	4	0	0	36
Standarding Aptix Berin Elselw 101 99 67 0 100 11 6 1 0 0 1 0 1 0 1 0 1 0 1 0 1 0 1 0 1 0 1 0 1 0 0 0 <	Steele Berger Apts. (fka Berger Building)	New Haven	Elderly	144	132	11	1	C) 0	23	75	29	10	3	4	144
Stone Start, Start, M. M. Start, P. S. M. M. Start, P. S. M. M. Start, P. S. M.	Sterling Market Lofts	Bridgeport	Family	61	27	21	6	2	2 1	31	21	4	1	0	0	57
Sin An Shay Placo Agle, But My Statur's Placo) Huriford Support 24 2 0	Stonebridge Apts.	Berlin	Elderly	110	50	57	0	1	0	100) 1	5	1	0	1	108
Summa Southington Family 180 72 82 11 3 2 88 22 39 5 13 6 1114 Summa Norwekh Family 22 10 6 3 0 1 7 7 4 2 0 <td< td=""><td>Stonebridge II</td><td>Berlin</td><td>Elderly</td><td>84</td><td>38</td><td>37</td><td>8</td><td>C</td><td>) 0</td><td>77</td><td>′ 1</td><td>2</td><td>2</td><td>0</td><td>1</td><td>83</td></td<>	Stonebridge II	Berlin	Elderly	84	38	37	8	C) 0	77	′ 1	2	2	0	1	83
Summervools Norwekh Family 120 23 44 7 6 70 70 9 19 6 0 0 120	Sue Ann Shay Place Apts. (fka My Sister's Place)	Hartford	Supportive	34	25	2	0	0) 0	1	9	8	6	0	3	27
Summer banchory Summer banchory Supporte 8 0 1 7 7 4 2 0 0 2 Sunse Terrace Dunbury Supporte 8 1 7 0	Summer Brook Apts.	Southington	Family	180	72	82	11	3	3 2	83	22	39	5	13	8	170
Sunte Ranoe Denbury Sugorthe 8 1 7 0 <td>Summitwoods</td> <td>Norwich</td> <td>Family</td> <td>120</td> <td>23</td> <td>44</td> <td>34</td> <td>7</td> <td>′ <u>6</u></td> <td>70</td> <td>) 19</td> <td>19</td> <td>6</td> <td>0</td> <td>0</td> <td>114</td>	Summitwoods	Norwich	Family	120	23	44	34	7	′ <u>6</u>	70) 19	19	6	0	0	114
Sunse Ridge New Haven Fanity 112 96 169 16 0 2 150 12 2 2 0 301 Syramor Placo Bidgeport Elken/y 110 <	Summitwoods II	Norwich	Family	22	10	6	3	C) 1	7	7	4	2	0	0	20
Sycamon Piaco Bridgeport Eldery 110 Image of the stand of	Sunrise Terrace	Danbury	Supportive	8	1	7	0	C) 0	8	0	0	0	0	0	8
Tarbie Norke/ Family 17 Norke/ Family 120 Tarbies Steel Hardrod Family 120	Sunset Ridge	New Haven	Family	312	96	189	16	C) 0	22	2 150	125	2	2	0	301
Temps Binel Hartiont Family 120 Images A. Book Comwell Elder W. 64 15 29 18 10 55 4 0 0	Sycamore Place	Bridgeport	Elderly	118												
Three A. Rook Commell Eldery 64 15 29 18 1 0 59 4 0 0 0 0	Taftville	Norwich	Family	17												
Thomas Medion Homes Bridgeport Supportive 22 2 0 0 2 12 8 0 0 22 Thomas Medion House Piarvile Family 44 36 0 0 33 3 6 2 0 0 44 Tornington Wate Quart Tornington Wate Quart Tornington Wate Quart 10 0 0 33 3 6 2 0 0 44 Tornington Wate Quart Eiden T 77 6 0 0 0 10 10 0 0 10	Temple Street	Hartford	Family	120												
Threadwill Storkington Family 58 Mol Required report Image of the stork of the	Theresa A. Rook	Cromwell	Elderly	64	15	29	18	1	0	59) 4	0	0	0	0	63
Torms Housie Plaiving Faminy 44 36 0 0 33 3 6 2 0 0 Tormingtom Wate Apantments Tormingtom Stupporthe 44 7 0 0 7 1 0 0 1 3 7 1 0 0 1 3 7 1 0 0 1 3 7 1 0 0 1 1 0 0 1 1 3 1 0 0 0 1 1 0 0 1 1 0 0 1 1 0 0 1 1 0 0 1 1 0	Thomas Merton Homes	Bridgeport	Supportive	22	22	0	0	C) 0	2	. 12	8	0	0	0	22
Toring for West Apartments Torngion Eiden/y 79 62 15 0 0 72 1 0 0 1 3 777 Tornign Dirigits fort M KGall Foundation, The) Endgeport Elden/y 137 130 5 0 0 0 0 1 3 0 0 0 1 0 0 1 3 0 <	Threadmill Apartments	Stonington	Family	58	Not Req	uired to Rep	ort									
Toringion Pilots (part of MoCall Foundation, The) Tongion Supportive 44 Toweri II Bridgeport Elderly 137 130 0 0 42 10 1 0 0 135 Treadwall Commons Handen Support/n 10 6 3 1 0 <t< td=""><td>Torrant House</td><td>Plainville</td><td>Family</td><td>44</td><td>38</td><td>6</td><td>0</td><td>C</td><td>) 0</td><td>33</td><td>3</td><td>6</td><td>2</td><td>0</td><td>0</td><td>44</td></t<>	Torrant House	Plainville	Family	44	38	6	0	C) 0	33	3	6	2	0	0	44
Tower III Bridgeport Eldery 137 130 5 0 0 4 20 110 1 0 0 135 Tradewill Commons Humden Supportive 16 3 1 0 0 7 3 0 0 100 Trink Pask Apts. Stanford Family 164 2 23 23 0 0 0 148 Trink Pask Apts. Manchester Family 104 71 27 1 0 0 7 56 25 4 4 3 699 Val Mach Supportive Housing Manchester Family 11 0 0 10 2 8 3 0 0 2 15 Valmark Apts 15 77 9 7 1 0 0 0 2 20 15 Valmark Apts 16 0 0 12 15 Valmark Apts 14 4 11 <td< td=""><td>Torringford West Apartments</td><td>Torrington</td><td>Elderly</td><td>79</td><td>62</td><td>15</td><td>0</td><td>0</td><td>) 0</td><td>72</td><td>2 1</td><td>0</td><td>0</td><td>1</td><td>3</td><td>77</td></td<>	Torringford West Apartments	Torrington	Elderly	79	62	15	0	0) 0	72	2 1	0	0	1	3	77
Treadwall Commons Handen Supportive 10 6 3 1 0 0 7 3 0 0 10 Trinkly Park Apts. Stamford Family 48 29 16 3 0 0 2 23 23 0 0 48 99 Union Street Coop. Marchester Family 25 7 9 7 1 0 4 9 11 0 0 24 Valley Stapportive Housing New Haven Supportive 13 2 0 0 8 6 0 0 0 2 8 3 0 0 14 Valley Supportive Housing Ansonia & Derby Supportive 20 14 0 0 0 6 6 0 0 0 14 Velocid Kardines Walerford Elderly 90 52 33 0 0 12 1 5 0 0 2 2 0 0 14 4 1 10 0 2 2	Torrington Pilots (part of McCall Foundation, The)	Torrington	Supportive	4												
Trinip Park Apts. Starrford Family 44 29 16 3 0 2 23 23 0 0 0 44 Trinity Rowe Apts.) New Haven Family 104 71 27 1 0 0 7 56 25 4 4 3 99 Union Street Co-op. Manchester Family 25 7 9 7 1 0 0 2 8 3 0 0 2 11 0 0 2 8 3 0 0 2 11 0 0 2 8 3 0 0 2 11 0 0 2 11 0 0 2 11 0 0 2 11 0 0 0 0 0 0 11 1 0 0 2 11 11 0 0 2 10 11 11 11 0 0 2 12 11 11 0 0 12 1 5 0	Tower II	Bridgeport	Elderly	137	130	5	0	C) 0	4	20	110	1	0	0	135
Trinip Rove Apts. (ha Wm. T. Rove Apts.) New Haven Family 104 71 27 1 0 0 7 56 25 4 4 3 99 Union Street Co-op. Menchester Family 25 7 9 7 1 0 4 9 11 0 <td< td=""><td>Treadwell Commons</td><td></td><td>Supportive</td><td>10</td><td>6</td><td>3</td><td>1</td><td>0</td><td>) 0</td><td>0</td><td>) 7</td><td>3</td><td>0</td><td>0</td><td>0</td><td>10</td></td<>	Treadwell Commons		Supportive	10	6	3	1	0) 0	0) 7	3	0	0	0	10
Trinip Rove Apts. (ha Wm. T. Rove Apts.) New Haven Family 104 71 27 1 0 0 7 56 25 4 4 3 99 Union Street Co-op. Menchester Family 25 7 9 7 1 0 4 9 11 0 <td< td=""><td>Trinity Park Apts.</td><td>Stamford</td><td></td><td>48</td><td>29</td><td>16</td><td>3</td><td>C</td><td>) 0</td><td>2</td><td>23</td><td>23</td><td>0</td><td>0</td><td>0</td><td>48</td></td<>	Trinity Park Apts.	Stamford		48	29	16	3	C) 0	2	23	23	0	0	0	48
Val Marci Supportive New Haven Supportive 17 13 2 0 0 2 8 3 0 0 2 15 Valley Park Apartments Torrington Supportive 20 14 0 0 0 8 6 0 0 0 14 Valley Supportive 200 14 0 0 0 8 6 0 0 0 14 Valley Alley Ark Apartments Manchester Family 210 2 47 108 24 21 151 27 16 5 3 0 0 14 Velocin Gardens Wendford Elderly 90 2 18 0 0 12 1 5 0 0 2 0 73 73 73 73 74 0 1 0 1 0 1 10 10 10 10 10 10 10 10 10 10 10 10 10 10 10 10 10 10 <th< td=""><td>Trinity Rowe Apts. (fka Wm. T. Rowe Apts.)</td><td></td><td>,</td><td>104</td><td></td><td></td><td>1</td><td>0</td><td>) 0</td><td>7</td><td>56</td><td></td><td></td><td>4</td><td>3</td><td></td></th<>	Trinity Rowe Apts. (fka Wm. T. Rowe Apts.)		,	104			1	0) 0	7	56			4	3	
Valley Park Apartments Tomington Supportive 13 Image: Constraint of the constraint	Union Street Co-op.	Manchester		25	7		7	1	0	4	9			0		
Valley Supportive Housing Ansonia & Derby Supportive 20 14 0 0 8 6 0 0 0 144 Velvet Mill Manchester Family 210 2 47 108 24 21 151 27 16 5 3 0 20 Victoria Gardens Wateford Elderly 90 52 33 0 0 165 14 4 1 1 0 85 3 0 20 2 20 20 0 12 1 5 9 2 0 73 1 0 1 0 2 110	Val Macri Supportive Housing	New Haven	Supportive	17	13	2	0	C) 0	2	. 8	3	0	0	2	15
Velvet Mit Manchester Family 210 2 47 108 24 21 151 27 16 5 3 0 2020 Victoria Gardens Waterford Elderly 90 52 33 0 0 0 65 14 4 1 1 0 85 Vilage at Nales Court (The) Westport Family 78 49 21 2 1 0 47 10 5 9 2 0 73 Vilage at Killingly, The (fika Robinwood) Dayvile Family 16 90 19 0 1 0 92 11 4 0 2 1 110 Vilage at Killingly, The (fika Robinwood) Dayvile Family 108 28 40 33 6 1 8 51 44 1 0 0 89 2 0 108 89 24 33 6 1 8 51 44 4 0 0 0 0 0 0 0 0 <td< td=""><td>Valley Park Apartments</td><td>Torrington</td><td>Supportive</td><td>13</td><td></td><td></td><td></td><td></td><td></td><td></td><td></td><td></td><td></td><td></td><td></td><td></td></td<>	Valley Park Apartments	Torrington	Supportive	13												
Victoria Gardens Waterford Elderly 90 52 33 0 0 65 14 4 1 1 0 85 Vilage Apts. Meriden Family 72 18 2 0 0 12 1 5 0 0 2 20 Vilage at Allingly. The (ka Robinwood) Dayvile Family 116 90 19 0 1 0 92 11 4 0 2 1 10 93 2 0 73 Vilage at Killingly. The (ka Robinwood) Dayvile Family 116 90 19 0 1 0 92 11 4 0 2 1 10 0 83 10 0 0 83 1 0 0 83 11 0 0 83 11 0 0 16 11 0 10 10 10 10 10 10 10 10 10 10 10 0 10 10 10 10 10 10	Valley Supportive Housing	•	Supportive	20	14	0	0	C) 0	8	6	0	0	0	0	14
Village Apts. Meriden Family 22 18 2 0 0 12 1 5 0 0 2 20 Village at Killingly, The (fika Robinwood) Dayville Family 716 49 21 2 1 0 47 10 5 9 2 0 73 Village at Killingly, The (fika Robinwood) Dayville Family 116 90 19 0 1 0 92 11 4 0 2 1 10 10 92 11 4 0 2 1 10 0 92 11 10 0 73 73 73 73 73 73 73 75 68 7 0 0 55 6 7 2 50 75 75 75 74 0 0 75 75 74 0 0 75 75 75 73 71 0 0 0 0 76 75 75 73 71 0 0 0 0	Velvet Mill	Manchester	Family	210	2	47	108	24	21	151	27	16	5	3	0	202
Village at Hales Court (The) Westport Family 78 49 21 2 1 0 47 10 5 9 2 0 73 Village at Killingly, The (fka Robinwood) Dayville Family 116 90 19 0 1 0 92 11 4 0 2 1 10 0 89 Village at Killingly, The (fka Robinwood) Dayville Family 101 54 33 2 0 0 87 1 0 1 0 1 0 0 889 Village at Killingly, The (fka Robinwood) Norwich Elderly 75 68 7 0 0 0 55 6 7 2 5 0 75 Watson Farm South Windsor Elderly 70 31 31 5 0 0 30 19 14 2 2 0 67 Watson Farm Norwich Family 70 31 31 5 0 0 30 19 14 2	Victoria Gardens	Waterford	Elderly	90	52	33	0	0) 0	65	i 14	4	1	1	0	85
Village at Hales Court (The) Westport Family 78 49 21 2 1 0 47 10 5 9 2 0 73 Village at Killingly, The (fka Robinwood) Dayville Family 116 90 19 0 1 0 92 11 4 0 2 1 10 0 89 Village at Killingly, The (fka Robinwood) Dayville Family 101 54 33 2 0 0 87 1 0 1 0 1 0 0 889 Village at Killingly, The (fka Robinwood) Norwich Elderly 75 68 7 0 0 0 55 6 7 2 5 0 75 Watson Farm South Windsor Elderly 70 31 31 5 0 0 30 19 14 2 2 0 67 Watson Farm Norwich Family 70 31 31 5 0 0 30 19 14 2	Village Apts.	Meriden	Family	22	18	2	0	C) 0	12	2 1	5	0	0	2	20
Village at Yorkshire Farmington Elderly 91 54 33 2 0 87 1 0 1 0 0 89 Village Court Norwich Elderly 75 68 7 0 0 0 55 6 7 2 5 0 75 Watertown Crossing Village 1 0 1 8 51 48 1 0 0 108 Watertown Crossing Village Watertown Crossing Village Norwich Elderly 72 39 31 1 0 58 7 6 0 0 0 71 Watertown Crossing Village Hartford Family 70 31 31 5 0 0 30 19 14 2 2 0 0 2 0 0 0 0 0 0 0 0 0 0 0 0 0 0 0 0 0 0	Village at Hales Court (The)	Westport	Family	78	49	21	2	1	0	47	/ 10	5	9	2	0	73
Village Court Norwigh Elderly 75 68 7 0 0 0 55 6 7 2 5 0 75 Waterown Crossing Village Waterbury Family 108 28 40 33 6 1 8 51 48 1 0 0 108 Waterown Crossing Village Waterbury Family 72 39 31 1 0 0 58 7 6 0 0 0 71 Wauregan Hotel (The) Norwich Family 70 31 31 5 0 0 30 19 14 2 2 0 67 Wearegan Hotel (The) Norwich Family 30 10 15 3 1 0 1 9 19 0 0 0 29 Wearegan Hotel (The) Norwich Elderly 98 79 15 0 0 0 72 6 11 3 1 1 94 Wescott, The (fka Newbury Commons)	Village at Killingly, The (fka Robinwood)	Dayville	Family	116	90	19	0	1	0	92	2 11	4	0	2	1	110
Watertown Crossing Village Waterbury Family 108 28 40 33 6 1 8 51 48 1 0 0 108 Waterson Farm South Windsor Elderly 72 39 31 1 0 0 58 7 6 0 0 0 71 Wauregan Hotel (The) Norwich Family 70 31 31 5 0 0 30 19 14 2 2 0 67 Webster St. Mutual Housing Hartford Family 30 10 15 3 1 0 1 9 19 0 0 0 29 Wequonoc Village Norwich Elderly 98 79 15 0 0 0 72 6 11 3 1 1 94 Wescott, The (fk Newbury Commons) Stamford Family 127 Not Required to Report Vestowoft (fk a SP progress Dr. or Vidal Court) Stamford Family 95 62 28 3 0 0	Village at Yorkshire	Farmington	Elderly	91	54	33	2	0) 0	87	′ 1	0	1	0	0	89
Watertown Crossing Village Waterbury Family 108 28 40 33 6 1 8 51 48 1 0 0 108 Waterson Farm South Windsor Elderly 72 39 31 1 0 0 58 7 6 0 0 0 71 Wauregan Hotel (The) Norwich Family 70 31 31 5 0 0 30 19 14 2 2 0 67 Webster St. Mutual Housing Hartford Family 30 10 15 3 1 0 1 9 19 0 0 0 29 Wequonoc Village Norwich Elderly 98 79 15 0 0 0 72 6 11 3 1 1 94 Wescott, The (fk Newbury Commons) Stamford Family 127 Not Required to Report Vestowoft (fk a SP progress Dr. or Vidal Court) Stamford Family 95 62 28 3 0 0	Village Court	Norwich	Elderly	75	68	7	0	0) 0	55	6	7	2	5	0	75
Wauregan Hotel (The) Norwich Family 70 31 31 31 5 0 0 30 19 14 2 2 0 67 Webster St. Mutual Housing Hartford Family 30 10 15 3 1 0 1 9 19 0 0 0 29 Webster St. Mutual Housing Hartford Family 30 10 15 3 1 0 1 9 19 0 0 0 29 Weptornoc Village Norwich Elderly 98 79 15 0 0 0 72 6 11 3 1 1 94 Wescott, The (fka Newbury Commons) Stamford Family 127 Not Required to Report Vestovillage Apartments New Haven Family 95 62 28 3 0 0 1 0 0 0 93 Westowod (fka 58 Progress Dr. or Vidal Court) Stamford Family 34 17 13 2 1 0 15 <td< td=""><td>Watertown Crossing Village</td><td>Waterbury</td><td>Family</td><td>108</td><td>28</td><td>40</td><td>33</td><td>6</td><td>6 1</td><td>8</td><td>51</td><td>48</td><td>1</td><td>0</td><td>0</td><td>108</td></td<>	Watertown Crossing Village	Waterbury	Family	108	28	40	33	6	6 1	8	51	48	1	0	0	108
Webster St. Mutual Housing Hartford Family 30 10 15 3 1 0 1 9 19 0 0 0 29 Wequonnoc Village Norwich Elderly 98 79 15 0 0 0 72 6 11 3 1 1 94 Wescott, The (fka Newbury Commons) Stamford Family 261 Not Required to Report 94 95 95 95 95 95 95 95	Watson Farm	South Windsor	Elderly	72	39	31	1	C) 0	58	3 7	6	0	0	0	71
Wequonnoc Village Norwich Elderly 98 79 15 0 0 72 6 11 3 1 1 94 Wescott, The (fka Newbury Commons) Stamford Family 261 Not Required to Report 94 Wescott, The (fka Newbury Commons) Stamford Family 261 Not Required to Report	Wauregan Hotel (The)	Norwich	Family	70	31	31	5	0) 0	30) 19	14	2	2	0	67
Wescott, The (fka Newbury Commons) Stamford Family 261 Not Required to Report Image: Common Stamport Image: Common Stampo	Webster St. Mutual Housing	Hartford	Family	30	10	15	3	1	0	1	9	19	0	0	0	29
West Village Apartments New Haven Family 127 Not Required to Report Use State Support State<	Wequonnoc Village	Norwich	Elderly	98	79	15	0	0) 0	72	2 6	11	3	1	1	94
Westport Rotary Centennial House Westport Supportive 6 6 0 0 0 5 0 1 0 0 0 6 Westport Rotary Centennial House Westport Stamford Family 95 62 28 3 0 0 20 53 16 4 0 0 93 Westwoods Apartments Farmington Family 34 17 13 2 1 0 15 8 7 3 0 0 33 Whatewoods Apartments Farmington Family 34 17 13 2 1 0 15 8 7 3 0 0 33 Whatewoods Apartments Farmington Family 34 17 13 2 1 0 6 11 2 0 0 33 Whatewoods Apartments New Haven Supportive 22 18 2 0 0 6 <	Wescott, The (fka Newbury Commons)	Stamford	Family	261	Not Reg	uired to Rep	ort									
Westwood (fka 58 Progress Dr. or Vidal Court) Stamford Family 95 62 28 3 0 0 20 53 16 4 0 0 93 Westwoods Apartments Farmington Family 34 17 13 2 1 0 15 8 7 3 0 0 33 Whalley Terrace Supportive Housing New Haven Supportive 22 18 2 0 0 6 11 2 0 0 1 20 Whispering Pines Phase II Avon Elderly 53 15 35 1 0 0 46 3 0 2 0 0 51 William H. Wamer Woodbridge Elderly 30 28 2 0 0 0 24 6 0 0 0 30 Willow Arms East Hartford Elderly 96 83 12 0 0 0 46 13 31 0 5 0 95 Willow Creek Apartments Phase I	West Village Apartments	New Haven	Family	127	Not Req	uired to Rep	ort									
Westwoods Apartments Farmington Family 34 17 13 2 1 0 15 8 7 3 0 0 33 Whalley Terrace Supportive Housing New Haven Supportive 22 18 2 0 0 6 11 2 0 0 1 20 Whispering Pines Phase II Avon Elderly 53 15 35 1 0 0 46 3 0 2 0 0 51 William H. Wamer Woodbridge Elderly 30 28 2 0 0 0 24 6 0 0 0 30 Willow Arms East Hartford Elderly 96 83 12 0 0 0 46 13 31 0 5 0 95 Willow Creek Apartments Phase I Hartford Family 62 Under Construction Under Construction Under Construction Under Construction </td <td>Westport Rotary Centennial House</td> <td>Westport</td> <td>Supportive</td> <td>6</td> <td>6</td> <td>0</td> <td>0</td> <td>C</td> <td>) 0</td> <td>5</td> <td>; O</td> <td>1</td> <td>0</td> <td>0</td> <td>0</td> <td>6</td>	Westport Rotary Centennial House	Westport	Supportive	6	6	0	0	C) 0	5	; O	1	0	0	0	6
Westwoods Apartments Farmington Family 34 17 13 2 1 0 15 8 7 3 0 0 33 Whalley Terrace Supportive Housing New Haven Supportive 22 18 2 0 0 6 11 2 0 0 1 20 Whispering Pines Phase II Avon Elderly 53 15 35 1 0 0 46 3 0 2 0 0 51 William H. Warner Woodbridge Elderly 30 28 2 0 0 0 46 3 0 2 0 0 30 Willow Arms East Hartford Elderly 96 83 12 0 0 0 46 13 31 0 5 0 95 Willow Creek Apartments Phase I Hartford Family 62 Under Construction Under Construction Under Construction	Westwood (fka 58 Progress Dr. or Vidal Court)			95	62	28	3	C) 0	20	53	16	4	0	0	
Whalley Terrace Supportive Housing New Haven Supportive 22 18 2 0 0 6 11 2 0 0 1 20 0 15 10 <td>Westwoods Apartments</td> <td>Farmington</td> <td>Family</td> <td>34</td> <td>17</td> <td>13</td> <td>2</td> <td>1</td> <td>0</td> <td>15</td> <td>6 8</td> <td>7</td> <td>3</td> <td>0</td> <td>0</td> <td></td>	Westwoods Apartments	Farmington	Family	34	17	13	2	1	0	15	6 8	7	3	0	0	
Whispering Pines Phase II Avon Elderly 53 15 35 1 0 46 3 0 2 0 0 51 William H. Wamer Woodbridge Elderly 30 28 2 0 0 0 24 6 0 0 0 30 30 30 28 2 0 0 0 24 6 0 0 0 31 31 31 31 31 30 5 0 95 30 30 31 31 30 5 30 30 30 30 30 30 30 30 30 30	Whalley Terrace Supportive Housing							C) 0							
William H. Wamer Woodbridge Elderly 30 28 2 0 0 0 24 6 0 0 0 0 30 Willow Arms East Hartford Elderly 96 83 12 0 0 0 46 13 31 0 5 0 95 Willow Creek Apartments Phase I Hartford Family 62 Under Construction U	Whispering Pines Phase II			53	15	35	1	0) 0	46	3			0	0	
Willow Arms East Hartford Elderly 96 83 12 0 0 46 13 31 0 5 0 95 Willow Creek Apartments Phase I Hartford Family 62 Under Construction 0 0 46 13 31 0 5 0 95	William H. Warner						0					-				
Willow Creek Apartments Phase I Hartford Family 62 Under Construction	Willow Arms	· ·					-					-				
	Willow Creek Apartments Phase I															
		Hartford	Family													

					Incom	e as a Percen	t of AMI			F	Race/Ethnic	Туре			
Development	Municipality	Housing Type	# of UNITS	<25%	25%-50%	51%-80%	81%-100%	>100%	Non- Minority	African American	Hispanic/ Latino	Other	Asian	Unknown	Total # of reported units
Willowcrest Apts	Middletown	Family	151	61	61	23	3	0	50	51	32	14	1	0	148
Wilton Commons	Wilton	Elderly	51	32	18	0	0	0	45	2	0	0	0	3	50
Womens Center / CIL Properties	New London & Norwich	Supportive	4												
Woodland Hills Apts.	Torrington	Family	176	137	33	1	0	0	19	7	138	6	1	0	171
Woodside Village	Bloomfield	Elderly	177	134	42	0	0	0	34	118	21	2	0	1	176
Woodview Apartments	Watertown	Elderly	80	64	16	0	0	0	73	2	0	3	0	2	80
Woodward Cliffs	Norwalk	Family	6	4	1	0	0	0	0	5	0	0	0	0	5
Yale Street Commons	Bridgeport	Family	44	21	18	3	0	0	1	13	27	1	0	0	42
Zbikowski Park	Bristol	Family	90	63	24	2	0	0	58	13	16	0	1	1	89

= Did not report

Multifamily: CHFA Portfolio of Persons on a Wait List

			# of	Non- Af	rican H	ispanic	hnic Type			Total # of
Development	Municipality	Housing Type	UNITS			Latino	Other	Asian	Unknown	reported units
11 Erwin Place (fka Don B. Oquendo Co-Op)	New Britain	Family	6	Not Required to	Report					
117 Wells (fka First Church Village)	Wethersfield	Elderly	75	63	34	32	4	6	5	144
213 Buckingham Street	Hartford	Family	24							
24 Colony Street	Meriden	Family	63							
272 Cleveland Ave (fka Cleve. Ave Coop REO)	Hartford	Family	10	Not Required to	Report					
323 Fairfield Ave. at Bijou Square	Bridgeport	Family	84	Not Required to	Report					
333 State Street	Bridgeport	Family	65	Not Required to						
451 Putnam Ave.(fka Shai LeVA)	Hamden	Supportive	17	Maintained by T		/				
54 Grand Street	Middletown	Family	3							
Alfred E. Plant Elderly Housing	West Hartford	Elderly	137	0	0	0	0	0	189	189
American Legion Housing	Griswold	Supportive	18	Maintained by T	hird-Party					
Amston Village	Colchester	Elderly	32	10	1	2	0	0	0	13
Anvil Place (fka New Royal Bride)	New Britain	Elderly	28	9	10	17	3	0		
Arch Street Housing (aka Friendship Service Ctr)	New Britain	Supportive	21							
Areyto Apts. (fka Casa Bridgeport)	Bridgeport	Supportive	20	Maintained by T	hird-Party	,				
Armstrong Court Phase 1	Greenwich	Family	18	Under Construc						
ArtLoftWest	New Haven	Family	18	Not Required to						
Artspace Norwich	Norwich	Family	58	0	0	0	0	0	0	C
Artspace Windham	Windham	Family	48	5	4	9	0	1	0	-
Atlantic Park Apts.	Stamford	Supportive	27						0	
Augustus Manor	Stamford	Elderly	105							
Avery Heights	Groton	Elderly	105	80	10	20	1	0	7	118
Bamum House	Bridgeport	Elderly	84	4	8	20	0	0	2	
Bayview Towers	Stamford	Family	200	8	6	9	0	1	12	
Beechwood Gardens	New Haven	Family	82	15	32	14	0	0	41	
Berry Patch I	South Windsor	Elderly	102	90	15	22	7	3		
Berry Patch II	South Windsor	Elderly	94	See Berry Patch		22	,	5	0	145
Bethel A M E	Norwalk	Family	10	See Delly Fatci	••					
Beth-El Mutual Housing (aka Liberty Pointe)	Milford	Supportive	5							
Bigelow Commons	Enfield	Family	471	0	0	0	0	0	0	C
V	Hartford	Family	112	U	0	0	0	0	0	
Billings Forge Apartments Birch Meadow	Manchester	Elderly	100	38	19	7	0	1	0	65
Bloomfield Specialty Housing	Bloomfield	Family	38	30	19	/	0		0	00
Boulder Ridge	Canton	Elderly	98	156	1	5	2	2	25	191
	Meriden	Family	74	100	1	5	2	2	25	191
Bradley Estates I	Meriden	Family	42	30	8	59	0	0	4	101
Bradley Estates II					-		0	-		
Brick Row	Windham	Supportive	30	74 35	10	51 70	0	0	2	
Bridgeport Elderly (fka 2400 North Avenue)	Bridgeport	Elderly	85		53		2	0	9	
Brookfield Village	Brookfield	Family	48	88	9	5	0	2		
Brookside Commons Apartments	East Hartford	Family	258	0	0	0	0	0	0	C
Brookside Phase I (fka West Rock Phase I)	New Haven	Family	101	10						
Brookside Village Apts.	Stonington	Elderly	160	42	4	2	0	0	1	
Brytania Square (fka Pinnacle Heights Ext.)	New Britain	Family	66	11	13	114	8	1	0	
Burritt House	New Britain	Elderly	65	28	27	106	0	3	6	
Byam Village	Waterbury	Family	46	11	11	37	0	0	3	62
Canterbury Gardens	New Haven	Supportive	34							
Canton Specialty Housing	Canton	Family	40							
Capitol Towers Apartments	Hartford	Elderly	144	2	7	30	0	0	0	
Carmen Romano (fka Parnell Place)	North Haven	Elderly	103	15	3	3	0	0	0	21

						Race/Et	hnic Type			
			# of	Non-	African	Hispanic				Total # of
Development	Municipality	Housing Type	UNITS	Minority	American	•	Other	Asian	Unknown	reported units
Casa De Francisco	Hartford	Supportive	50	7	10	15	0	0	0	32
Casa Familia	New Haven	Family	30							
Casa Nueva	Hartford	Family	79	1	1	39	0	0	0	41
Cathedral Green	Hartford	Supportive	28	0			0	0	16	
Cedar Hill	New Haven	Supportive	25	0	-	0	0	0	30	
Cedarwoods Apartments	Windham	Family	60	0	-	0	0	0	21	21
Center Street Apartments	Manchester	Supportive	20	2	-	2	1	0	0	
Center Street Apartments II	Manchester	Supportive	20	2		5	0	0	0	-
Center Village	Glastonbury	Elderly	72	166	37	54	5	9	88	359
Chamberlain Heights	Meriden	Family	124							000
Charles Street Apts. (fka Charles St. Place)	Meriden	Family	80	2	1	3	0	0	3	9
Cherry Street Lofts	Bridgeport	Family	157	0		0	0	0	0	
Cheshire Hillside Vil. I	Cheshire	Elderly	50	0	0	0	0	0	81	81
Cheshire Village II	Cheshire	Elderly	50	-	ire Hillside \		0	0	01	01
Chestnut Grove	New Milford	Elderly	40	7			0	0	0	7
Cityscape Apts.	Hartford	Family	74	0	-	-	0	0	2	
Clifford House		Elderly	101	21	42	32	2	5	5	
Clinton Commons	Bridgeport Bridgeport	Family	33	21	42	52	2	5	5	107
Clocktower Mill		Family	185	0	0	0	0	0	0	0
	Manchester			0	0	0	0	0	0	0
Colony (The)	Stamford	Supportive	29	-	0		0		0	0
Comfield Apartments	Ellington	Family	216	0	-	0	0	0	0	0
Cosgrove Commons	Hartford	Supportive	24		by Third-Pa		-			45
Country Place	Colchester	Family	112	9	-	2	0	1	0	
Country Place II	Colchester	Family	82	/	3	1	0	0	0	11
Country Village Apartments	Waterbury	Family	232							
Countrywood at Enfield	Enfield	Family	208		ed to Submi					
Countrywood at Vernon	Vemon	Family	148	0	-	0	0	0	0	0
Courtland Arms	New Britain	Family	24	Under Con						
Crescent Apts. (fka Crescent Bldg.)	Bridgeport	Supportive	38	Maintained	by Third-Pa	irty				
Crescent Crossings Phase 1-A	Bridgeport	Family	93							
Crestwood Co-operative	Norwalk	Family	19	0	-	0	0	0	0	0
Crossroads of Enfield	Enfield	Family	90	Not Require	ed to Submi	t				
Danbury Commons	Danbury	Elderly	188							
Danbury Tower	Danbury	Elderly	81	59	13	34	2	6	2	116
Deer Meadow	Bloomfield	Family	48							
Deerfield Apartments	Windsor	Family	176	0			0	0	0	
Deerfield Village	East Lyme	Family	100	11	2	3	0	0	5	21
Diamond Court (fka Diamond Court-REO)	Waterbury	Family	80	Not Require	ed to Report	t				
Dillon Place	Hartford	Family	65	0	31	15	0	0	0	
Dutton Heights	Bristol	Family	84	29	8	36	0	0	1	74
Dye House Apartments	Manchester	Family	57	10	12	11	0	0	7	40
Eastgate II	Waterbury	Elderly	44	0	0	0	0	0	16	16
Easton Place	East Hartford	Family	50	1	21	15	0	0	0	37
Elias Howe Elderly Housing	Bridgeport	Elderly	37							
Elizabeth Square	Norwich	Family	29							
Ella Grasso	Putnam	Elderly	72							
Eno Farms (REO)	Simsbury	Family	50	0	2	0	0	0	1	3
Enterprise Abbott Apts.	Waterbury	Elderly	187	Under Con			v			, i i i i i i i i i i i i i i i i i i i
Executive Square House	Wethersfield	Elderly	240	27	8	20	4	0	9	68
Literative equale riedee	Troutoronoid	Lincolly	240	21	0	20	- 7	0	3	00

						Race/Et	hnic Type			
			# of	Non-	African	Hispanic				Total # of
Development	Municipality	Housing Type	UNITS	Minority	American	/Latino	Other	Asian	Unknown	reported units
Fair Street Apartments	Norwalk	Family	57	0	0	0	0	0	46	46
Fairfield Apts. (fka Fairfield Avenue)	Bridgeport	Supportive	34	Maintained	by Third-Pa	rty				
Fairfield Ridge Apartments	Danbury	Family	58	0	0	0	0	0	0	0
Fairgate (fka Fairfield Court Revitalization)	Stamford	Family	90	41	242	143	23	8	14	471
Fellowship Commons Westville	New Haven	Supportive	18	6	15	6	0	0	1	28
Ferry Street	New Haven	Supportive	24							
First Step / Sound Community Service	Groton & New London	Supportive	13							
Fitch Court	Windsor	Elderly	40	Not Requir	ed to Report					
Florence Mill	Vemon	Elderly	114	16			0	0	5	26
Florence Virtue	New Haven	Family	129		-	_	-	-	-	
Foote Commons	Cheshire	Family	20	19	7	5	3	0	1	35
Francis Xavier Plaza	Waterbury	Supportive	20	1	-	-	0	0	0	12
Franklin, The (fka Park City Apts.)	Bridgeport	Supportive	48		by Third-Pa	-	0	•	•	12
Freshwater Pond	Enfield	Family	75	16		43	0	0	11	77
Friendship House	Stamford	Family	121	10	,	45	0	0		
Frog Hollow Homes	Hartford	Family	26							
Frost Homestead	Waterbury	Family	63	5	14	17	0	0	0	36
Full Circle (fka Carter Court)			20	33		107	8	2	0	272
/	Glastonbury	Family			122	107	8	2	0	212
Gateway at 570 (fka 570 State Street)	Bridgeport	Supportive	30					0.4		110
Geller Commons (fka Sanford Commons)	Hamden	Supportive	33	26		2	0	34	18	118
Glen (The)	Winsted	Elderly	49	2	-	0	0	0	1	3
Glenbrook Manor	Stamford	Elderly	44	23	15	0	8	0	7	53
Green Court	Middletown	Family	14							
Greenbriar Hills Apartments	Watertown	Family	182							
Griswold Hills	Newington	Family	128							
Groton Estates	Groton	Family	340	0	-	0	0	0	0	0
Groton Pilots	Groton	Supportive	6		by Third-Pa					
Hamden Specialty Housing	Hamden	Family	77	215	258	225	2	7	153	860
Hamilton Park Apartments	Norwich	Elderly	120	47	13	16	2	1	28	107
HANH RAD Group 1 (aka Katherine Harvey Terrace, Newhall										
Gdns, Prescott Bush Mall & Constance B. Motley)	New Haven	Elderly	144	2,338	3,235	2,444	50	57	1,707	9,831
HANH RAD Group 2 (aka Fulton Park, Waverly Townhouses &	k.									
Stanley Justice)	New Haven	Family	70	Under Red	evelopment					
Hanover Towers	Meriden	Elderly	100	26	4	50	0	2	0	82
Harbor Towers	Meriden	Elderly	202	25	4	34	0	0	0	63
Harrison Apartments	Bridgeport	Supportive	102	Maintained	by Third-Pa	rtv				
Hart Street Gardens	New Britain	Family	20	0		4	0	0	7	11
Hedgewood Apts.	Norwich	Family	100	0	-	0	0	0	0	0
Herbert T. Clark	Glastonbury	Elderly	25	25	-	1	1	0	5	37
Heritage Commons	Middletown	Elderly	89	0	-	0	0	0	0	0
Heritage Glen Apartments	Farmington	Family	68	37	-	40	13	3	9	131
Highwood Gardens	Hamden	Family	16	0		0	0	0	11	11
Highwood Square	Hamden	Family	27		0	0	0	0		
Hill to Downtown	New Haven	Family	30	Under Con	struction					
	South Windsor		88	80		15	4	2	14	125
Hillcrest (fka Hillstead/Kelly Farm)		Elderly	24				4	2	14	125
Historic Asylum Hill	Hartford	Family			ed to Submi		•	•		
Hollander Building	Hartford	Family	70	0	0	0	0	0	21	21
Homes at Pride Point (fka Bates Woods Apts.)	New London	Family	126	_		0.0	-	-		
Homes at Progress Point (fka Briarcliff Apts.)	New London	Family	106	7	10	28	0	0	0	45

						Race/Et	hnic Type			
			# of	Non-	African	Hispanic				Total # of
Development	Municipality	Housing Type	UNITS	Minority	American	/Latino	Other	Asian	Unknown	reported units
Howard Apartments	New Haven	Family	13	Not Require	ed to Report					
Hudson View Commons	Hartford	Supportive	28	Maintained	by Third-Pa	rty				
Hunter's Ridge	Farmington	Elderly	51	82		1	0	0	3	87
Huntington Place	Trumbull	Elderly	40	14		9	0	2	0	
Huntington Woods	Bristol	Family	280							
Indian Field Apartments	New Milford	Family	40	0	0	0	0	0	0	0
Industria Commons (fka Corbin Heights)	New Britain	Family	235	See Brytan	nia Square (f	ka Pinnacle	-	-		
Ives Manor/DHA HOUSING	Danbury	Elderly	98	141	36	100	0	12	39	328
Jarvis Court	Fairfield	Supportive	8				-			
Jefferson Commons	New London	Supportive	12	10	6	13	1	0	1	31
John B. Sliney House	Branford	Elderly	38	12	-	2	0	0	0	15
Josephine Towers	Waterbury	Elderly	125	18		65	1	1	1	
Kensington Square I Apts.	New Haven	Family	120							
Kimberly Place	Danbury	Elderly	117	6	0	8	0	1	0	15
King George	New Haven	Family	58							10
Kingswood Apts.	Windham	Family	110	40	6	136	0	1	0	183
Laurel Commons	Winsted	Elderly	44	39	-	0	0	0	0	
Laurel Estates	Waterbury	Family	276	16		61	0	0	0	94
Laurelwood Place Apartments	Bridgeport	Elderly	102	43		168	3	0	0	
Leeway Scattered Sites (fka Leeway/CIL Properties)	New Haven & West Haven	Supportive	5		by Third-Pa		0	•	0	
Leeway Welton Apartments	New Haven	Supportive	10		by Third-Pa					
Legion Avenue Court	New Haven	Family	27	Maintaineu	by mild-i a	ity				
Liberty Commons	Middletown	Supportive	40	22	9	8	0	0	1	40
Liberty Gardens	Hartford	Supportive	10		by Third-Pa	-	0	0		40
Liberty Place	Clinton	Family	21	Maintaineu	by mild-i a	ity				
Lofts at Ponemah Mills (The)	Norwich	Family	116	14	5	5	0	1	8	33
Lofts at Ponemah Mills Phase 2 (The)	Norwich	Family	121		at Ponemah	-	0		0	
Lofts at Ponemah Mills Phase 3 (The)	Norwich	Family	77	Under Con		wills (The)				
Loom City Lofts	Vernon	Family	68	32		28	0	3	32	140
Luther Ridge	Middletown	Elderly	45	16		0	0	0	0	
M.D. Fox School	Hartford	Elderly	90	4	-	-	0	1	0	110
Maple Hill Apartments	Meriden	Family	32	8			0	0	0	26
Maple Hill Apartments	Stamford	Elderly	101	0	3	15	0	0	0	20
Maplewood Court	Bridgeport	Family	32	1	7	5	0	0	0	13
Market Square		Elderly	75	53		-	1	2	3	
	Newington		50	0		0	0	2	144	
Marshall Commons (fka Ludlow Place)	Stamford	Family	30	0	-	0	-	0	144	144
Mary Seymour Place Apts.	Hartford	Supportive		0	0	0	0	0	0	0
Meridian Tower	Bristol	Elderly	173	0	0	0	0	0	240	240
Metro Green Residences (fka Metro Green Apts. II)	Stamford	Family	50	0	-	-	0	0	319	319
Middlesex Pilots	Middletown	Supportive	21	9	8	11	0	0	0	28
Milestone Apts. (fka Milestone at Stratford Avenue)	Bridgeport	Supportive	30					-		10
Mill at Killingly (The)	Killingly	Family	32	34		5	0	0	0	40
Naubuc Green	Glastonbury	Elderly	110	55	-	1	0	1	4	66
New Algiers	Stamford	Family	12	0	-		0	0	5	7
Ninth Square Apts. (fka Residences at Ninth Square (The))	New Haven	Family	335	0	÷	0	0	0	0	0
North End Gateway	Hartford	Family	57	2		4	0	0	0	
Norwalk Elderly Apts.	Norwalk	Elderly	52	3	-	5	0	1	1	13
Oak Knoll	Norwalk	Family	42	-	ed to Report					
Oaks at Manchester Apartments	Manchester	Family	200	0	0	0	0	0	0	0

						Race/Et	hnic Type			
_			# of	Non-	African	Hispanic				Total # of
Development	Municipality	Housing Type	UNITS	Minority	American		Other	Asian	Unknown	reported units
Ojakian Commons (fka Simsbury Spclty. Hsng.)	Simsbury	Family	48	34		4	0	0	6	45
Old Farms Crossing	Avon	Family	45	7	0	3	0	0	57	67
Old Middletown High School Apts.	Middletown	Elderly	65							
Old Talcott Mill (The)	Vemon	Family	83	7		4	0	0	5	29
Orchard Ridge	Berlin	Elderly	120	80		16	0	2	3	
Palmer Square (fka Palmers Hill Apartments)	Stamford	Family	76	31	215	169	8	11	43	477
Parish Court	Fairfield	Elderly	100							
Park Ridge Towers II	New Haven	Elderly	28	10		5	5	0	0	49
Park Ridge Twrs II-ITA	New Haven	Elderly	60	0	+	0	0	0	0	0
Park West Apartments	Vernon	Family	189	48		17	0	12	6	101
Peachtree Village	Avon	Elderly	103	215		2	0	0	0	218
Pine Tree Apartments	Fairfield	Family	50	11		22	2	2	9	72
Plaza on the Green	Waterbury	Elderly	157	15		98	0	1	4	142
Poquonnock Village	Groton	Elderly	114	132	43	59	3	3	7	247
Putnam Park	Hartford	Family	18							
Quarry Knoll II	Greenwich	Elderly	40	24	1	5	1	2	0	33
Quebec Square	Brooklyn	Family	57							
Quinnipiac Terrace Phase 3 Rental (QT3)	New Haven	Family	33							
Quintard Manor	Stamford	Elderly	60	24	22	0	16	0	1	63
Redstone Gardens	Bristol	Family	132	0	0	0	0	0	0	0
Reliance House at Avery	Norwich	Supportive	4							
Renaissance Hill	New Haven	Family	43	Not Require	ed to Report					
Renaissance Plaza	Bridgeport	Family	81	1	16	6	0	0	0	23
Retreat, The	Hartford	Elderly	100							
Rippowam Manor	Stamford	Elderly	82	30	13	0	7	1	9	60
River Commons Apartments	Norwalk	Family	34							
River Hollow	East Windsor	Family	120	0	0	0	0	0	0	0
River Ridge	Hamden	Family	62	20	40	10	0	1	0	71
River Run	New Haven	Elderly	140	64	20	119	4	1	73	281
Robert Giaimo House	Branford	Elderly	44							
Robeson Elderly Housing	New Haven	Elderly	22							
Rocky Neck Village	East Lyme	Family	56	Under Con	struction					
Rolling Ridge Apartments	West Haven	Family	180							
Sage Pond	Berlin	Elderly	84	0	0	0	0	0	34	34
Samuels Court	Danbury	Supportive	28	14	-	11	0	4	0	46
Saranor Apartments	Milford	Elderly	120	0		0	0	0	132	132
Sasco Creek Village	Westport	Family	54	34	-	32	0	2	0	132
Saye Brooke Village West	Old Saybrook	Elderly	14							
School Apts.	New Britain	Elderly	226	79	41	146	0	3	8	277
Schoolhouse Apartments	Waterbury	Elderly	213	41	50	193	3	0	6	293
Shepherd Park	Hartford	Elderly	373	63		172	0	7	22	301
Sigourney Square	Hartford	Elderly	42	2		21	0	0	22	27
Silver Pond Apts.	Wallingford	Elderly	160	160	4	1	0	0	1	166
Sleeping Giant Apts.	Vernon	Family	106	45		23	0	0	4	84
Smithfield Gardens	Seymour	Elderly	56	43		1	0	0	4	19
Soromundi Commons	Hartford	Supportive	48	0		0	0	0	0	
Soundview Landing (fka Washington Vlg-Ph 2 - 4%)	Norwalk	Family	48	Under Con	-	U	0	0	0	<u> </u>
<u> </u>			42	Under Con						
Soundview Landing (fka Washington Vlg-Ph 2 - 9%)	Norwalk	Family	43 58							
Soundview Landing (fka Washington Vlg-Ph 3 - 4%)	Norwalk	Family	50	Under Con	struction					

South Green Modelsown Eiterly 12 28 7 5 0 0 1 38 Southwood Square I Starnford Famiy 149 20 134 67 8 0 <th></th> <th></th> <th></th> <th></th> <th></th> <th></th> <th>Race/Et</th> <th>hnic Type</th> <th></th> <th></th> <th></th>							Race/Et	hnic Type			
South Green Modelsown Eiterly 12 28 7 5 0 0 1 38 Southwood Square I Starnford Famiy 149 20 134 67 8 0 <th></th> <th></th> <th></th> <th># of</th> <th>Non-</th> <th>African</th> <th>Hispanic</th> <th></th> <th></th> <th></th> <th>Total # of</th>				# of	Non-	African	Hispanic				Total # of
Southend Park Weterbury Faminy 212 0 255 Southwood Square P1 3 Stamford Family 68 No 6 No 0<	Development	Municipality	Housing Type	UNITS	Minority	American	/Latino	Other	Asian	Unknown	reported units
Southwood Square I. Startford Family 140 20 134 97 8 0 255 Southwood Square Ph 2 Startford Family 150 See Southwood Square I	South Green	Middletown	Elderly	125	25	7	5	0	0	1	38
Southwood Square Ph 3 Starrford Family 100 See Southwood Square I Spencer Village I and II Manchester Elderly 80 10 4 6 1 0 1 22 St. Mary 2 Edderly East Hardrod Elderly 80 10 4 6 1 0 1 22 St. Mary 2 Edderly Starrford Elderly 51 Not Required to Report - 6 6 St. Mary 2 Edderly Starrford Elderly 61 27 7 4 0 0 0 16 Starrford Family 77 14 1 1 0 0 0 16 28 23 0 2 1 68 50	Southford Park	Waterbury	Family	212	0	0	0	0	0	0	0
Southwood Square Ph 3 Stamford Family 110 See Southwood Square I Image 3 Stamford Family 58 See Southwood Square I Image 3 Stamford Family 58 See Southwood Square I Image 3 Stamford Family 58 See Southwood Square I Image 3 See Southwood Square I See Southwood Square II See Southwood Square III <th< td=""><td>Southwood Square I</td><td>Stamford</td><td>Family</td><td>149</td><td>20</td><td>134</td><td>97</td><td>8</td><td>0</td><td>0</td><td>259</td></th<>	Southwood Square I	Stamford	Family	149	20	134	97	8	0	0	259
Spencer Vilage I and II Manchester Elderly 80 10 4 6 1 0 1 22 St. May's Besidence New Britain Family 51 Not Required to Report -	Southwood Square-Ph 2	Stamford		110	See South	wood Squar	e I				
Spencer Vilage I and II Manchester Elderly 80 10 4 6 1 0 1 22 St. May's Besidence New Britain Family 51 Not Required to Report -											
St. May's Elderhy Earl Harford Elderhy 56 0 0 0 0								1	0	1	22
St. May 28 Residence New Britain Family 51 Not Required to Report Image: Constraint of the standing of the standin						-	-	0	0	8	
Sit. Maurice Nork Required Neport Nor Required Neport Nork Required Nepo					•	•	-				ŭ
Bit Paurial Family 86 10 23 27 0 4 0 64 Stablep in Strumbuose Brandrod Family 7 1 1 0 0 0 16 Stablep for Strumbuose Brandrod Family 7 14 1 1 0 0 0 0 16 Stable for Apts. Berlin Elderly 144 6 12 2 0 0 0 0 2 3 35 0 2 1 05 0											
St. Stepher's Townhouse Branford Family 7 14 1 0 0 0 15 Steton Place North Canaan Family 37 14 1 1 0 0 0 15 Steton Place Apts, (fite Breger Building) New Haven Elderly 10 90 4 16 0 2 1 825 Stonebridge Apts. Berlin Elderly 84 80 0<								0	1	0	64
Static Piece North Canaan Family 37 14 1 0 0 0 16 Sterie Beger Abs, fike Beger Building) New Haven Elderly 144 6 12 12 0 0 2 32 Stonebridge Apts. Berlin Elderly 110 90 4 16 0 2 3 111 Stonebridge Apts. Berlin Elderly 84 See Stonebridge Apts. 100 0					10	23	21	0		0	04
Site & Berger Apis, (fia. Berger Eukling) New Haven Elderiy 144 6 12 12 0 0 2 33 String Mark Lofns Berlin Elderiy 61 28 28 0 2 3 111 Stronebridge Apts. Berlin Elderiy 84 0 </td <td></td> <td></td> <td></td> <td></td> <td>14</td> <td>1</td> <td>1</td> <td>0</td> <td>0</td> <td>0</td> <td>16</td>					14	1	1	0	0	0	16
Stering Market Lofts Bridgeport Family 61 28 28 23 0 2 1 88 Stonebridge Apts. Berlin Elderly 110 90 4 16 0 2 3 1115 Stonebridge Apts. Stonebridge Apts. 100 0				÷.				-	-		
Stonebridge Apits. Berlin Elderly 84 90 4 16 0 2 3 111 Stonebridge II Berlin Elderly 84 0											
Strongbröge II Berlin Elder/y 84 See Stonebridge Apts. U Stern Arbady Bice Apts. (fka My Sister's Place) Hartford Supportive 34 0								-			
Sine Amo Just And Stater's Place Apts. Southington Family 100 0							16	0	2	3	115
Summer Brock Apts. Southington Family 180 0 0 0 194 194 Summitwoods Nowich Family 120 0	v										
Summitwoods Norwich Family 120 0 <td></td> <td></td> <td></td> <td></td> <td>-</td> <td>-</td> <td>-</td> <td>-</td> <td>-</td> <td>•</td> <td>0</td>					-	-	-	-	-	•	0
Summitwoods II Norwich Family 22 0 11 0 11 0 11 0 11 0 11 0 11 0 11 0 11 0 11 0 11 0 11 0 11 0 11 0 11 0 11 0 11 0 11 0 11 0 11 0 0 11 0<					-				-		
Sunset Rinage Danbury Supportive 8 11 2 0 1 0 14 Sunset Ridge New Haven Family 312 0 0 0 0 23 23 Sycamore Place Brdgeport Elderly 118 23 23 Sycamore Place Brdgeport Elderly 117 23 23 Sycamore Place Hartford Family 17 24 24 20 0 </td <td></td> <td></td> <td></td> <td></td> <td>-</td> <td>-</td> <td>-</td> <td>-</td> <td>-</td> <td>-</td> <td>-</td>					-	-	-	-	-	-	-
Sunset Ridge New Haven Family 312 0 0 0 0 23 233 Sycamore Place Bridgeport Elderly 118					-	-	-	-	-		0
Sycamore Place Bridgeport Elderly 118 Tartiville Norwich Family 17 Tample Street Hartford Family 120 Theresa A. Rook Cornwell Elderly 64 0 <td< td=""><td>Sunrise Terrace</td><td>Danbury</td><td></td><td></td><td></td><td></td><td>-</td><td></td><td>1</td><td>-</td><td>14</td></td<>	Sunrise Terrace	Danbury					-		1	-	14
Taftville Norwich Family 17 Temple Street Hartford Family 120 Theresa A. Rook Cromwell Elderly 64 0 14 0 0 14 0 0 14 14 0 0 14 14 0 14 14 0 14 14 0 14 14 0 14 14 <	Sunset Ridge	New Haven	Family	312	0	0	0	0	0	23	23
Temple Street Hartford Family 120 Theresa A. Rook Cromwell Eldefry 64 0	Sycamore Place	Bridgeport	Elderly	118							
Theresa A. Rook Cromwell Elderly 64 0	Taftville	Norwich	Family	17							
Thomas Merton Homes Bridgeport Supportive 22 0	Temple Street	Hartford	Family	120							
Threadmill Apartments Stonington Family 58 Not Required to Report Torrant House Plainville Family 44 18 7 14 0 0 1 40 Torrington West Apartments Torrington Elderly 79	Theresa A. Rook	Cromwell	Elderly	64	0	0	0	0	0	0	0
Tornant House Plainville Family 44 18 7 14 0 0 1 40 Torington West Apartments Torrington Elderly 79	Thomas Merton Homes	Bridgeport	Supportive	22	0	0	0	0	0	0	0
Torningtor Elderly 79 Tornington Pilots (part of McCall Foundation, The) Tornington Supportive 4 Tower II Bridgeport Elderly 137 0 24 91 0 24 139 Treadwell Commons Hamden Supportive 10 Maintained by Third-Party 17 12 0 0 3 66 Trinity Park Apts. Stamford Family 48 0 1 2 0 0 3 66 Trinity Park Apts. Stamford Family 104 0 0 0 0 118 118 Union Street Co-op. Manchester Family 25 10 277 285 22 2 44 640 Valley Supportive Housing New Haven Supportive 17 0 0 0 0 0 0 0 0 0 0 0 0 0 0 0 0 0 0 0	Threadmill Apartments	Stonington	Family	58	Not Require	ed to Report					
Torrington Pilots (part of McCall Foundation, The) Torrington Supportive 4 Tower II Bridgeport Elderly 137 0 24 91 0 24 138 Treadwell Commons Hamden Supportive 10 Maintained by Third-Party 10 Maintained by Third-Party 10 12 0 0 3 66 Trinity Park Apts. Stamford Family 48 0 1 2 0 0 3 66 Trinity Rowe Apts. (fka Wm. T. Rowe Apts.) New Haven Family 104 0 0 0 0 118 118 Union Street Co-op. Manchester Family 25 10 277 285 22 2 44 640 Vallader Supportive Housing New Haven Supportive 17 0 0 0 0 1 1 1 1 1 1 1 1 1 1 1 1 1 1 1	Torrant House	Plainville	Family	44	18	7	14	0	0	1	40
Torrington Pilots (part of McCall Foundation, The) Torrington Supportive 4 Tower II Bridgeport Elderly 137 0 24 91 0 24 138 Treadwell Commons Hamden Supportive 10 Maintained by Third-Party 10 Maintained by Third-Party 10 12 0 0 3 66 Trinity Park Apts. Stamford Family 48 0 1 2 0 0 3 66 Trinity Rowe Apts. (fka Wm. T. Rowe Apts.) New Haven Family 104 0 0 0 0 118 118 Union Street Co-op. Manchester Family 25 10 277 285 22 2 44 640 Vallader Supportive Housing New Haven Supportive 17 0 0 0 0 1 1 1 1 1 1 1 1 1 1 1 1 1 1 1	Torringford West Apartments	Torrington	Elderly	79							
Tower II Bridgeport Elderly 137 0 24 91 0 024 139 Treadwell Commons Hamden Supportive 10 Maintained by Third-Party 7	¥		Supportive	4							
Treadwell Commons Handen Supportive 10 Maintained by Third-Party Trinity Park Apts. Stamford Family 48 0 1 2 0 0 3 66 Trinity Park Apts. New Haven Family 104 0 0 0 0 118 118 Union Street Co-op. Manchester Family 25 10 277 285 22 2 44 640 Val Macri Supportive Housing New Haven Supportive 17 0 0 0 0 32 32 Valley Park Apartments Tornington Supportive 13					0	24	91	0	0	24	139
Trinity Park Apts. Stamford Family 48 0 1 2 0 3 66 Trinity Rowe Apts. (fka Wm. T. Rowe Apts.) New Haven Family 104 0 0 0 0 118 118 Union Street Co-op. Manchester Family 25 10 277 285 22 2 44 640 Val Macri Supportive Housing New Haven Supportive 17 0 0 0 0 0 32 32 Valley Park Apartments Torrington Supportive 17 0 0 0 0 0 0 0 3 66 Valley Supportive Housing Ansonia & Derby Supportive 17 0<					-						
Trinity Rowe Apts. (fka Wm. T. Rowe Apts.) New Haven Family 104 0 0 0 0 118 118 Union Street Co-op. Manchester Family 25 10 277 285 22 2 44 640 Val Macri Supportive Housing New Haven Supportive 17 0 0 0 0 32 32 Valley Park Apartments Torrington Supportive 13 104 0<								0	0	3	6
Union Street Co-op. Manchester Family 25 10 277 285 22 2 44 640 Val Macri Supportive Housing New Haven Supportive 17 0 0 0 0 32 32 Valley Park Apartments Tornington Supportive 13									-	-	
Val Macri Supportive Housing New Haven Supportive 17 0 0 0 0 32 32 Valley Park Apartments Torrington Supportive 13 32 32 32 32 32 32 32 32 32 <					-	-	-	-	-		
Valley Park ApartmentsTorringtonSupportive13Valley Supportive HousingAnsonia & DerbySupportive2000000111Valley Supportive HousingManchesterFamily210001100000110111411 <t< td=""><td></td><td></td><td></td><td></td><td></td><td></td><td></td><td></td><td></td><td></td><td></td></t<>											
Valley Supportive Housing Ansonia & Derby Supportive 20 0 0 0 0 1 1 Velvet Mill Manchester Family 210 0					0	0	•	0	0	52	52
Velvet Mil Manchester Family 210 0 </td <td></td> <td></td> <td></td> <td></td> <td>0</td> <td>0</td> <td>0</td> <td>0</td> <td>0</td> <td>1</td> <td>1</td>					0	0	0	0	0	1	1
Victoria Gardens Waterford Elderly 90 45 14 12 0 1 0 72 Village Apts. Meriden Family 22 10 11 14 1 0 4 400 Village at Hales Court (The) Westport Family 78 21 46 23 1 4 30 125 Village at Killingly, The (fka Robinwood) Dayville Family 116 14 2 1 0 0 0 17 Village at Killingly, The (fka Robinwood) Dayville Family 116 14 2 1 0 0 0 17 Village at Yorkshire Farmington Elderly 91 290 1 4 0 0 0 295 Village Court Norwich Elderly 75 89 15 12 2 4 4 126 Watertown Crossing Village Waterbury Family 108 0 1 0 0 0 1 122 Watson Farm South Wi						-	-	-	-		
Village Apts. Meriden Family 22 10 11 14 1 0 4 40 Village at Hales Court (The) Westport Family 78 21 46 23 1 4 30 125 Village at Hales Court (The) Dayville Family 116 14 2 1 0 0 0 17 Village at Killingly, The (fka Robinwood) Dayville Family 116 14 2 1 0 0 0 17 Village at Yorkshire Farmington Elderly 91 290 1 4 0 0 0 295 Village Court Norwich Elderly 75 89 15 12 2 4 4 126 Waterbury Family 108 0 1 0 0 0 1 12 Waterbury Family 108 0 1 0 0 0 1 12 Waterbury Family 108 0 1 0 0					-	-	-	-	-	-	
Village at Hales Court (The) Westport Family 78 21 46 23 1 4 30 125 Village at Hales Court (The) Dayville Family 116 14 2 1 0 0 0 17 Village at Killingly, The (fka Robinwood) Dayville Family 116 14 2 1 0 0 0 17 Village at Yorkshire Farmington Elderly 91 290 1 4 0 0 0 295 Village Court Norwich Elderly 75 89 15 12 2 4 4 126 Watertown Crossing Village Waterbury Family 108 0 1 0 0 0 1 12 Watson Farm South Windsor Elderly 72 85 25 20 3 2 17 152								-		-	
Village at Killingly, The (fka Robinwood) Dayville Family 116 14 2 1 0 0 0 17 Village at Yorkshire Farmington Elderly 91 290 1 4 0 0 0 295 Village Court Norwich Elderly 75 89 15 12 2 4 4 126 Watertown Crossing Village Waterbury Family 108 0 1 0 0 0 1 Watson Farm South Windsor Elderly 72 85 25 20 3 2 17 152								-	-		
Village at Yorkshire Famington Elderly 91 290 1 4 0 0 295 Village Court Norwich Elderly 75 89 15 12 2 4 4 126 Watertown Crossing Village Waterbury Family 108 0 1 0 0 0 1 Waterson Farm South Windsor Elderly 72 85 25 20 3 2 17 152								-			
Village Court Norwich Elderly 75 89 15 12 2 4 4 126 Waterbury Family 108 0 1 0 0 0 0 1 10 0 0 0 1 12 2 4 4 126 12 12 2 4 4 126 12						_		-	~	-	
Waterbury Family 108 0 1 0 0 0 1 Waterbury Family 108 0 1 0 0 0 0 1 1 0 0 0 0 1 1 1 0 0 0 0 1 1 1 1 0 0 0 0 1 <t< td=""><td></td><td>ç</td><td></td><td></td><td></td><td></td><td>-</td><td>-</td><td>-</td><td>-</td><td></td></t<>		ç					-	-	-	-	
Watson Farm South Windsor Elderly 72 85 25 20 3 2 17 152											126
		1					+		•	•	1
Wauregan Hotel (The) Norwich Family 70 3 2 1 0 1 7								-	_		152
	Wauregan Hotel (The)	Norwich	Family	70	3	2	1	0	0	1	7

							hnic Type			
Development	Municipality	Housing Type	# of UNITS	Non- Minority	African American	Hispanic /Latino	Other	Asian	Unknown	Total # of reported units
Webster St. Mutual Housing	Hartford	Family	30	0	28	12	1	0	44	85
Wequonnoc Village	Norwich	Elderly	98	65	10	18	6	0	0	99
Wescott, The (fka Newbury Commons)	Stamford	Family	261	Not Requir	ed to Report					
West Village Apartments	New Haven	Family	127	Not Requir	ed to Report					
Westport Rotary Centennial House	Westport	Supportive	6	Maintained	by Third-Pa	rty				
Westwood (fka 58 Progress Dr. or Vidal Court)	Stamford	Family	95	68	413	199	136	22	15	853
Westwoods Apartments	Farmington	Family	34	0	0	5	0	0	20	25
Whalley Terrace Supportive Housing	New Haven	Supportive	22	0	0	0	0	0	1	1
Whispering Pines Phase II	Avon	Elderly	53	166	2	0	0	0	1	169
William H. Wamer	Woodbridge	Elderly	30							
Willow Arms	East Hartford	Elderly	96	20	29	46	2	3	2	102
Willow Creek Apartments Phase I	Hartford	Family	62	Under Con	struction					
Willow Creek Apartments Phase II	Hartford	Family	43	Under Con	struction					
Willowcrest Apts	Middletown	Family	151	0	0	0	0	0	0	0
Wilton Commons	Wilton	Elderly	51	34	5	6	0	6	2	53
Womens Center / CIL Properties	New London & Norwich	Supportive	4							
Woodland Hills Apts.	Torrington	Family	176	0	0	0	0	0	233	233
Woodside Village	Bloomfield	Elderly	177	15	41	3	0	0	0	59
Woodview Apartments	Watertown	Elderly	80	110	4	10	0	0	2	126
Woodward Cliffs	Norwalk	Family	6	0	0	0	0	0	0	0
Yale Street Commons	Bridgeport	Family	44	1	7	8	0	0	1	17
Zbikowski Park	Bristol	Family	90	52	13	31	0	0	378	474

Multifamily: State-Sponsored Housing Portfolio of Persons Entering Residence

					Income	e as a Perce	nt of AMI			De	ace/Ethnic T	Type			
			#		mcome	asarence						ype			T-4-1 # -5
Development	Municipality	Housing Type	# of UNITS	-25%	25%-50%	51% 90%	81%_100%	>100%	Non- Minority	African American	Hispanic/ Latino	Other	Acian	Unknown	Total # of reported units
J.J. O'Donnell Apts.	Ansonia	Elderly	40	-23%		1	01%-100%		3	American					6
Pompey Hollow	Ansonia	Elderly	32	0	-	1	0	-		0	-		-	-	
Percival Heights	Berlin	Elderly	30		-	0	-	-	1	0	-	-		-	2
Marjorie Moore Village	Berlin	Elderly	40	0	-	0	-	-		0	-	-	-	-	0
Reynold's Ridge	Bethel	Elderly	40	-	0	0		0	0	0	0	0	0	0	0
Reynold's Ridge	Bethel	Elderly	40												
Augustana/Bishop Curtis Homes	Bethel	Elderly	40		equired to Re	nort									
Parkside Village I	Branford	Elderly	50	0		0	0	0	1	0	0	0	0	0	1
Parkside Village II	Branford	Elderly	40	2		0				0					7
Ivy Street Apts.	Branford	Family	29		. 5	0	0	0	1	0	0	0	0	0	,
Read Street		Family			quirad to Bo	nort									
Helms Housing	Bridgeport Bridgeport	Family	12	NOT RE	equired to Re	ροπ									
D.J. Komanetsky	v 1			Net De	and to De										
Mountain Laurel Manor	Bristol	Elderly	44		equired to Re			~	•	-	•		~	1	^
Zbikowski Park Section 8	Bristol	Elderly	40			0			2	0	-	-	-	-	3
Brooks Quarry	Bristol	Family	32	0	-	0	-	-	0	0	-			-	0
	Brookfield	Elderly	35	1	-	0			-	0	-			-	
Twenty One	Canton	Elderly	40		-	0	-	-	-	0	-			-	3
Beachport	Cheshire	Elderly	48	1	0	0	0	0	0	0	1	0	0	0	1
Glenhaven	Clinton	Elderly	30												
Dublin Village	Colchester	Elderly	24	1	-	0	-	-	1	0	-	-		-	
Dublin Village Annex	Colchester	Elderly	16		-	0	-	-	-	0	-	-	-	-	
Ponemah Village	Colchester	Elderly	30	1	•	0	-	-	1	0	-			-	1
Kugeman Village	Comwall	Family	18	0		0	-	-		0	-	-	-	-	1
Orchard Hill Estates II - 157	Coventry	Elderly	40	1	-	0	-	-		0	-	-	-	-	1
Orchard Hill Estates I - 123L	Coventry	Elderly	40			0			0	1		0			2
Fairfield Ridge / Mill Ridge	Danbury	Family	30	5	-	0	-	-	0	1	•	+		1	6
Godfrey, The	Danbury	Family	9	-	-	0		-	-	0	-		-	-	
Glen Apartments	Danbury	Elderly	50		1	0	0	0	5	1	0	0	0	0	6
Glen Apartments	Danbury	Elderly	50												
Fairfield Ridge Rehab	Danbury	Family	25	2		0	-	-	2	0		0		_	3
Coal Pit Hill	Danbury	Family	114	2		0			2	1	-	-			3
Mill Ridge	Danbury	Family	106	3	-	0	-	-		1	-		-	-	8
Mill Ridge Ext.	Danbury	Family	12	0	0	0	0	0	0	0	0	0	0	0	0
Old Town Hall Homes	Darien	Elderly	30												
Kirtland Commons	Deep River	Elderly	44	5		0			6	0					-
Cicia Manor	Derby	Elderly	40			0	-			0	-	-		0	2
Lakeview Apts.	Derby	Elderly	30	5		0	-	-	5	0		0	-	-	6
Stygar Terrace	Derby	Elderly	36	5	-	0	-	-	-	1	-	-	-	-	•
Bellwood Court	East Hampton	Elderly	30	3	-	0	-	-	-	0	-		-	-	
Chatham Acres	East Hampton	Elderly	40	3		0			3	0		0			
King Court	East Hartford	Family	80	2	3	0	0	0	1	2	2	0	0	0	5
Veteran Terrace	East Hartford	Family	102	7	5	1	0	0	1	7	5	0	0	0	
Veteran Terrace Ext.	East Hartford	Family	48		-	0	0		-	2	7	0	-	-	-
Faylor Apts.	East Lyme	Family	36		-	1	0	-	3	0	-	0		-	4
Park Hill	East Windsor	Elderly	30	2		0	-	-	2	0		-	-	-	4
Park Hill Ext.	East Windsor	Elderly	24	5	0	0	0	0	5	0	0	0	0	0	5
Park Hill Ext.	East Windsor	Elderly	30	4	1	0	0		4	0	1	0	0	0	5
Snipsic Village I	Ellington	Elderly	30	8	2	0	0	0	0	0	0	0	0	10	10
Snipsic Village II	Ellington	Elderly	12	0	1	0	0	0	1	0	0	0	0	0	1
Ella Grasso Manor	Enfield	Elderly	40	5	0	0	0	0	2	1	2	0	0	0	5

					Income	e as a Perce	nt of AMI			Ra	ice/Ethnic T	ype			
			# of						Non-	African	Hispanic/				Total # of
Development	Municipality	Housing Type	UNITS	<25%	25%-50%	51%-80%	81%-100%	>100%	Minority	American	Latino	Other	Asian	Unknown	reported units
Enfield Manor	Enfield	Elderly	50	8	0	0	0	0	8	0	0	0	0	0	8
Enfield Manor Ext	Enfield	Elderly	30	5	0	0	0	0	4	1	0	0	0	0	5
Windsor Court	Enfield	Elderly	20	1		0	0	0	0	1	0	0	0	0	1
Windsor Court Ext.	Enfield	Elderly	20	0		0		0	0	0	0	0	-	0	0
Woodside Park	Enfield	Elderly	40	6		0			6	1	1	0		-	8
Green Valley Village	Enfield	Family	84	4		0	-		4	0	_	0		-	6
Laurel Park	Enfield	Family	90	3	_	0	-	-	3	1	2	1	1	0	8
Pine Grove Manor, Inc.	Enfield	Family		-	equired to Re	-	0	v	5		2			•	0
Pleasant St Co-op	Enfield	Family			quired to Re										
Essex Court	Essex	Elderly	36			0	0	0	7	0	0	0	0	0	7
Trefoil Court				6		-	-	-	2	0	-	-		_	
	Fairfield	Elderly	30	2		0	-	-	-	-	-	0	-	-	2
Forest Court	Farmington	Family	36	2	0	0	0	0	1	0	1	0	0	0	2
Maple Village	Farmington	Elderly	40												
Hale Fam	Glastonbury	Family	3	0	-	0			0	0		0			0
Knox Lane Annex	Glastonbury	Elderly	40	4	_	0	-		5	1	0	0		-	6
Village Green	Glastonbury	Elderly	50	4		0	0	0	4	0	1	0	0	0	5
Cobbs Mill Crossing Cooperative	Glastonbury	Family		Not Re	equired to Re										
McKinney Terrace II	Greenwich	Elderly	51	1	3	0	0	-	3	0	1	0	0	-	4
Town Hall Annex	Greenwich	Family	28	0	0	0	0	0	0	0	0	0	0	0	0
Adams Garden Apts.	Greenwich	Family	80	1	0	0	0	0	0	0	1	0	0	0	1
Armstrong Court	Greenwich	Family	144	1	0	0	0	0	0	1	0	0	0	0	1
McKinney Terrace I (fka Manor at Byram)	Greenwich	Family	21	0	0	0	0	0	0	0	0	0	0	0	0
Hill House	Greenwich	Elderly	38	Not Re	quired to Re	port									
Ashland Manor	Griswold	Elderly	30												
McCluggage Manor	Griswold	Elderly	30												
Grasso Gardens I	Groton	Elderly	40												
Grasso Gardens II	Groton	Elderly	30												
Pequot Village I	Groton	Elderly	65												
Pequot Village II	Groton	Elderly	40												
Mystic River Homes	Groton	Elderly		Not Re	quired to Re	nort									
Good Cents 1 & 2	Hamden	Family	4	THOL THE	quired to rec	pon									
Mount Carmel Congregate Housing	Hamden	Elderly	20	Not Do	quired to Re	nort									
Centerville Village	Hamden	Elderly	40	NOT RE	quired to Re	pon									
Hamden Village		,	40 60												
	Hamden	Elderly													
Hamden Village Ext.	Hamden	Elderly	50												
Mount Carmel Elderly Housing	Hamden	Elderly	40												
1721 Main Street LLC (fka Esquina Brillante)	Hartford	Family	8	0		0		-	-	1	-	-		-	1
Enfield-Magnolia	Hartford	Family	20	4	-	0				2				-	4
Sheldon Commons (fka Sheldon Coop I)	Hartford	Family	7	0		0		-	0	1	-	0	-	-	1
Sheldon Commons (fka Sheldon Oak Coop II)	Hartford	Family	2	0	0	0	0	0	0	0	0	0	0	0	0
Townley Street (aka Historic Townley Street)	Hartford	Family	28	1	÷	1		-	0	6	-	0	-	÷	11
Villa Coqui Apts.	Hartford	Family	13	0	0	0	0	0	0	0	0	0	0	0	0
Wooster Street (fka Summers Square)	Hartford	Family	9	0	0	0	0	0	0	0	0	0	0	0	0
95 Vine Street	Hartford	Family	31	1	0	0	0	0	0	1	0	0	0	0	1
Casa Verde Sur	Hartford	Family	39	4	2	0	0	0	0	0	6	0	0	0	6
Wolcott Place	Hartford	Family	18	2	1	0	0	0	0	2	1	0	0	0	3
Bowles Park (see Willow Creek)	Hartford	Family	410	Under	Redevelopm	ent		-						-	-
Westbrook Village (see Village at Park River)	Hartford	Family			Redevelopm										
42 Vemon Street	Hartford	Family	9			0	0	0	0	0	0	0	0	0	0
655 Garden St.	Hartford	Family	4			0	-	-		0	-		0	-	1
	- and or a	i anny	-	v		0	0	0	0	0	0		0	0	!

personantHencica Pipe UTS25. 23.% 23.% 51.% e1%. e1%. e1%. e1%. e1%. e1%. e1%. e						Income a	is a Perce	nt of AMI			Ra	ace/Ethnic 1	ype			
Bitol Apita Hurticol Family 10 Jorder Schuller Apita Jorder Schuler Apita <thjorder apita<="" schuler="" th=""> Jorder Schuler A</thjorder>				# of						Non-	African	Hispanic/				Total # of
Ed O Neil House Harford Fanny 10 0	Development	Municipality	Housing Type	UNITS	<25%	25%-50% 5 [.]	1%-80%	81%-100%	>100%			•	Other	Asian	Unknown	reported units
Jacks Schaffer Apis. Harford Family 10 <	Bristol Apts.	Hartford	Family	15												-
Jacke Schaffer Aple. Harford Fainly 10 <	Ed O'Neill House	Hartford	Family	27	0	2	0	0	0	0	0	2	0	0	0	2
Wate / Hartford Farminy 14 Bacon Congragite Hartford Etkeny 23 No. Required to Report <	Jackie Schaffer Apts.				0									0	0	0
Bacon Congregate Hautford Etken/y 42 Net Required to Report Vector	Ward / Affleck				-	-	-	-	-		-		-	-	-	-
Failh Monri Hattroid Etkeny 40 5 1 0 0 0 3 3 0 0 0 Harrington Piace Cooperative Hattroid Family 18 Not Required to Report Image Cooperative Image Cooperative </td <td>Bacon Congregate</td> <td></td> <td></td> <td></td> <td>Not Rea</td> <td>uired to Repo</td> <td>ort</td> <td></td> <td></td> <td></td> <td></td> <td></td> <td></td> <td></td> <td></td> <td></td>	Bacon Congregate				Not Rea	uired to Repo	ort									
M.J. Gause Gables Harford Flaming 136 0 0 0 1 3 2 0 0 0 Ranse Gables Harford Famiy 16 Ner Required to Report Image Cooperative Harford Famiy 6 No 0	Faith Manor							0	0	0	3	3	0	0	0	6
Hamington Piace Cooperative Harford Family Bitwit Required to Report 96-96 Matrin Street Harford Family 6) Not Required to Report -	M.J. Caruso Gables		· ·			0					-	-		-	-	6
Base Garden Cooperative Hardford Family B (MR equired to Report Image: Cooperative Image: Cooperative<						-	-					-				
96-68 Marin Struet Hanfford Fanity 6 1 0 <																
Amitad Court (fite Amitad Court Co-op) Hartford Family 14 0 <			· ·					0	0	0	0	0	0	0	1	1
Rehoboth Pilose Harfford Family 15 0 1 0 0 0 1 0 0 0 Stonecord Vilage Hebron Etkerly 25 0				-		-		-	_		_	-		-		0
Park Toraco I Hardrod Fam'p 41 2 5 0 0 0 3 2 0 0 2 Bitchwood Torace Kilingly Elderly 40 2 3 0					-	-	-	-	-	-	-	-	-	-	-	1
Stone ort Village Heison Elderly 26 0						-	-			-	-	-			-	
Bitchwood Termace Killingly Elderly 40 2 3 0 0 5 0 <							-	-	-	-				-		7
Haple Courts Killingly Etkerly 40 0<	•				-	-			-	-	-	-		-	-	0
Naple Courts Killingly Eldenly 40 2 0 0 1 1 0 0 0 0 Ging's Comer Manor Ledyard Eldenly 36 0						-	-	-	-	-	-	-			-	
Thing Scomer Menor Ledyard Elderly 30 6 0 0 0 0 0 0 Bantam Fals Litchfield Elderly 36 0 2 0										-			-			0
Bartam Fails Liddhfeid Elderly 36 0 2 0<						-					-	-			-	2
Weiß Run Litchfield Elderfy 30 Wright's Village<					-	-	-	-	-	-	-	-		-	-	6
Tanney Brock Cooperative Litchtfield Family 16 Not Required to Report Image: Control of Contere of Contere Control of Control of Control of Contere Control					•		· ·	-	-		-	÷	-		-	2
March Community Residence Manchester Family 4 Increase of the result of the res		Litchfield	Elderly	30	3	0	0	0	0	3	0	0	0	0	0	3
Weshing Gardiens Manchester Elderly 37 Not Required to Report Common Thread Cooperative Mansfield Elderly 16 Not Required to Report Wright's Village Mansfield Elderly 10 0	Tannery Brook Cooperative	Litchfield	Family	16	Not Req	uired to Repo	ort									
Common Thread Cooperative Manchester Family O Not Required to Report Wright's Village Mansfield Elderly 30 0 1 0 0 0 1 0	March Community Residence	Manchester	Family	4												
Common Thread Cooperative Manchester Family 16 Not Required to Report Vertice Vertice <td>Westhill Gardens</td> <td>Manchester</td> <td>Elderly</td> <td>37</td> <td>Not Req</td> <td>uired to Repo</td> <td>ort</td> <td></td> <td></td> <td></td> <td></td> <td></td> <td></td> <td></td> <td></td> <td></td>	Westhill Gardens	Manchester	Elderly	37	Not Req	uired to Repo	ort									
Wright's Village Mansfield Elderly 10 1 1 0 0 2 0 <t< td=""><td>Common Thread Cooperative</td><td>Manchester</td><td>Family</td><td></td><td></td><td></td><td></td><td></td><td></td><td></td><td></td><td></td><td></td><td></td><td></td><td></td></t<>	Common Thread Cooperative	Manchester	Family													
Holinko Estates Mansfield Family 35 0 5 1 0 0 3 0 <t< td=""><td>Wright's Village</td><td>Mansfield</td><td>Elderly</td><td>30</td><td>0</td><td>1</td><td>0</td><td>0</td><td>0</td><td>0</td><td>0</td><td>1</td><td>0</td><td>0</td><td>0</td><td>1</td></t<>	Wright's Village	Mansfield	Elderly	30	0	1	0	0	0	0	0	1	0	0	0	1
Florence S. Lord Marborough Elderly 24 0 <	Wright's Village	Mansfield	Elderly	10	1	1	0	0	0	2	0	0	0	0	0	2
Johnson Fams Meriden Family 52 Image: Control of the second secon	Holinko Estates	Mansfield	Family	35	0	5	1	0	0	3	0	0	0	3	0	6
New Horizons Middlebury Family 5 0 </td <td>Florence S. Lord</td> <td>Marlborough</td> <td>Elderly</td> <td>24</td> <td>0</td>	Florence S. Lord	Marlborough	Elderly	24	0	0	0	0	0	0	0	0	0	0	0	0
New Horizons Middlebury Family 5 0 </td <td>Johnson Farms</td> <td>~</td> <td>Family</td> <td>52</td> <td></td> <td>-</td> <td></td>	Johnson Farms	~	Family	52											-	
SugarLoaf Terrace Middlefield Elderly 30 1 0	New Horizons				0	0	0	0	0	0	0	0	0	0	0	0
Marino Manor Middletown Elderly 40 C Middletown Family 76 C C C Middletown Family 76 C C C Middletown Family 72 Z 1 0	SugarLoaf Terrace					-	-	-	-	-	-	-		-	-	1
Rockwood Acres Middletown Family 72 Image: Control of Control o	5		· ·		-											
Santangelo Circle Middletown Family 50 Sunset Ridge Middletown Family 76 Alberta Jagoe Commons Milford Elderly 40 4 1 0																
Sunset Ridge Middletown Family 76 Image: Commons Milford Elderly 40 4 1 0 0 0 5 0																
Alberta Jagoe Commons Milford Elderly 40 4 1 0 0 5 0 0 0 0 0 C. McKeen Village Milford Elderly 25 2 1 0 0 0 3 0																
C. McKeen Village Milford Elderly 25 2 1 0 <th< td=""><td>v</td><td></td><td></td><td></td><td>4</td><td></td><td></td><td></td><td></td><td>6</td><td></td><td>0</td><td></td><td></td><td>0</td><td>5</td></th<>	v				4					6		0			0	5
C. McKeen Village Milford Elderly 40 8 3 0 0 9 0 1 0 0 1 DeMaio Gardens Milford Elderly 30 1 3 0 0 0 3 0 0 0 0 1 0 0 1 Fairway Acres Monroe Elderly 30 1 3 0 0 0 0 0 0 0 1 Freedom Village Montville Elderly 40	v						-	-	-	-	-	-		-	-	3
DeMaio Gardens Milford Elderly 30 1 3 0<															-	
Fairway Acres Monroe Elderly 30 Image Monroe Elderly 40 Image Monroe Elderly 40 Image Monroe Elderly 40 Image Image Monroe Elderly 40 Image Image Monroe Elderly 40 Image	v												-			11
Freedom Village Montville Elderly 40					-	3	0	0	0	3	0	0	0	0	1	4
Independence Village Montville Elderly 40																
Elderly Housing Morris Elderly 20 3 1 0 0 4 0<																
Robert E. Hutt Cong Naugatuck Elderly 36 Not Required to Report Image: Constraint of the constraint of			,													
Oak Terrace Naugatuck Elderly 50					-		-	0	0	4	0	0	0	0	0	4
Oak Terrace Ext. Naugatuck Elderly 40 2 4 0 0 4 1 1 0 0 0 Oak Terrace Ext. Naugatuck Elderly 24 5 4 0 0 0 9 0 0 0 0					Not Req	uired to Repo	ort									
Oak Terrace Ext. Naugatuck Elderly 24 5 4 0 0 9 0 0 0 0		Naugatuck	Elderly													
	Oak Terrace Ext.	Naugatuck	Elderly	40	2	4	0	0	0	4	1	1	0	0	0	6
Oak Terrace Ext. Naugatuck Elderly 40 4 2 0 0 0 5 0 1 0 0 0	Oak Terrace Ext.	Naugatuck	Elderly	24	5	4	0	0	0	9	0	0	0	0	0	9
	Oak Terrace Ext.	Naugatuck	Elderly	40	4	2	0	0	0	5	0	1	0	0	0	6
Oak Terrace Ext. Naugatuck Elderly 40 4 1 0 0 4 1 0 <t< td=""><td>Oak Terrace Ext.</td><td>Naugatuck</td><td>Elderly</td><td>40</td><td>4</td><td>1</td><td>0</td><td>0</td><td>0</td><td>4</td><td>1</td><td>0</td><td>0</td><td>0</td><td>0</td><td>5</td></t<>	Oak Terrace Ext.	Naugatuck	Elderly	40	4	1	0	0	0	4	1	0	0	0	0	5
Beaver St. Apts. (aka St. Mary's Residence II) New Britain Family 20 Not Required to Report	Beaver St. Apts. (aka St. Mary's Residence II)	New Britain	Family	20	Not Reg	uired to Repo	ort									

					Income	e as a Perce	nt of AMI			Ra	ice/Ethnic T	vpe			
			# of						Non-	African	Hispanic/	"			Total # of
Development	Municipality	Housing Type		<25%	25%-50%	51%-80%	81%-100%	>100%	Minority	American	Latino	Other	Asian	Unknown	reported units
Washington School	New Britain	Family	50	1		0			2	2	8	0	0	0	12
Security Manor	New Britain	Elderly	50	-			-				-	-		-	
Londonberry Gardens	New London	Family	86	2	7	4	0	0	1	6	6	0	0	0	13
George Washington Carver Housing	New London	Elderly	130												
Gordon/Riozzi Courts	New London	Elderly	80												
Cedar Village	Newington	Elderly	40	1	0	0	0	0	1	0	0	0	0	0	1
Keleher Park	Newington	Elderly	40	3	-	0	0	-		0	-	0	-	-	4
New Meadow Village	Newington	Elderly	26	1		0	-	-	-	1				-	1
Hillside Terrace	North Branford	Elderly	30	3	-	0	-		-	0	-	-	-	-	5
Hillside Terrace Ext.	North Branford	Elderly	30	4		0	-	-		0	-			-	8
Wangum Village	North Canaan	Elderly	40	2		0	0		-	0				-	2
Parkside Manor	North Haven	Elderly	40	0		0	-	-		0	-	-	-	-	0
Temple Pines	North Haven	Elderly	30	0	-	0			-	0					0
Marvin (The)	Norwalk	Elderly		-	equired to Re	-	0	0	0	0	0	0	0	U	0
16 School St.	Norwalk	Family	34			0	0	0	1	0	1	0	0	0	2
Ludlow (Commons) Square Congregate				•	-	-	0	0	· · ·	0	1	0	0	0	2
4-6 Arch St.	Norwalk	Elderly			equired to Re										
Parkview South	Norwalk	Family			equired to Re										
	Norwalk	Family			equired to Re			-	-					0	
J.F. Kennedy Apts.	Norwich	Family	40	2	_	0	-	-		2		-	-	-	4
Eastwood Court	Norwich	Elderly	25	6	-	0	-	-		1	-	-	-	-	6
Harry Schwartz Manor	Norwich	Elderly	48	-	_	0	-	-	-	0		-		-	6
Rosewood Manor	Norwich	Elderly	80	6		0				3			-		8
Rosewood Manor Ext.	Norwich	Elderly	30	2	-	0	0	-	-	1	0			-	2
Hillside Terrace	Norwich	Family	118	10	-	0	-	-		3	-	-		-	18
J.F. Kennedy Heights	Norwich	Family	64	3		0		-		0				-	4
Melrose Park	Norwich	Family	51	3		2		-		3		0	-	-	9
Sunset Park	Norwich	Family	53	1	2	0	0	0	2	0	0	1	0	0	3
Hillside Apartments	Norwich	Family	26												
Rye Field Manor	Old Lyme	Elderly	39	0	3	0	0	0	3	0	0	0	0	0	3
Crestview Ridge	Oxford	Elderly	34	0	1	0	0	0	1	0	0	0	0	0	1
Sunny Acres	Plainfield	Elderly	40	6	3	0	0	0	9	0	0	0	0	0	9
Center View Manor	Plainville	Elderly	30												
Sunset Village	Plainville	Elderly	40	5	1	0	0	0	6	0	0	0	0	0	6
Woodmoor Village	Plainville	Elderly	50	5	1	0	0	0	5	0	1	0	0	0	6
Gosinski Park	Plymouth	Elderly	30	0	0	0	0	0	0	0	0	0	0	0	0
Gosinski Park Ext.	Plymouth	Elderly	30	0	0	0	0	0	0	0	0	0	0	0	0
Quarry Heights	Portland	Elderly	50	0	0	0	0	0	0	0	0	0	0	0	0
Quarry Heights Ext.	Portland	Elderly	20	0	0	0	0	0	0	0	0	0	0	0	0
Lincoln Park	Preston	Elderly	40	1	1	0	0	0	2	0	0	0	0	0	2
Walter Crabtree Apts.	Putnam	Elderly	20	3	1	0	-	-		0	-	-	-	-	4
Wm. St. Onge Apts.	Putnam	Elderly	20	0		0	-			0	-	-	-	-	0
Robert Bulger Apts	Putnam	Elderly	27	3	-	0	-	-		0	-			-	3
Harold J. Murphy Apts.	Rocky Hill	Elderly	30	8	-	0	0	-		1	0	-	-	-	8
Rocky Hill Seniors	Rocky Hill	Elderly	40	2	-	0	0	-		0	-		-	-	2
Greenfield Village	Rocky Hill	Family		-	equired to Re		0		2	0		0		v	2
Castle Heights	Seymour	Family	31	Not He	quired to Ne										
Hoffman Heights	Seymour	Family	5					_							
Smith Acres	Seymour	Family	19												
Smith Acres Ext															
Sharon Ridge	Seymour	Family	26 20	0	0	0	-	0		0	0	-	0	-	^
Sharon Ruge	Sharon	Family	20	0	0	0	0	0	0	0	0	0	0	0	0

					Incom	e as a Perce	nt of AMI			Ra	ace/Ethnic T	уре			
			# of						Non-	African	Hispanic/				Total # of
Development	Municipality	Housing Type	UNITS	<25%	25%-50%	51%-80%	81%-100%	>100%	Minority	American	Latino	Other	Asian	Unknown	reported units
Helen Devaux Apartments	Shelton	Elderly	40	5	1	0	0	0	5	1	0	0	0	0	6
Sinsabaugh Heights	Shelton	Elderly	40	2		0	0	0		0	0	0	0	0	3
Sinsabaugh Heights II	Shelton	Elderly	40	1	1	1	0	0	2	1	0	0	0	0	3
Murphy Apts.	Simsbury	Elderly	40					-						-	
Murphy Apts. Ext.	Simsbury	Elderly	30												
Flax Hill	South Windsor	Elderly	40	4	1	0	0	0	4	1	0	0	0	0	5
Wapping Mews	South Windsor	Elderly	30	0	-	-	-	-	-	0	-	0	0	-	0
Dicaprio Forgione Terrace	Southington	Elderly	40	-				-			-			-	
Gen. Pulaski Terrace	Southington	Elderly	40												
Lincoln Lewis Terrace	Southington	Elderly	40												
Zdunczyk Terrace	Southington	Elderly	40												
Zdunczyk Terrace Ext.	Southington	Elderly	20												
Shetucket Village	Sprague	Elderly	20												
Avery Park	Stafford	Elderly	40	0	0	0	0	0	0	0	0	0	0	0	0
Avery Park Ext.	Stafford	Elderly	40	4	-	-	-	-	-	0	-	0	0	-	6
Avery Park Ext.	Stafford	Elderly	30	4			-	-	-	0	-	0	0	-	1
Lawnhill Terrace	Stamford	Family	86	0		-	-	-		0	-	0	0	-	0
Oak Park				4	-	-	-	-	0	-	-	0	1		
Atlantic, The	Stamford	Family	168 28	4	6	0	0	0	0	4	4	0	1	1	10
Parkside Gables	Stamford	Elderly													
E. K. Richmond Homes	Stamford	Family	69	-											
	Stonington	Elderly	50	7		-	-	-		0	-	0	0	-	11
E. K. Richmond Homes Ext.	Stonington	Elderly	10	0	-	-	-	-	-	0	÷	0	0	+	0
Lucas Gardens	Stratford	Elderly	30	1	_		-			2		0	0		3
Lucas Gardens II	Stratford	Elderly	23	1	-	-	-	-	-	1	+	0	0	-	2
Shiloh Gardens	Stratford	Elderly	60	4	-				-	1	•	0	0		4
Meadowview Manor	Stratford	Family	100	3		2				1	*	0	0	-	12
Broder Place	Suffield	Elderly	20	1	2	-			+	0		0	0		3
Laurel Court	Suffield	Elderly	30	1	-	1	-		-	0	-	0	0	-	3
Maple Court	Suffield	Elderly	20	2	-	-	-	-	_	0	-	0	0	-	2
Green Manor	Thomaston	Elderly	30	3	-	-	-	-	-	0	-	0	0	-	3
Green Manor	Thomaston	Elderly	32	3	-	-	-	-	3	0	+	0	0	+	3
River Mill Village (fka Three Rows)	Thompson	Family	53	2	7	1	0	0	9	0	1	0	0	0	10
Gladys Green Apts.	Thompson	Elderly	30												
Pineview Court	Thompson	Elderly	40												
Old Post Village	Tolland	Elderly	30												
Sojourner House	Torrington	Family	14	Not Re	quired to Re	eport									
Riverside School Cooperative	Torrington	Family	12	Not Re	quired to Re	eport									
Henry S. Stern Village	Trumbull	Elderly	36	Not Re	quired to Re	eport									
Stem Village	Trumbull	Elderly	50	6	1	0	0	0	7	0	0	0	0	0	7
Stem Village	Trumbull	Elderly	50	3	1	0	0	0	3	1	0	0	0	0	4
Stem Village	Trumbull	Elderly	58	0	0	0	0	0	0	0	0	0	0	0	0
Stem Village	Trumbull	Elderly	28	4	1	0	0	0	5	0	0	0	0	0	5
Westview Apts.	Vemon	Family	50	3	5	0	0	0	3	2	1	0	0	2	8
Pitkat Congregate Living Center	Vemon	Elderly	44	Not Re	quired to Re	eport									
Grove Court	Vemon	Elderly	24												
Grove Court Ext.	Vemon	Elderly	30												
Greenwood Manor	Voluntown	Elderly	20												
East Side Terrace	Wallingford	Elderly	30	1	0	0	0	0	1	0	0	0	0	0	1
John P. Savage	Wallingford	Elderly	35	1						0	-	0	0	-	1
McGuire Court	Wallingford	Elderly	50		-	0	-	-	-	2	-	0	0	-	13
	Training ford	Lideny	50	12		0	0	0	9	2	2	0	0	0	13

					income a	sarence	nt of AMI			Ka	ce/Ethnic T	ype			
Providence of the second se			# of						Non-	African	Hispanic/				Total # of
Development N	Municipality	Housing Type		<25%	25%-50% 51	1%-80%	81%-100%	>100%	Minority	American	Latino	Other	Asian	Unknown	reported units
South Side Terrace V	Wallingford	Elderly	40	0	0	0	0	0	0	0	0	0	0	0	0
McKenna Court V	Wallingford	Elderly	30	6	2	0	0	0	7	0	1	0	0	0	8
Ulbrich Heights V	Wallingford	Family	88	12	1	0	0	0	8	3	2	0	0	0	13
Ulbrich Heights Ext. V	Wallingford	Family	44	1	5	0	0	0	3	0	1	0	1	1	6
Dodge Farms V	Washington	Family	14												
Liberty Hall Apts. V	Waterbury	Family	16	1	0	0	0	0	0	1	0	0	0	0	1
Cherry St Cooperative V	Waterbury	Family	6	Not Re	quired to Repo	ort									
Dottie Dewar Cooperative V	Waterbury	Family	12	Not Re	quired to Repo	ort									
Hillside View V	Waterbury	Family	18	Not Re	quired to Repo	ort									
Lawrence Crest Co-op V	Waterbury	Family	13	Not Re	quired to Repo	ort									
Nilsa Marrero V	Waterbury	Family	18	Not Re	quired to Repo	ort									
Sunset Ridge V	Waterbury	Family	18	Not Re	quired to Repo	ort									
Unity Square V	Waterbury	Family	18	Not Re	quired to Repo	ort									
Windy Lane V	Waterbury	Family	18	Not Re	quired to Repo	ort									
Buckingham Terrace V	Watertown	Elderly	40	3		0	0	0	4	0	0	0	0	0	4
Country Ridge V	Watertown	Elderly	40	1	2	0	0	0	3	0	0	0	0	0	3
Truman Terrace V	Watertown	Elderly	40	2		0	0	0	2	0	0	0	0	0	
Brace Dale Cooperative V	West Hartford	Family	4	Not Re	quired to Repo	ort									
Flagg Road V	West Hartford	Family			quired to Repo										
Worthington Manor V	Westbrook	Elderly	32	2	0	0	0	0	2	0	0	0	0	0	2
Patchogue Place Cooperative V	Westbrook	Family	12	Not Re	quired to Repo	ort									
Canal Park V	Westport	Elderly	50	5	1	0	0	0	3	3	0	0	0	0	6
Adams Apts. V	Wethersfield	Elderly	29	0	0	0	0	0	0	0	0	0	0	0	0
Comhall Community Room V	Wethersfield	Elderly	1	0	0	0	0	0	0	0	0	0	0	0	
Harvey R. Fuller V	Wethersfield	Elderly	32	1	5	0	0	0	6	0	0	0	0	0	6
James Devlin Court V	Wethersfield	Elderly	50	6	1	0	0	0	6	1	0	0	0	0	7
Highvue Terrace V	Wethersfield	Family	28	0	1	0	0	0	0	1	0	0	0	0	1
Jonathan Trumbull Terrace V	Windham	Elderly	40											-	
Rev. Honan Terrace V	Windham	Elderly	50												
Hevrin Terrace V	Windham	Family	90												
Marcella Eastman Curran Terrace y	Windham	Family	78												
	Windham	Family	68												
Union St. Cooperative, Inc V	Windham	Family	7	Not Re	quired to Repo	ort									
	Windham	Family			quired to Repo										
	Windsor	Elderly	60												
	Windsor	Elderly	30												
	Windsor	Elderly	22												
	Windsor Locks	Elderly	40	2	0	0	0	0	2	0	0	0	0	0	2
	Woodstock	Elderly	24	2		0	0	-	_		-	-	-	-	

Multifamily: State-Sponsored Housing Portfolio of Persons in Residence

					Income	as a Percent	of AM				Race/Ethni	c Turco			
					income	as a Percent	OTAIVI				Kace/Ethni	стуре			
		Housing	# of						Non-	African	Hispanic/				Total # of
Development	Municipality	Туре	UNITS	<25%			81%-100%		Minority	American	Latino		Asian	Unknown	reported units
J.J. O'Donnell Apts.	Ansonia	Elderly	40	34	3	1	C		22	4					
Pompey Hollow	Ashford	Elderly	32	16	15	1	C) 0	30	0	2	0	0	0	
Percival Heights	Berlin	Elderly	30	22		0	C	-	30	0	-	-	-		
Marjorie Moore Village	Berlin	Elderly	40	33	5	0	C) 0	36	0	1	0	1	(38
Reynold`s Ridge	Bethel	Elderly	40												
Reynold's Ridge	Bethel	Elderly	40												
Augustana/Bishop Curtis Homes	Bethel	Elderly	44	Not Requir	red to Repor	t									
Parkside Village I	Branford	Elderly	50	35	2	0	C) 0	36	1	0	0	0	C	37
Parkside Village II	Branford	Elderly	40	29	7	0	C) 0	36	0	0	0	0	C	36
Ivy Street Apts.	Branford	Family	29												
Read Street	Bridgeport	Family	8	Not Requir	red to Repor	t									
Helms Housing	Bridgeport	Family	12												
D.J. Komanetsky	Bristol	Elderly	44	Not Requir	ed to Repor	t									
Mountain Laurel Manor	Bristol	Elderly	40	36	4	0	C) 0	36	1	1	0	1	1	40
Zbikowski Park Section 8	Bristol	Family	32	26	4	1	C) 0	27	4	0	0	0	0	31
Brooks Quarry	Brookfield	Elderly	35	26	4	0	C) 0	30	0	0	0	0	(30
Twenty One	Canton	Elderly	40	33	5	0	C) 0	37	0	1	0	0	0	
Beachport	Cheshire	Elderly	48	38	10	0	C) 0	39	1	7	0	1	(
Glenhaven	Clinton	Elderly	30			-	-	<u> </u>				-			
Dublin Village	Colchester	Elderly	24	24	0	0	C) 0	22	2	0	0	0	(24
Dublin Village Annex	Colchester	Elderly	16	13	3	0	0		15	0			-		
Ponemah Village	Colchester	Elderly	30	26	0	0	0			0		-	-		
Kugeman Village	Comwall	Family	18	10		0	0		18	0					
Orchard Hill Estates II - 157	Coventry	Elderly	40	27	12	1	0		39	0	-		-		
Orchard Hill Estates I - 123L	Coventry	Elderly	40	30	10	0	0			1	1		-		
Fairfield Ridge / Mill Ridge	Danbury	Family	30	24	5	1		-	3	9		-			
Godfrey, The	Danbury	Family	9	8	-	0	0		6	0		-		(
Glen Apartments	Danbury	Elderly	50	47	3	0	0			8	-	-			
Glen Apartments	Danbury	Elderly	50	47	3	0		, 0	41	0	0	0			50
Fairfield Ridge Rehab	Danbury	Family	25	17	6	2	C) 0	11	4	10	0	0		25
Coal Pit Hill			114	73	30		0	-	77	31					
Mill Ridge	Danbury	Family			30	8	-	-		31					
Mill Ridge Ext.	Danbury	Family	106	60		5	0		66 7			-		(
Old Town Hall Homes	Danbury	Family	12	4	4	3	1	0		4	0	0	1		12
	Darien	Elderly	30	0.5											
Kirtland Commons	Deep River	Elderly	44	35	9	0	C	-	44	0	-				
Cicia Manor	Derby	Elderly	40	35	5	0	0		25	5					
Lakeview Apts.	Derby	Elderly	30	21	5	0	C	-	22	1	-		-		
Stygar Terrace	Derby	Elderly	36	32	4	0	C	-	29	5					
Bellwood Court	East Hampton	Elderly	30	19	11	0	C	-	30	0	-	-	-		
Chatham Acres	East Hampton	Elderly	40	31	9	0	C			0	-		-		
King Court	East Hartford	Family	80	16		6	1	-	7	14			-		
Veteran Terrace	East Hartford	Family	102	46		1	2	2 0	6	24	35	0	0		
Veteran Terrace Ext.	East Hartford	Family	48	38	8	1	C		6	14			-		
Faylor Apts.	East Lyme	Family	36	2		14	2		29	2			-		
Park Hill	East Windsor	Elderly	30	25	5	0	C) 0	28	0	2	0	0	0	30
Park Hill Ext.	East Windsor	Elderly	24	18	5	0	C) 0	22	0	1	0	0		
Park Hill Ext.	East Windsor	Elderly	30	25	4	0	C) 0	25	2	2	0	0	0	
Snipsic Village I	Ellington	Elderly	30	23	4	0	C) 0	17	0	0	0	0	10	27
Snipsic Village II	Ellington	Elderly	12	9	3	0	C) 0	11	0	0	0	0	1	12
Ella Grasso Manor	Enfield	Elderly	40	37	2	0	C) 0	32	2	4	0	0	1	39

					Income	e as a Percen	t of AMI				Race/Ethnic	: Type			
		Housing	# of						Non-	African	Hispanic/				Total # of
Development	Municipality	Type	UNITS	<25%	25%-50%	51%-80%	81%-100%	>100%	Minority	American	Latino	Other	Asian	Unknown	reported units
Enfield Manor	Enfield	Elderly	50	46	2	0	() 0	46	2	0	0	0	0	48
Enfield Manor Ext	Enfield	Elderly	30	30	0	0	() 0	28	1	0	0	0	1	
Windsor Court	Enfield	Elderly	20	14	5	-) 0		1	0	1	0	0	
Windsor Court Ext.	Enfield	Elderly	20	18	2	0	C) 0	20	0	0	0	0	0	
Woodside Park	Enfield	Elderly	40	34	5	0	() 0	36	2	1	0	0	0	39
Green Valley Village	Enfield	Family	84	45	30	-	0			7		4	0		
Laurel Park	Enfield	Family	90	34	49	1	() 0	47	15	12	7	2	1	
Pine Grove Manor, Inc.	Enfield	Family	8	Not Requir	ed to Repo	rt									
Pleasant St Co-op	Enfield	Family	12		ed to Repo										
Essex Court	Essex	Elderly	36	33	2		() 0	35	0	0	0	0	0	35
Trefoil Court	Fairfield	Elderly	30	23	5				23	2	-	1	1	0	
Forest Court	Farmington	Family	36	26	8			0 0	27	3		1	2	0	
Maple Village	Farmington	Elderly	40											-	
Hale Farm	Glastonbury	Family	3	0	3	0) 0	1	0	2	0	0	0	3
Knox Lane Annex	Glastonbury	Elderly	40	28	6	-		-	29	1	5	0	0	1	36
Village Green	Glastonbury	Elderly	50	32	10) 0		0	-	0	0	1	
Cobbs Mill Crossing Cooperative	Glastonbury	Family	32		ed to Repo			, ,		0	5	0	0		43
McKinney Terrace II	Greenwich	Elderly	51	36	15) 0	37	7	5	0	2	0	51
Town Hall Annex	Greenwich	Family	28	24	2) 0) 0		5		1	2	0	
Adams Garden Apts.			80	38	35					20		0	7	0	
Amstrong Court	Greenwich Greenwich	Family	144	62	35					20		-	10	0	
McKinney Terrace I (fka Manor at Byram)		Family		02	30	-				34		1		-	
Hill House	Greenwich	Family	21	-	-		, i) 0	5	/	6	0	3	0	21
Ashland Manor	Greenwich	Elderly	38	Not Requir	ed to Repo	π									
	Griswold	Elderly	30												
McCluggage Manor	Griswold	Elderly	30												
Grasso Gardens I	Groton	Elderly	40												
Grasso Gardens II	Groton	Elderly	30												
Pequot Village I	Groton	Elderly	65												
Pequot Village II	Groton	Elderly	40												
Mystic River Homes	Groton	Elderly	51	Not Requir	ed to Repo	rt									
Good Cents 1 & 2	Hamden	Family	4												
Mount Carmel Congregate Housing	Hamden	Elderly	30	Not Requir	ed to Repo	rt									
Centerville Village	Hamden	Elderly	40												
Hamden Village	Hamden	Elderly	60												
Hamden Village Ext.	Hamden	Elderly	50												
Mount Carmel Elderly Housing	Hamden	Elderly	40												
1721 Main Street LLC (fka Esquina Brillante)	Hartford	Family	8	7	1	0	() 0	0	6	2	0	0	0	-
Enfield-Magnolia	Hartford	Family	20	17	0	-	C) 0	0	7	10	0	0	0	
Sheldon Commons (fka Sheldon Coop I)	Hartford	Family	7	2	5) 0	-	7	-	0	0	0	
Sheldon Commons (fka Sheldon Oak Coop II)	Hartford	Family	2	1	0	0	C) 0	0	1	0	0	0	0	
Townley Street (aka Historic Townley Street)	Hartford	Family	28	10	17	1	0) ()	0	18	9	0	0	1	28
Villa Coqui Apts.	Hartford	Family	13	5	8	0	() 0	0	9	4	0	0	0	13
Wooster Street (fka Summers Square)	Hartford	Family	9	4	3	2	0) 0	0	5	4	0	0	0	9
95 Vine Street	Hartford	Family	31	25	5	0	() 0	0	18	12	0	0	0	30
Casa Verde Sur	Hartford	Family	39	30	8	1	0) 0	0	1	37	1	0	0	39
Wolcott Place	Hartford	Family	18	14	3	0	() 0	0	5	12	0	0	0	
Bowles Park (see Willow Creek)	Hartford	Family	410	Under Red	evelopmen	t									
Westbrook Village (see Village at Park River)	Hartford	Family	360		evelopmen										
42 Vernon Street	Hartford	Family	9	4	4		() 0	0	0	8	0	0	0	8
655 Garden St.	Hartford	Family	4	1	3	0	0) 0	0	2	1	1	0	0	
			-	· · · ·	•	•								•	·

					Income	as a Percent	ofAMI				Race/Ethnie	c Type			
		Housing	# of						Non-	African	Hispanic/				Total # of
Development	Municipality	Туре	UNITS	<25%	25%-50%	51%-80%	81%-100%	>100%	Minority	American	Latino	Other	Asian	Unknown	reported units
Bristol Apts.	Hartford	Family	15												-
Ed O'Neill House	Hartford	Family	27	13	13	1	0	0	1	5	21	0	0	0	27
Jackie Schaffer Apts.	Hartford	Family	10	7		0	0	0	1	8	1	0	0	0	
Ward / Affleck	Hartford	Family	14												
Bacon Congregate	Hartford	Elderly	23	Not Requi	red to Repo	t									
Faith Manor	Hartford	Elderly	40	31	8	0	0	0	0	23	15	1	0	0	39
M.J. Caruso Gables	Hartford	Elderly	36	26	9	0	0	0	13	7	15	0	0	0	35
Harrington Place Cooperative	Hartford	Family	18	Not Requi	red to Repo	t									
Rose Garden Cooperative	Hartford	Family	8	Not Requi	red to Repo	rt									
96-98 Martin Street	Hartford	Family	6	4	0	0	0	0	0	3	0	0	0	1	4
Amistad Court (fka Amistad Court Co-op)	Hartford	Family	14	11	2	1	0	0	0	13	1	0	0	0	14
Rehoboth Place	Hartford	Family	15	13	1	0	0	0	0	12	2	0	0	0	14
Park Terrace I	Hartford	Family	41	17	18	3	0	0	0	8	28	0	0	2	38
Stonecroft Village	Hebron	Elderly	25	20	5	0	0	0	24	0	0	1	0	0	
Birchwood Terrace	Killingly	Elderly	40	25	13	2	0	0	40	0	0	0	0	0	
Maple Courts	Killingly	Elderly	40	32	8	0	0	0	39	0	1	0	0	0	
Maple Courts	Killingly	Elderly	40	26		1	0	0		3	1	0	1		
King's Comer Manor	Ledyard	Elderly	30	25	5	0	0	0	29	0	1	0	0	0	30
Bantam Falls	Litchfield	Elderly	36	24	-	0	0	0	35	0	0	0	0	1	
Wells Run	Litchfield	Elderly	30	29		0	0	-		0		-	0		
Tannery Brook Cooperative	Litchfield	Family	16		red to Repo	-	-	-		-				-	
March Community Residence	Manchester	Family	4												
Westhill Gardens	Manchester	Elderly	37	Not Requi	red to Repo	rt									
Common Thread Cooperative	Manchester	Family	16		red to Repo										
Wright's Village	Mansfield	Elderly	30	23			0	0	27	1	2	0	0	0	30
Wright's Village	Mansfield	Elderly	10	7			0			0			0		
Holinko Estates	Mansfield	Family	35	6	-	5	0	-		1	-	-	19	-	
Florence S. Lord	Marlborough	Elderly	24	16		-	0			0			0		
Johnson Farms	Meriden	Family	52			-		-		-				-	
New Horizons	Middlebury	Family	5	2	3	0	0	0	5	0	0	0	0	0	5
SugarLoaf Terrace	Middlefield	Elderly	30	25	5	0	0	0	29	0	0	0	0	1	30
Marino Manor	Middletown	Elderly	40			-	-	-				-		-	
Rockwood Acres	Middletown	Family	72												
Santangelo Circle	Middletown	Family	50												
Sunset Ridge	Middletown	Family	76												
Alberta Jagoe Commons	Milford	Elderly	40	24	15	0	0	0	36	1	2	0	0	C	39
C. McKeen Village	Milford	Elderly	25	21			0		23	1	0		0		
C. McKeen Village	Milford	Elderly	40	36	-	-	0	-	35	1	-	0	1	-	39
DeMaio Gardens	Milford	Elderly	30	17	-	-	0	-		3		0	0		
Fairway Acres	Monroe	Elderly	30						20						
Freedom Village	Montville	Elderly	40												
Independence Village	Montville	Elderly	40												
Eldridge Elderly Housing	Morris	Elderly	20	14	6	0	0	0	20	0	0	0	0	0	20
Robert E. Hutt Cong	Naugatuck	Elderly	36		red to Repo	-		•	20			0			20
Oak Terrace	Naugatuck	Elderly	50	. tot toqui											
Oak Terrace Ext.	Naugatuck	Elderly	40	25	15	0	0	0	36	2	1	1	0	0	40
Oak Terrace Ext.	Naugatuck	Elderly	24	14			0	-		1	-		-	-	
Oak Terrace Ext.	Naugatuck	Elderly	40	34			0	-		5	-	-	0	-	
Oak Terrace Ext.	Naugatuck	Elderly	40	34			0			5			0		
Beaver St. Apts. (aka St. Mary's Residence II)	New Britain	Family	20		red to Repo	_	0	0	55	5	0	0	0	0	40
source of Aprol (and of Mary a Neardenice II)	New Dillain	ranniy	20	not nequi	ca to nepu				I						

					Income	as a Percent	t of AMI				Race/Ethnic	Туре			
		Housing	# of						Non-	African	Hispanic/				Total # of
Development	Municipality	Type	UNITS	<25%	25%-50%	51%-80%	81%-100%	>100%	Minority	American	Latino	Other	Asian	Unknown	reported units
Washington School	New Britain	Family	50	5	39		0		10	17		0	0	0	49
Security Manor	New Britain	Elderly	50												
Londonberry Gardens	New London	Family	86	24	39	17	2	0	3	20	55	0	0	4	82
George Washington Carver Housing	New London	Elderly	130												
Gordon/Riozzi Courts	New London	Elderly	80												
Cedar Village	Newington	Elderly	40	36	2	0	0	0	32	1	4	0	1	0	38
Keleher Park	Newington	Elderly	40	34	3	0	0	0	29	5	2	0	1	0	
New Meadow Village	Newington	Elderly	26	16	9	0	0	0	19	2	4	0	0	0	25
Hillside Terrace	North Branford	Elderly	30	17	11	0	0	0	27	0	1	0	0	0	28
Hillside Terrace Ext.	North Branford	Elderly	30	17		0	0	0		0	0	0	0	0	
Wangum Village	North Canaan	Elderly	40	32			0			2		0			38
Parkside Manor	North Haven	Elderly	40	29	9	0	0	0	34	0	1	0	0	3	
Temple Pines	North Haven	Elderly	30	17		5	0	0		0	0	0	0	1	26
Marvin (The)	Norwalk	Elderly	50		ed to Repo	rt									
16 School St.	Norwalk	Family	34	17			0	0	3	19	11	0	0	0	33
Ludlow (Commons) Square Congregate	Norwalk	Elderly	44		ed to Repo	-	-							-	
4-6 Arch St.	Norwalk	Family	8		red to Repo										
Parkview South	Norwalk	Family	25		ed to Repo										
J.F. Kennedy Apts.	Norwich	Family	40	26			0	0	23	11	4	2	0	0	40
Eastwood Court	Norwich	Elderly	25	25			0			1		0		-	
Harry Schwartz Manor	Norwich	Elderly	48	39	-	-	0	-		6	-	0	-	-	
Rosewood Manor	Norwich	Elderly	80	68	-	-	0	-		13	-	0	-	-	
Rosewood Manor Ext.	Norwich	Elderly	30	26			0	-		5		0		-	
Hillside Terrace	Norwich	Family	118	57	45	-	2	-		18	-	3	-	-	
J.F. Kennedy Heights	Norwich	Family	64	28			1			6		2			
Melrose Park	Norwich	Family	51	20			0			10		2			48
Sunset Park	Norwich	Family	53	24			0	-		10		1	-	-	
Hillside Apartments	Norwich	Family	26						20					ŭ	02
Rve Field Manor	Old Lyme	Elderly	39	27	12	0	0	0	38	1	0	0	0	0	39
Crestview Ridge	Oxford	Elderly	34	25			0	-		0		0	-	-	
Sunny Acres	Plainfield	Elderly	40	26		-	0	-		0	-	0	-	-	
Center View Manor	Plainville	Elderly	30	20	12		0			•					
Sunset Village	Plainville	Elderly	40	27	11	1	0	0	37	1	1	0	0	0	39
Woodmoor Village	Plainville	Elderly	50	41			0			2		0		-	
Gosinski Park	Plymouth	Elderly	30	25			0			0		2			
Gosinski Park Ext.	Plymouth	Elderly	30	23		-	0	-		0	-	2		-	
Quarry Heights	Portland	Elderly	50	45		-	0	-		4	-	0	-	-	
Quarry Heights Ext.	Portland	Elderly	20	17			0			2	-	0			
Lincoln Park	Preston	Elderly	40	27			0	-		2		1	0	-	
Walter Crabtree Apts.	Putnam	Elderly	20	17		-	0	-		2	-	0	-	-	
Wm. St. Onge Apts.	Putnam	Elderly	20	14		-	0	-		0		0		-	
Robert Bulger Apts	Putnam	Elderly	20	20	-	-	0	-		0	-	0	-	-	
Harold J. Murphy Apts.	Rocky Hill	Elderly	30	30	-	-	0	-		3	-	0	-	-	
Rocky Hill Seniors	Rocky Hill	Elderly	40	30			0			3		1	0		
Greenfield Village	Rocky Hill	Family	10		ed to Repo	-	0	0	33	1	5	1	0	0	40
Castle Heights			31	Not Requi	eu lo nepo										
Hoffman Heights	Seymour	Family	5												
Smith Acres	Seymour	Family	5 19												
	Seymour	Family													
Smith Acres Ext	Seymour	Family	26				-	^		^		^			
Sharon Ridge	Sharon	Family	20	4	15	1	0	0	14	3	2	0	1	0	20

					Income	e as a Percen	t of AMI				Race/Ethnic	: Type			
		Housing	# of						Non-	African	Hispanic/				Total # of
Development	Municipality	Type	UNITS	<25%	25%-50%	51%-80%	81%-100%	>100%	Minority	American	Latino	Other	Asian	Unknown	reported units
Helen Devaux Apartments	Shelton	Elderly	40	37	1	0	(0 0	26	7	4	0	1	0	38
Sinsabaugh Heights	Shelton	Elderly	40	39	1	0	() 0	35	2	3	0	0	0	
Sinsabaugh Heights II	Shelton	Elderly	40	24	14	2	0) 0		5	3	0	1	0	
Murphy Apts.	Simsbury	Elderly	40					-							
Murphy Apts. Ext.	Simsbury	Elderly	30												
Flax Hill	South Windsor	Elderly	40	24	15	0	() 0	38	1	0	0	0	0	39
Wapping Mews	South Windsor	Elderly	30	21	3	-	0	-		1	0	0	-	-	
Dicaprio Forgione Terrace	Southington	Elderly	40					-				-	-		
Gen. Pulaski Terrace	Southington	Elderly	40												
Lincoln Lewis Terrace	Southington	Elderly	40												
Zdunczyk Terrace	Southington	Elderly	40												
Zdunczyk Terrace Ext.	Southington	Elderly	20												
Shetucket Village	Sprague	Elderly	20												
Avery Park	Stafford	Elderly	40	Under Red	levelopmen	•									
Avery Park Ext.	Stafford	Elderly	40	34			(0	38	0	0	0	0	0	38
Avery Park Ext.			30	24		-	(-		0	-	0	-	-	
Lawnhill Terrace	Stafford	Elderly	86		∠ levelopmen		(0	25	0	0	0	0	1	20
Oak Park	Stamford	Family							0		10	0			450
	Stamford	Family	168	67	78	7	(0 0	6	90	46	0	9	1	152
Atlantic, The	Stamford	Elderly	28												
Parkside Gables	Stamford	Family	69								-				
E. K. Richmond Homes	Stonington	Elderly	50	41	9		(-		0	-	0	-	-	
E. K. Richmond Homes Ext.	Stonington	Elderly	10	6		-	0	-		0	-	0		-	
Lucas Gardens	Stratford	Elderly	30	21	9	-	(-		5		1	-	-	
Lucas Gardens II	Stratford	Elderly	23	16	-		0	-		7	+	0		-	
Shiloh Gardens	Stratford	Elderly	60	55			0			32		0		-	
Meadowview Manor	Stratford	Family	100	46			0		46	53		0		-	
Broder Place	Suffield	Elderly	20	13			0	-		0	-	0		-	
Laurel Court	Suffield	Elderly	30	22	-		0	-		0	0	0	-	-	
Maple Court	Suffield	Elderly	20	17		-		-		1	1	0	-	-	
Green Manor	Thomaston	Elderly	30	26		0	0) 0	30	0	0	0	0	0	
Green Manor	Thomaston	Elderly	32	29	3	0	() 0	31	0	0	0	1	0	32
River Mill Village (fka Three Rows)	Thompson	Family	53	24	18	10	1	0	40	2	11	0	0	0	53
Gladys Green Apts.	Thompson	Elderly	30												
Pineview Court	Thompson	Elderly	40												
Old Post Village	Tolland	Elderly	30												
Sojoumer House	Torrington	Family	14	Not Requi	ed to Repo	rt									
Riverside School Cooperative	Torrington	Family	12		ed to Repo										
Henry S. Stem Village	Trumbull	Elderly	36		ed to Repo										
Stem Village	Trumbull	Elderly	50	38			() 0	43	2	0	0	0	0	45
Stem Village	Trumbull	Elderly	50	36						3		0	-		
Stem Village	Trumbull	Elderly	58	29		-				2		0		-	
Stem Village	Trumbull	Elderly	28	21	5	-		-		0	-	0	-		
Westview Apts.	Vemon	Family	50	11	-	+	2	-		10	-	8	-	-	
Pitkat Congregate Living Center	Vemon	Elderly	44		red to Repo		4	. 0	10	10	2	0	1	5	-44
Grove Court	Vemon	Elderly	24	not nequi	cu to nepu										
Grove Court Ext.			30												
Greenwood Manor	Vemon	Elderly	20												
East Side Terrace	Voluntown	Elderly	30	24	3	0	() 0	22	0	0	0	0	5	27
	Wallingford	Elderly			-	-		-		-	-	-		-	
John P. Savage McGuire Court	Wallingford	Elderly	35	27		-	(0 0	28	1	3	0	0	1	33
	Wallingford	Elderly	50	Under Red	levelopmen	ι									

South Site Tennace Wellingford Elderly 40 28 6 0 0 29 3 0 0 2 34 Welfkenna Court Wallingford Family 30 24 6 0 0 22 0 6 0 1 2 30 Jahrich Heights Wallingford Family 44 24 16 0 0 0 22 0 6 0 1 2 40 Odge Fam Washingtord Family 16 7 6 3 0 0 1 7 7 0 1 0 16 Shery St Cooperative Waterbury Family 18 Not Required to Report						Income	as a Percen	t of AMI				Race/Ethni	c Type			
Wakeman Court Wakingford Elderly 30 24 6 0 0 22 0 6 0 1 1 30 Jibrich Heights Walingford Family 88 63 23 4 0 0 6 0 1 1 30 Jibrich Heights Walingford Family 44 24 16 0 0 0 1 2 40 Dodge Famis Walingford Family 16 7 6 3 0 1 7 0 1 0 1 0 1 0 1 0 1 0 1 0 1 0 1 0 1 0 1 0 1 0 1 0 1 0 1 0 0 1 0 0 1 0 0 1 0 0 0 0 0 0 0 0 0 0 </th <th>Development</th> <th>Municipality</th> <th>•</th> <th></th> <th><25%</th> <th>25%-50%</th> <th>51%-80%</th> <th>81%-100%</th> <th>>100%</th> <th></th> <th></th> <th></th> <th>Other</th> <th>Asian</th> <th>Unknown</th> <th></th>	Development	Municipality	•		<25%	25%-50%	51%-80%	81%-100%	>100%				Other	Asian	Unknown	
Jibich Heights Wallingford Family 88 53 23 4 0 0 50 8 19 0 1 2 60 Jbrich Heights Wallingford Family 44 24 16 0 0 0 20 2 15 0 1 2 40 Obdeg Famils Washington Family 16 7 6 3 0 0 1 7 7 0 1 0 16 Cherry SL Cooperative Waterbury Family 18 Not Required to Report <td< td=""><td>South Side Terrace</td><td>Wallingford</td><td>Elderly</td><td>40</td><td>28</td><td>6</td><td>0</td><td>C</td><td>0</td><td>29</td><td>0</td><td>3</td><td>0</td><td>0</td><td>2</td><td>34</td></td<>	South Side Terrace	Wallingford	Elderly	40	28	6	0	C	0	29	0	3	0	0	2	34
Jinich Heights Ext. Wallingford Family 44 24 16 0 0 20 2 15 0 1 2 40 Dodge Farms Washington Family 14	McKenna Court	Wallingford	Elderly	30	24	6	0	C	0	22	0	6	0	1	1	30
Dodge Fams Washington Famly 14 Image: Control of the standard sta	Ulbrich Heights	Wallingford	Family	88	53	23	4	C	0	50	8	19	0	1	2	80
Jboty Hall Apts. Waterbury Family 16 7 6 3 0 1 7 7 0 1 0 16 Chenry SI Cooperative Waterbury Family 6 Not Required to Report	Ulbrich Heights Ext.	Wallingford	Family	44	24	16	0	C	0	20	2	15	0	1	2	40
Chemy St Cooperative Waterbury Family 6 Not Required to Report Dottie Dewar Cooperative Waterbury Family 12 Not Required to Report Jawren Cooperative Waterbury Family 13 Not Required to Report Jawren Cooperative Waterbury Family 13 Not Required to Report Junity Square Waterbury Family 18 Not Required to Report Junity Square Waterbury Family 18 Not Required to Report Junity Square Waterbury Family 18 Not Required to Report Junity Square Waterbury Family 18 Not Required to Report Junity Square Waterbury Family 18 Not Required to Report Juckingham Terrace Watertown Elderly 40 20 18 0 0 38 0 0 0 38 Jarace Dale Cooperative West Hartford Family 4 Not Required to Report	Dodge Farms	Washington	Family	14												
Dottle Dewar Cooperative Waterbury Family 12 Not Required to Report Hills de View Waterbury Family 18 Not Required to Report werne Crest Co-op Waterbury Family 18 Not Required to Report sumeno Crest Co-op Waterbury Family 18 Not Required to Report Sunset Ridge Waterbury Family 18 Not Required to Report July Square Waterbury Family 18 Not Required to Report Sunset Ridge Waterbury Family 18 Not Required to Report Juckingham Terrace Watertown Elderly 40 20 18 0 0 38 0 0 0 38 Stace Dale Cooperative West Hartford Family 10 Not Required to Report Targe Dale Cooperative West Hartford Family 12 2	Liberty Hall Apts.	Waterbury	Family	16	7	6	3	C	0	1	7	7	0	1	0	16
Hillsde View Waterbury Family 18 Not Required to Report awrenoe Crest Co-op Waterbury Family 13 Not Required to Report Sunset Ridge Waterbury Family 18 Not Required to Report Sunset Ridge Waterbury Family 18 Not Required to Report Jnly Square Waterbury Family 18 Not Required to Report Mindy Lane Waterbury Family 18 Not Required to Report Suckingham Terrace Waterbury Family 10 Not Required to Report Timman Terrace Waterbury Elderly 40 29 10 0 0 38 0 0 0 38 Torman Terrace Watertown Elderly 40 28 6 0 0 34 0 0 0 0 38 Torman Terrace Watertown Elderly 40 Required to Report	Cherry St Cooperative	Waterbury	Family	6	Not Requi	red to Repor	rt									
Average Crest Co-op Waterbury Family 13 Not Required to Report Nilisa Marero Waterbury Family 18 Not Required to Report <td>Dottie Dewar Cooperative</td> <td>Waterbury</td> <td>Family</td> <td>12</td> <td>Not Requi</td> <td>red to Repor</td> <td>rt</td> <td></td> <td></td> <td></td> <td></td> <td></td> <td></td> <td></td> <td></td> <td></td>	Dottie Dewar Cooperative	Waterbury	Family	12	Not Requi	red to Repor	rt									
Notes Notes <th< td=""><td>Hillside View</td><td>Waterbury</td><td>Family</td><td>18</td><td>Not Requi</td><td>red to Repor</td><td>rt</td><td></td><td></td><td></td><td></td><td></td><td></td><td></td><td></td><td></td></th<>	Hillside View	Waterbury	Family	18	Not Requi	red to Repor	rt									
Sunset Ridge Waterbury Family 18 Not Required to Report In the Required to Report <t< td=""><td>Lawrence Crest Co-op</td><td>Waterbury</td><td>Family</td><td>13</td><td>Not Requi</td><td>red to Repor</td><td>rt</td><td></td><td></td><td></td><td></td><td></td><td></td><td></td><td></td><td></td></t<>	Lawrence Crest Co-op	Waterbury	Family	13	Not Requi	red to Repor	rt									
Inity Square Waterbury Family 18 Not Required to Report Initial Square	Nilsa Marrero	Waterbury	Family	18	Not Requi	red to Report	rt									
Mindy Lane Waterbury Family 18 Not Required to Report Suckingham Terrace Waterbury Elderly 40 29 10 0 0 38 0 0 1 0 0 39 Country Ridge Watertown Elderly 40 20 18 0 0 0 38 0 0 0 0 38 Country Ridge Watertown Elderly 40 28 6 0 0 34 0 0 0 0 0 34 Grace Dale Cooperative West Hartford Family 10 Not Required to Report 7 7 7 8 0 0 0 0 0 0 31 34 0 0 0 31 34	Sunset Ridge	Waterbury	Family	18	Not Requi	red to Repor	rt									
Buckingham Terrace Watertown Elderly 40 29 10 0 0 38 0 0 1 0 0 39 Country Ridge Watertown Elderly 40 20 18 0 0 0 38 0 0 0 0 0 38 Country Ridge Watertown Elderly 40 28 6 0 0 0 0 0 0 0 0 0 0 0 38 Grace Dale Cooperative West Hartfoor Family 4 Not Required to Report	Unity Square	Waterbury	Family	18	Not Requi	red to Report	rt									
Country Ridge Watertown Elderly 40 20 18 0 0 0 38 0 <t< td=""><td>Windy Lane</td><td>Waterbury</td><td>Family</td><td>18</td><td>Not Requi</td><td>red to Repor</td><td>rt</td><td></td><td></td><td></td><td></td><td></td><td></td><td></td><td></td><td></td></t<>	Windy Lane	Waterbury	Family	18	Not Requi	red to Repor	rt									
Country Ridge Watertown Elderly 40 20 18 0 0 38 0 0 0 0 0 0 38 Gruman Terrace Watertown Elderly 40 28 6 0 0 0 34 0 0 0 0 0 0 34 Brace Dale Cooperative West Hartford Family 4 Not Required to Report 0 <td>Buckingham Terrace</td> <td>Watertown</td> <td>Elderly</td> <td>40</td> <td>29</td> <td>10</td> <td>0</td> <td>C</td> <td>0</td> <td>38</td> <td>0</td> <td>0</td> <td>1</td> <td>0</td> <td>0</td> <td>39</td>	Buckingham Terrace	Watertown	Elderly	40	29	10	0	C	0	38	0	0	1	0	0	39
Brace Dale Cooperative West Hartford Family 4 Not Required to Report Image: Cooperative of the co	Country Ridge	Watertown	Elderly	40	20	18	0	C	0	38	0	0	0	0	0	
Tagg Road West Hartford Family 10 Not Required to Report Intercented to Report	Truman Terrace	Watertown	Elderly	40	28	6	0	C	0	34	0	0	0	0	0	34
Worthington Manor Westbrook Elderly 32 23 8 0 0 0 1 0	Brace Dale Cooperative	West Hartford	Family	4	Not Requi	red to Repor	rt									
Patchogue Place Cooperative Westbrook Family 12 Not Required to Report Image: Cooperative Image: Cooperative <th< td=""><td>Flagg Road</td><td>West Hartford</td><td>Family</td><td>10</td><td>Not Requi</td><td>red to Repor</td><td>rt</td><td></td><td></td><td></td><td></td><td></td><td></td><td></td><td></td><td></td></th<>	Flagg Road	West Hartford	Family	10	Not Requi	red to Repor	rt									
Canal Park Westport Elderly 50 49 1 0 0 40 6 3 0 1 0 50 Adams Apts. Wethersfield Elderly 29 24 2 0 0 0 21 4 0 0 1 0 26 Comhall Community Room Wethersfield Elderly 1 1 0 0 0 1 0 0 0 1 0 0 1 0 0 1 0 0 1 0 0 0 1 0 0 0 0 0 0 0 0 0 0 0 1 0 1 0 1 0 1 0 1 0 1 0	Worthington Manor	Westbrook	Elderly	32	23	8	0	C	0	31	0	0	0	0	0	31
Adams Arts. Wethersfield Elderly 29 24 2 0 0 0 1 0 26 Comhall Community Room Wethersfield Elderly 1 1 0 0 0 1 0 0 0 1 0 26 Comhall Community Room Wethersfield Elderly 1 1 0 0 0 0 0 0 0 0 0 1 0 26 Comhall Community Room Wethersfield Elderly 32 20 12 0 0 0 1 0 0 0 0 0 0 0 1 0 26 1 0 26 James Devin Court Wethersfield Elderly 50 45 4 0 0 0 0 1 0 1 0 1 0 1 0 1 0 1 0 1 0 1 0 1 0 1 0 1 0 1 0 0 0 0<	Patchogue Place Cooperative	Westbrook	Family	12	Not Requi	red to Repor	rt									
Comhall Community Room Wethersfield Elderly 1 1 0 0 0 0 0 0 0 1 1 1 1 1 0 0 0 0 0 0 1 1 1 1 1 0 0 0 0 0 0 1 1 1 1 1 0 0 0 0 0 0 0 0 0 0 0 1 1 1 1 1 0 1 0 <td>Canal Park</td> <td>Westport</td> <td>Elderly</td> <td>50</td> <td>49</td> <td>1</td> <td>0</td> <td>C</td> <td>0</td> <td>40</td> <td>6</td> <td>3</td> <td>0</td> <td>1</td> <td>0</td> <td>50</td>	Canal Park	Westport	Elderly	50	49	1	0	C	0	40	6	3	0	1	0	50
Harvey R. Fuller Wethersfield Elderly 32 20 12 0 0 30 2 0 0 0 32 James Devlin Court Wethersfield Elderly 50 45 4 0 0 0 40 8 0 0 1 0 49 Highvue Terrace Wethersfield Family 28 15 11 1 0 1 24 2 0 2 0 0 28 Jonathan Trumbull Terrace Windham Elderly 40 Vertersfield 50 Vertersfield Vertersfield 50 Vertersfield V	Adams Apts.	Wethersfield	Elderly	29	24	2	0	C	0	21	4	0	0	1	0	26
James Devlin Court Wethersfield Elderly 50 45 4 0 0 0 40 8 0 0 1 0 149 Highvue Terrace Wethersfield Family 28 15 11 1 0 1 24 2 0 2 0 0 28 Jonathan Trumbull Terrace Windham Elderly 40 Vindham Elderly 50 Vindham Elderly 50 Vindham Vindham Elderly 50 Vindham Vindh	Comhall Community Room	Wethersfield	Elderly	1	1	0	0	C	0	1	0	0	0	0	0	1
Highvue Terrace Wethersfield Family 28 15 11 1 0 1 24 2 0 2 0 0 28 Jonathan Trumbull Terrace Windham Elderly 40	Harvey R. Fuller	Wethersfield	Elderly	32	20	12	0	C	0	30	2	. 0	0	0	0	32
Jonathan Trumbull Terrace Windham Elderly 40 60	James Devlin Court	Wethersfield	Elderly	50	45	4	0	C	0	40	8	0	0	1	0	49
Rev. Honan Terrace Windham Elderly 50	Highvue Terrace	Wethersfield	Family	28	15	11	1	C) 1	24	2	. 0	2	0	0	28
	Jonathan Trumbull Terrace	Windham	Elderly	40												
levrin Terrace Windham Family 90	Rev. Honan Terrace	Windham	Elderly	50												
	Hevrin Terrace	Windham	Family	90												
Varcella Eastman Curran Terrace Windham Family 78	Marcella Eastman Curran Terrace	Windham	Family	78												
Ferry Court Windham Family 68	Terry Court	Windham	Family	68												
Jnion St. Cooperative, Inc Windham Family 7 Not Required to Report	Union St. Cooperative, Inc	Windham	Family	7	Not Requi	red to Repor	rt									
	Millbrook Village	Windsor	Elderly	60												
Shad Run Terrace Windsor Elderly 30	Shad Run Terrace	Windsor	Elderly	30												
	Shad Run Terrace Ext.			22												
	Southwest Terrace Apts.				32	7	1	C	0	34	2	3	1	0	0	40
	New Roxbury Village	Woodstock		24	16	7	0	C	0	23	0	0	0	0	0	

Multifamily: State-Sponsored Housing Portfolio of Persons on a Wait List

						Race/Eth	nic Type			
Development	Municipality	Housing Type	# of UNITS	Non- Minority	African American	Hispanic/ Latino	Other	Asian	Unknown	Total # of reported units
J.J. O`Donnell Apts.	Ansonia	Elderly	40	71	25	20	0	1	0	
Pompey Hollow	Ashford	Elderly	32	23	1	0	0	1	0	
Percival Heights	Berlin	Elderly	30	14	1	1	0	0	0	
Marjorie Moore Village	Berlin	Elderly	40	31	1	1	0	0	0	33
Reynold`s Ridge	Bethel	Elderly	40							
Reynold`s Ridge	Bethel	Elderly	40							
Augustana/Bishop Curtis Homes	Bethel	Elderly	44	Not Require	ed to Report	t				
Parkside Village I	Branford	Elderly	50	0	0	0	0	0	44	44
Parkside Village II	Branford	Elderly	40	See Parksi	de Village I					
Ivy Street Apts.	Branford	Family	29							
Read Street	Bridgeport	Family	8	Not Require	ed to Report	t				
Helms Housing	Bridgeport	Family	12							
D.J. Komanetsky	Bristol	Elderly	44	Not Require	ed to Report	t				
Mountain Laurel Manor	Bristol	Elderly	40	6	0	0	0	0	43	
Zbikowski Park Section 8	Bristol	Family	32	50	7	0	1	1	0	
Brooks Quarry	Brookfield	Elderly	35	20	0	0	0	0	2	
Twenty One	Canton	Elderly	40	36	1	2	0	0	18	
Beachport	Cheshire	Elderly	48	14	4	2	0	0	2	22
Glenhaven	Clinton	Elderly	30							
Dublin Village	Colchester	Elderly	24	0	0	0	0	0	58	58
Dublin Village Annex	Colchester	Elderly	16	See Dublin	Village					
Ponemah Village	Colchester	Elderly	30	See Dublin	Village					
Kugeman Village	Cornwall	Family	18	12	0	0	1	0	0	13
Orchard Hill Estates II - 157	Coventry	Elderly	40	7	0	1	1	0	0	
Orchard Hill Estates I - 123L	Coventry	Elderly	40	34	3	10	1	0	6	54
Fairfield Ridge / Mill Ridge	Danbury	Family	30	See Faifiel	d Ridge Reh	ab above				
Godfrey, The	Danbury	Family	9	24	3	7	0	1	5	40
Glen Apartments	Danbury	Elderly	50	49	15	56	0	10	8	138
Glen Apartments	Danbury	Elderly	50	See Glen A	Apartments a	above				
Fairfield Ridge Rehab	Danbury	Family	25	16			4	5	10	140
Coal Pit Hill	Danbury	Family	114	17	11	40	0	2	0	70
Mill Ridge	Danbury	Family	106	See Coal H	lill Pit					
Mill Ridge Ext.	Danbury	Family	12	See Coal H	lill Pit					
Old Town Hall Homes	Darien	Elderly	30							
Kirtland Commons	Deep River	Elderly	44	41	1	1	0	0	0	43
Cicia Manor	Derby	Elderly	40	56	10	14	0	2	0	
Lakeview Apts.	Derby	Elderly	30	See Cicia	Manor					
Stygar Terrace	Derby	Elderly	36	See Cicia	Manor					
Bellwood Court	East Hampton	Elderly	30	39		1	0	1	2	43
Chatham Acres	East Hampton	Elderly	40	See Chath	am Acres	-				
King Court	East Hartford	Family	80	6		15	0	1	0	34

						Race/Eth	nic Type			
Development	Municipality	Housing Type	# of UNITS	Non- Minority	African American	Hispanic/ Latino	Other	Asian	Unknown	Total # of reported units
Veteran Terrace	East Hartford	Family	102	6	27	36	0	0	0	69
Veteran Terrace Ext.	East Hartford	Family	48	See Vetera	=:		-			
Faylor Apts.	East Lyme	Family	36	5	0	1	0	1	0	7
Park Hill	East Windsor	Elderly	30	31	3		1	0	-	
Park Hill Ext.	East Windsor	Elderly	24	See Park H	lill					
Park Hill Ext.	East Windsor	Elderly	30	See Park H						
Snipsic Village I	Ellington	Elderly	30	60	0	0	0	0	3	63
Snipsic Village II	Ellington	Elderly	12	60	0	-	0	0	-	
Ella Grasso Manor	Enfield	Elderly	40	See Enfield	Manor					
Enfield Manor	Enfield	Elderly	50	10	2	1	0	0	0	13
Enfield Manor Ext	Enfield	Elderly	30	See Enfield	Manor					
Windsor Court	Enfield	Elderly	20	See Enfield	Manor					
Windsor Court Ext.	Enfield	Elderly	20	See Enfield	Manor					
Woodside Park	Enfield	Elderly	40	See Enfield	Manor					
Green Valley Village	Enfield	Family	84	8	6	9	0	1	0	24
Laurel Park	Enfield	Family	90	See Green	Valley Vilag	le				
Pine Grove Manor, Inc.	Enfield	Family	8		ed to Report					
Pleasant St Co-op	Enfield	Family	12	Not Require	ed to Report	t				
Essex Court	Essex	Elderly	36	19	2	1	1	1	2	26
Trefoil Court	Fairfield	Elderly	30	35	32		0	6		134
Forest Court	Farmington	Family	36	35	5		1	1	1	47
Maple Village	Farmington	Elderly	40							
Hale Farm	Glastonbury	Family	3	147	44	70	5	10	45	321
Knox Lane Annex	Glastonbury	Elderly	40	132	23	30	6	7		253
Village Green	Glastonbury	Elderly	50	See Knox I	ane Annex					
Cobbs Mill Crossing Cooperative	Glastonbury	Family	32	Not Require	ed to Report	t				
McKinney Terrace II	Greenwich	Elderly	51	34		12	0	5	0	59
Town Hall Annex	Greenwich	Family	28	2	0	2	0	0	0	1
Adams Garden Apts.	Greenwich	Family	80	8	26	16	0	7	0	57
Armstrong Court	Greenwich	Family	144	See Adams	s Garden Ap	ots.				
McKinney Terrace I (fka Manor at Byram)	Greenwich	Family	21	See Adams	s Garden Ar	ots.				
Hill House	Greenwich	Elderly	38	Not Require	ed to Report	t				
Ashland Manor	Griswold	Elderly	30							
McCluggage Manor	Griswold	Elderly	30							
Grasso Gardens I	Groton	Elderly	40	7	0	0	0	1	1	9
Grasso Gardens II	Groton	Elderly	30	See Grasso	o Gardens I					
Pequot Village I	Groton	Elderly	65	See Grasso						
Pequot Village II	Groton	Elderly	40	See Grasso	Gardens I					
Mystic River Homes	Groton	Elderly	51		ed to Report	t				
Good Cents 1 & 2	Hamden	Family	4							
Mount Carmel Congregate Housing	Hamden	Elderly	30	Not Require	ed to Report	t				

						Race/Eth	nic Type			
Development	Municipality	Housing Type	# of UNITS	Non- Minority	African American	Hispanic/ Latino	Other	Asian	Unknown	Total # of reported units
Centerville Village	Hamden	Elderly	40							
Hamden Village	Hamden	Elderly	60							
Hamden Village Ext.	Hamden	Elderly	50							
Mount Carmel Elderly Housing	Hamden	Elderly	40							
1721 Main Street LLC (fka Esquina Brillante)	Hartford	Family	8	0	0	0	0	0	0	0
Enfield-Magnolia	Hartford	Family	20	0	4	5	0	0	0	9
Sheldon Commons (fka Sheldon Coop I)	Hartford	Family	7	0	0	0	0	0	0	0
Sheldon Commons (fka Sheldon Oak Coop II)	Hartford	Family	2	0	0	0	0	0	0	0
Townley Street (aka Historic Townley Street)	Hartford	Family	28	0	0	0	0	0	0	0
Villa Coqui Apts.	Hartford	Family	13	0	0	0	0	0	0	0
Wooster Street (fka Summers Square)	Hartford	Family	9	0	0	0	0	0	0	0
95 Vine Street	Hartford	Family	31	0	11	6	0	0	0	17
Casa Verde Sur	Hartford	Family	39	3	4	30	0	0	9	46
Wolcott Place	Hartford	Family	18	0	20	19	2	0	10	51
Bowles Park (see Willow Creek)	Hartford	Family	410	Under Red	evelopment					
Westbrook Village (see Village at Park River)	Hartford	Family	360		evelopment					
42 Vernon Street	Hartford	Family	9							
655 Garden St.	Hartford	Family	4	0	0	0	0	0	0	0
Bristol Apts.	Hartford	Family	15							
Ed O'Neill House	Hartford	Family	27	1	4	7	0	0	0	12
Jackie Schaffer Apts.	Hartford	Family	10	0	20	10	0	0	0	30
Ward / Affleck	Hartford	Family	14							
Bacon Congregate	Hartford	Elderly	23	Not Require	ed to Report					
Faith Manor	Hartford	Elderly	40	1	1	0	0	0	0	2
M.J. Caruso Gables	Hartford	Elderly	36	4	3	2	0	0	0	9
Harrington Place Cooperative	Hartford	Family	18	Not Require	ed to Report					
Rose Garden Cooperative	Hartford	Family	8	Not Require	ed to Report					
96-98 Martin Street	Hartford	Family	6	0	0	0	0	0	0	0
Amistad Court (fka Amistad Court Co-op)	Hartford	Family	14	0	0	0	0	0	0	0
Rehoboth Place	Hartford	Family	15	0	0	0	0	0	0	0
Park Terrace I	Hartford	Family	41	21	68	111	7	1	0	208
Stonecroft Village	Hebron	Elderly	25	0	0	0	0	0	38	38
Birchwood Terrace	Killingly	Elderly	40	145	3	4	2	0	12	166
Maple Courts	Killingly	Elderly	40	See Birchw	ood Terrace					
Maple Courts	Killingly	Elderly	40	See Birchw	ood Terrace					
King's Corner Manor	Ledyard	Elderly	30	26	2	4	2	0	0	34
Bantam Falls	Litchfield	Elderly	36	25	0	0	0	1	1	
Wells Run	Litchfield	Elderly	30	37	0	0	0	0	1	1
Tannery Brook Cooperative	Litchfield	Family	16	Not Require	ed to Report					
March Community Residence	Manchester	Family	4							
Westhill Gardens	Manchester	Elderly	37	Not Require	ed to Report					

						Race/Eth	nic Type			
		Housing	# of	Non-	African	Hispanic/				Total # of
Development	Municipality	Туре	UNITS	Minority	Americar		Other	Asian	Unknown	reported units
Common Thread Cooperative	Manchester	Family	16	Not Require	ed to Repo					
Wright's Village	Mansfield	Elderly	30	17		0 0	0	0	11	28
Wright's Village	Mansfield	Elderly	10	See Wright	's Village (a					
Holinko Estates	Mansfield	Family	35	9		3 6	0	7		
Florence S. Lord	Marlborough	Elderly	24	27		0 0	0	0	2	29
Johnson Farms	Meriden	Family	52							
New Horizons	Middlebury	Family	5	0		0 0	0	0	2	
SugarLoaf Terrace	Middlefield	Elderly	30	25		5 4	2	3	0	39
Marino Manor	Middletown	Elderly	40							
Rockwood Acres	Middletown	Family	72							
Santangelo Circle	Middletown	Family	50							
Sunset Ridge	Middletown	Family	76							
Alberta Jagoe Commons	Milford	Elderly	40	109	2	5 18	0	3	6	161
C. McKeen Village	Milford	Elderly	25	See Alberta	a Jagoe Co	ommons				
C. McKeen Village	Milford	Elderly	40	See Alberta						
DeMaio Gardens	Milford	Elderly	30	See Alberta	a Jagoe Co	ommons				
Fairway Acres	Monroe	Elderly	30							
Freedom Village	Montville	Elderly	40							
Independence Village	Montville	Elderly	40							
Eldridge Elderly Housing	Morris	Elderly	20	13		0 0	0	0	2	15
Robert E. Hutt Cong	Naugatuck	Elderly	36	Not Require		rt	-			
Oak Terrace	Naugatuck	Elderly	50	0		0 0	0	0	0	0
Oak Terrace Ext.	Naugatuck	Elderly	40	See Oak T	errace					
Oak Terrace Ext.	Naugatuck	Elderly	24	See Oak T						
Oak Terrace Ext.	Naugatuck	Elderly	40	See Oak T						
Oak Terrace Ext.	Naugatuck	Elderly	40	See Oak T						
Beaver St. Apts. (aka St. Mary's Residence II)	New Britain	Family	20	Not Require		rt				
Washington School	New Britain	Family	50	4		2 7	0	0	0	13
Security Manor	New Britain	Elderly	50			- ,				
Londonberry Gardens	New London	Family	86	0		0 0	0	0	0	0
George Washington Carver Housing	New London	Elderly	130			<u> </u>				
Gordon/Riozzi Courts	New London	Elderly	80							
Cedar Village	Newington	Elderly	40	103		5 28	0	2	5	143
Keleher Park	Newington	Elderly	40	See Cedar		- 20				
New Meadow Village	Newington	Elderly	26	See Cedar	<u> </u>					1
Hillside Terrace	North Branford	Elderly	30	000000000000000000000000000000000000000		0 0	0	0	68	68
Hillside Terrace Ext.	North Branford	Elderly	30	See Hillside		0	0	0	00	00
Wangum Village	North Canaan	Elderly	40	17		0 0	0	0	1	18
Parkside Manor	North Haven	Elderly	40	0		0 0	0	0	-	
Temple Pines	North Haven	Elderly	30	See Parksi		0	0	0	0	0
Marvin (The)	Norwalk	Elderly	50		ed to Repo	+				

						Race/Eth	nic Type			
Development	Municipality	Housing Type	# of UNITS	Non- Minority	African American	Hispanic/ Latino	Other	Asian	Unknown	Total # of reported units
16 School St.	Norwalk	Family	34	7	18	21	0	1	1	48
Ludlow (Commons) Square Congregate	Norwalk	Elderly	44	Not Require	ed to Report					
4-6 Arch St.	Norwalk	Family	8							
Parkview South	Norwalk	Family	25	Not Require	ed to Report					
J.F. Kennedy Apts.	Norwich	Family	40	3	1	4	0	0	0	8
Eastwood Court	Norwich	Elderly	25	4	2	0	0	0	0	6
Harry Schwartz Manor	Norwich	Elderly	48	See Eastwo	ood Court					
Rosewood Manor	Norwich	Elderly	80	See Eastwo	ood Court					
Rosewood Manor Ext.	Norwich	Elderly	30	See Eastwo	ood Court					
Hillside Terrace	Norwich	Family	118	3	0	3	0	0	0	6
J.F. Kennedy Heights	Norwich	Family	64	See Hillside	e Terrace					
Melrose Park	Norwich	Family	51	See Hillside	e Terrace					
Sunset Park	Norwich	Family	53	See Hillside	e Terrace					
Hillside Apartments	Norwich	Family	26							
Rye Field Manor	Old Lyme	Elderly	39	7	0	0	0	0	0	7
Crestview Ridge	Oxford	Elderly	34	74	2	1	0	0	12	89
Sunny Acres	Plainfield	Elderly	40	10	0	0	0	0	0	10
Center View Manor	Plainville	Elderly	30	79	6	6	5	3	0	99
Sunset Village	Plainville	Elderly	40	See Center	r View Mano	r				
Woodmoor Village	Plainville	Elderly	50	See Center	r View Mano	r				
Gosinski Park	Plymouth	Elderly	30	33	1	0	0	1	0	35
Gosinski Park Ext.	Plymouth	Elderly	30	See Gosins	ski Park					
Quarry Heights	Portland	Elderly	50	56	7	11	0	1	1	76
Quarry Heights Ext.	Portland	Elderly	20	See Quarry	Heights					
Lincoln Park	Preston	Elderly	40	0		0	0	0	18	18
Walter Crabtree Apts.	Putnam	Elderly	20	8	0	0	0	0		
Wm. St. Onge Apts.	Putnam	Elderly	20	14	0	0	0	0	0	
Robert Bulger Apts	Putnam	Elderly	27	6		0	0	0	0	
Harold J. Murphy Apts.	Rocky Hill	Elderly	30	17	8	7	3	0		
Rocky Hill Seniors	Rocky Hill	Elderly	40	See Harold	J. Murphy A	ots.				
Greenfield Village	Rocky Hill	Family	10		ed to Report					
Castle Heights	Seymour	Family	31							
Hoffman Heights	Seymour	Family	5							
Smith Acres	Seymour	Family	19							
Smith Acres Ext	Seymour	Family	26							
Sharon Ridge	Sharon	Family	20	18	1	1	0	0	0	20
Helen Devaux Apartments	Shelton	Elderly	40	89		15	2	2	-	
Sinsabaugh Heights	Shelton	Elderly	40		Devaux Apa					
Sinsabaugh Heights II	Shelton	Elderly	40		Devaux Apa					
Murphy Apts.	Simsbury	Elderly	40		2010000000					
Murphy Apts. Ext.	Simsbury	Elderly	30							

						Race/Eth	nic Type			
Development	Municipality	Housing Type	# of UNITS	Non- Minority	African American	Hispanic/ Latino	Other	Asian	Unknown	Total # of reported units
Flax Hill	South Windsor	Elderly	40	26	4	. 1	2	0	0	33
Wapping Mews	South Windsor	Elderly	30	See Flax H	ill	-				
Dicaprio Forgione Terrace	Southington	Elderly	40							
Gen. Pulaski Terrace	Southington	Elderly	40							
Lincoln Lewis Terrace	Southington	Elderly	40							
Zdunczyk Terrace	Southington	Elderly	40							
Zdunczyk Terrace Ext.	Southington	Elderly	20							
Shetucket Village	Sprague	Elderly	20							
Avery Park	Stafford	Elderly	40	0	C	0	0	0	21	21
Avery Park Ext.	Stafford	Elderly	40	See Avery	Park					
Avery Park Ext.	Stafford	Elderly	30	Sae Avery	Park					
Lawnhill Terrace	Stamford	Family	86	3	16	8	1	0	3	31
Oak Park	Stamford	Family	168	24	90	46	3	0	18	181
Atlantic, The	Stamford	Elderly	28							
Parkside Gables	Stamford	Family	69							
E. K. Richmond Homes	Stonington	Elderly	50	23	C	1	0	0	0	24
E. K. Richmond Homes Ext.	Stonington	Elderly	10	See E. K. I	Richmond H	omes				
Lucas Gardens	Stratford	Elderly	30	115	107	105	25	0	0	352
Lucas Gardens II	Stratford	Elderly	23	See Lucas	Gardens					
Shiloh Gardens	Stratford	Elderly	60	See Lucas	Gardens					
Meadowview Manor	Stratford	Family	100	19	158	129	26	1	0	333
Broder Place	Suffield	Elderly	20	0	C	0	0	0	16	16
Laurel Court	Suffield	Elderly	30	See Brode	r Place					
Maple Court	Suffield	Elderly	20	See Brode	r Place					
Green Manor	Thomaston	Elderly	30	24	C	0	0	0	2	26
Green Manor	Thomaston	Elderly	32	See Green	Manor (abo	ove)				
River Mill Village (fka Three Rows)	Thompson	Family	53	24	1	0	0	0	38	63
Gladys Green Apts.	Thompson	Elderly	30							
Pineview Court	Thompson	Elderly	40							
Old Post Village	Tolland	Elderly	30							
Sojourner House	Torrington	Family	14	Not Require	ed to Repor	t				
Riverside School Cooperative	Torrington	Family	12	Not Require	ed to Repor	t				
Henry S. Stern Village	Trumbull	Elderly	36	Not Require	ed to Repor	t				
Stern Village	Trumbull	Elderly	50							
Stern Village	Trumbull	Elderly	50							
Stern Village	Trumbull	Elderly	58							
Stern Village	Trumbull	Elderly	28							
Westview Apts.	Vernon	Family	50	0	C	0	0	0	0	0
Pitkat Congregate Living Center	Vernon	Elderly	44	Not Require	ed to Repor	t				
Grove Court	Vernon	Elderly	24							
Grove Court Ext.	Vernon	Elderly	30							

						Race/Eth	nic Type			
Development	Municipality	Housing Type	# of UNITS	Non- Minority	African American	Hispanic/ Latino	Other	Asian	Unknown	Total # of reported units
Greenwood Manor	Voluntown	Elderly	20							
East Side Terrace	Wallingford	Elderly	30	160	48	36	0	5	12	261
John P. Savage	Wallingford	Elderly	35	See East S	Side Terrace					
McGuire Court	Wallingford	Elderly	50	See East S	Side Terrace					
South Side Terrace	Wallingford	Elderly	40	See East S	Side Terrace					
McKenna Court	Wallingford	Elderly	30	100	31	19	0	1	10	161
Ulbrich Heights	Wallingford	Family	88	46	5	20	0	3	216	290
Ulbrich Heights Ext.	Wallingford	Family	44	See Ulbrich	n Heights					
Dodge Farms	Washington	Family	14							
Liberty Hall Apts.	Waterbury	Family	16	0	0	0	0	0	0	0
Cherry St Cooperative	Waterbury	Family	6	Not Require	ed to Report					
Dottie Dewar Cooperative	Waterbury	Family	12	Not Require	ed to Report					
Hillside View	Waterbury	Family	18	Not Require	ed to Report					
Lawrence Crest Co-op	Waterbury	Family	13	Not Require	ed to Report					
Nilsa Marrero	Waterbury	Family	18	Not Require	ed to Report					
Sunset Ridge	Waterbury	Family	18	Not Require	ed to Report					
Unity Square	Waterbury	Family	18	Not Require	ed to Report					
Windy Lane	Waterbury	Family	18	Not Require	ed to Report					
Buckingham Terrace	Watertown	Elderly	40	40	1	0	0	0	0	41
Country Ridge	Watertown	Elderly	40	See Buckir	ngham Terra	се				
Truman Terrace	Watertown	Elderly	40	See Buckir	ngham Terra	се				
Brace Dale Cooperative	West Hartford	Family	4	Not Require	ed to Report					
Flagg Road	West Hartford	Family	10	Not Require	ed to Report					
Worthington Manor	Westbrook	Elderly	32	0	0	0	0	0	22	22
Patchogue Place Cooperative	Westbrook	Family	12	Not Require	ed to Report					
Canal Park	Westport	Elderly	50	40	29	14	1	3	5	92
Adams Apts.	Wethersfield	Elderly	29	0	1	1	0	0	0	
Comhall Community Room	Wethersfield	Elderly	1	0	0	0	0	0	0	
Harvey R. Fuller	Wethersfield	Elderly	32	8	1	2	0	0	0	11
James Devlin Court	Wethersfield	Elderly	50	10	0	5	0	0	0	15
Highvue Terrace	Wethersfield	Family	28	7	3	19	0	1	0	30
Jonathan Trumbull Terrace	Windham	Elderly	40							
Rev. Honan Terrace	Windham	Elderly	50							
Hevrin Terrace	Windham	Family	90							
Marcella Eastman Curran Terrace	Windham	Family	78							
Terry Court	Windham	Family	68							
Union St. Cooperative, Inc	Windham	Family	7	Not Require	ed to Report					
Millbrook Village	Windsor	Elderly	60							
Shad Run Terrace	Windsor	Elderly	30							
Shad Run Terrace Ext.	Windsor	Elderly	22							
Southwest Terrace Apts.	Windsor Locks	Elderly	40	64	11	6	1	3	0	85

						Race/Ethr	nic Type			
Development	Municipality	Housing Type	# of UNITS	Non- Minority	African American	Hispanic/ Latino	Other	Asian	Unknown	Total # of reported units
New Roxbury Village	Woodstock	Elderly	24	17	2	0	0	0	0	19